SFL TRANSITION OVERVIEW PACKET MIDWEST

2020

Transitioning Soldier Overview Tanya Wright



TABLE OF CONTENTS

Contents

Introduction	3
Midwestern Region	4
Illinois	5
Information on Soldiers Transitioned to Illinois (1,199)	6
Indiana	7
Information on Soldiers Transitioned to Indiana (819)	8
Iowa	9
Information on Soldiers Transitioned to Iowa (267)	10
Kansas	11
Information on Soldiers Transitioned to Kansas (855)	12
Kentucky	13
Information on Soldiers Transitioned to Kentucky (962)	14
Michigan	15
Information on Soldiers Transitioned to Michigan (799)	16
Minnesota	17
Information on Soldiers Transitioned to Minnesota (335)	18
Missouri	19
Information on Soldiers Transitioned to Missouri (898)	20
Nebraska	21
Information on Soldiers Transitioned to Nebraska (197)	22
Ohio	23
Information on Soldiers Transitioned to Ohio (1,253)	24
South Dakota	25
Information on Soldiers Transitioned to South Dakota (100)	26
Tennessee	27
Information on Soldiers Transitioned to Tennessee (2,175)	28

TABLE OF CONTENTS

Wisconsin	29
Information on Soldiers Transitioned to Wisconsin (480)	30
Contact Information	31
Company Information	31

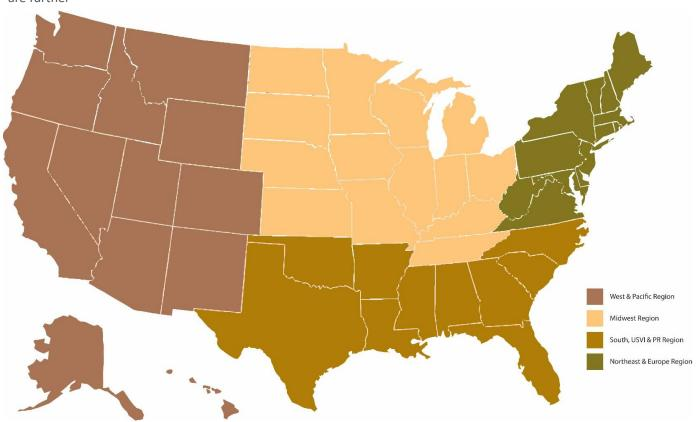
Introduction

SOLDIER FOR LIFE

Every year, roughly 62,000 Soldiers transition out of the Army*. In order to better serve this population, the Soldier for Life Analytics and Research team conducts a thorough investigation on the demographics of those that transitioned back into the civilian population, state by state. While we cannot know with exact certainty the number of Soldiers in our sampling that relocated to, or remained in, these areas, this is currently the best tool we have to speculate about the population and location for post service residency. In addition to assessing where Soldiers planned on residing after service, we simultaneously evaluated where they entered from. Each state overview is broken down by how many Soldiers entered service from that state, how many stated an intent to return/stay in that state, and how many non-state natives planned on making that state their home. The data are further

broken down by those individuals who transitioned from an installation within the state and those who transitioned from another state. Demographics are also provided on the bottom of each page for all Soldiers who planned on going to or staying in the state. All data presented in the following analysis is derived strictly from transitioned Soldiers' DD-214s, which is populated from the Army's TRANSPROC system. Data pulled spans the 2020 fiscal year (FY20).

It is important to note that this review may not include all states if there is a low sample size and less than 100 soldiers that transitioned to that state.



^{*}Transition data only includes Soldiers within the Army's Active component and does account for National Guard or Reservists.

Midwestern Region

Contact Information: LTC Joshua Ginn

joshua.s.ginn..mil@mail.mil

MSG Eric Hayman

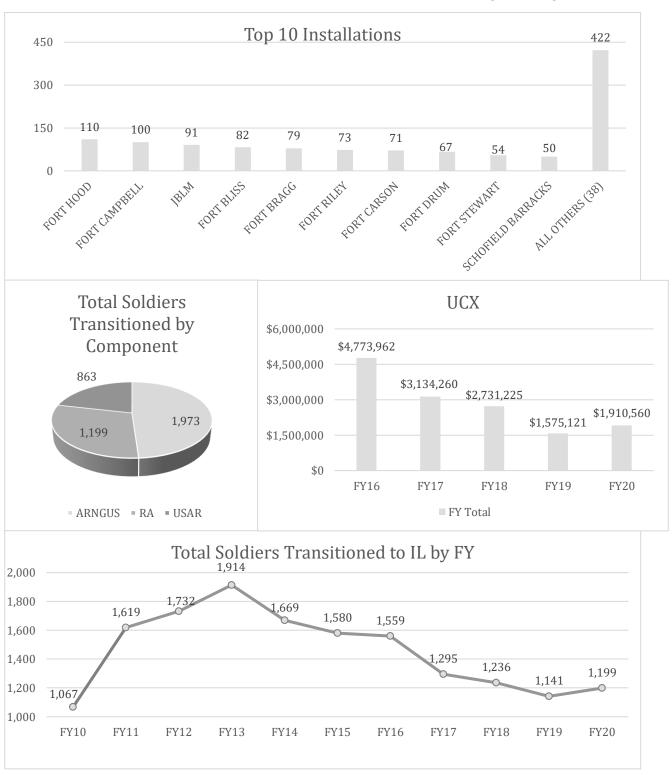
eric.s.hayman.mil@mail.mil



Illinois

Illinois Total Army Rec Total Soldiers E Total from IL st Total Soldiers T	ntered in IL			56,395 1,155 560 1,199		oss of 595 II. Gain of 639 n	linoisans on-Illinoisan	S	
Entered in IL (1	,155)	Transi N/A	tioned from a	base in IL	0	7	L nother state	0	0
		Transi	tioned from a	base NOT in IL	1,155	Going to IL Going to ar	560	595	
Did not enter i	n IL (55,240)	Transi	tioned from a	base in IL	0	Staying in I		0	0
		Transi	tioned from a	base NOT in IL	55,240	Going to another state Going to IL Going to another state		639	54,601
						Total to Illi		1,199	55,196
750 — 742 250 — 742	ATION ON SOLDI					AGE 55+ 45-54 35-44 25-34	2 26 106	449	
0 — E1-E4	E5-E6	65 E7+	71 01-03	04-06	10 W1-W5	18-24)	400	800
Retirement 16%	Separation 84%	91 92 - Qu 1		5 MOS SER		261	Female 11%		Male 89%

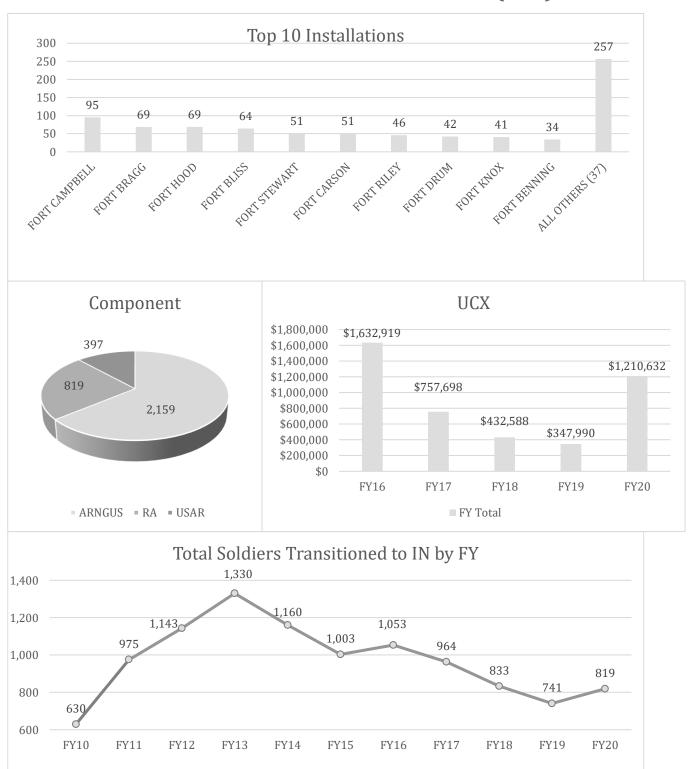
Information on Soldiers Transitioned to Illinois (1,199)



Indiana

Indiana Total Army Reco Total Soldiers Er Total from IN sta Total Soldiers Tr Entered in IN (8)	ntered in IN aying in IN ansitioned to IN	Transi N/A	tioned from a	56,395 820 500 819 base in IN		Loss of 320 Indianans Gain of 319 non-Indiana Staying in IN Going to another state	ans 0	0
		Transi	tioned from a	base NOT in I	N 820	Going to IN Going to another state	500	320
Did not enter in	IN (55,575)		tioned from a		0 N 55,575	Staying in IN Going to another state Going to IN Going to another state Total to Indiana Total to another state	0 319 819	0 55,256 55,576
550 440 330 220 507	TION ON SOLDI	ERS TRA	ANSITIONED T	TO INDIANA (819)	AGE 55+ 2 45-54 20 35-44 71 25-34	323	0.2
0	190	52	47	11	12	0 200	400	600
Retirement 17%	Separation 83%		01-03 To the second of the sec	57	78 59	Female 8%		_ Male 92%

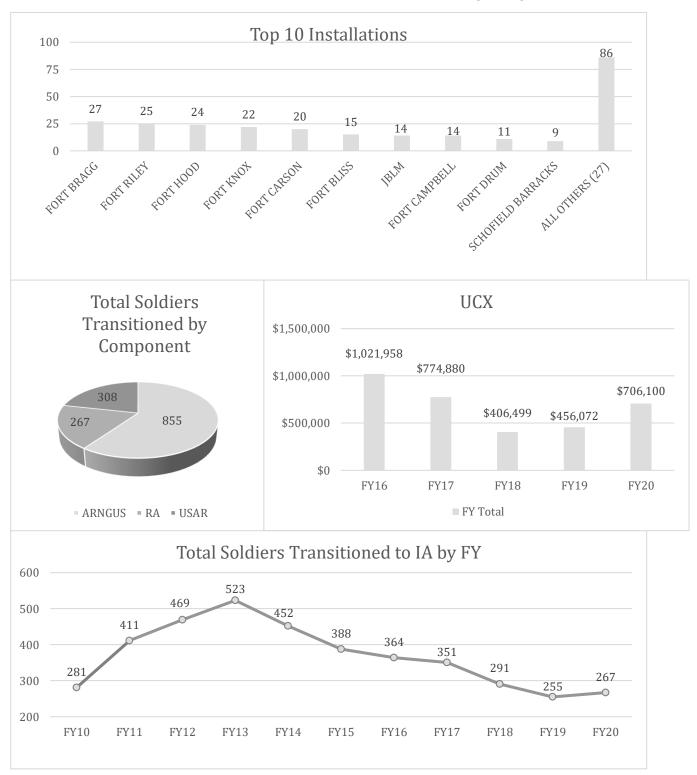
Information on Soldiers Transitioned to Indiana (819)



Iowa

Iowa Total Army Rec Total Soldiers E Total from IA s Total Soldiers T	Entered in IA taying in IA Fransitioned to IA	N/A	oned from a b	1 [,] 20 Dase in IA	37 17 57 0	Staying in Going to a	nother st	0 non-lo		
Did not enter i	in IA (56,058)	Transitio	oned from a b	pase in IA	0	Going to another state Staying in IA 0 Going to another state Going to IA 120 Going to another state Total to lowa 267				190 0 55,938 56,128
150 — 136 —	IATION ON SOLDI	ERS TRAN	SITIONED TO	O IOWA (26	7)	AGE 55+ 45-54 35-44 25-34 18-24	21	33	ç	77
E1-E4 Retirement 21%	Separation 79%	91 92 - Q	01-03 TO 11 - Infantry Field Artillery 1 - Mechanics uartermaster 15 - Aviation	r	W1-W5 EERIES 31 27 22 17	52	Femal 10%		100	150 Male 90%

Information on Soldiers Transitioned to Iowa (267)



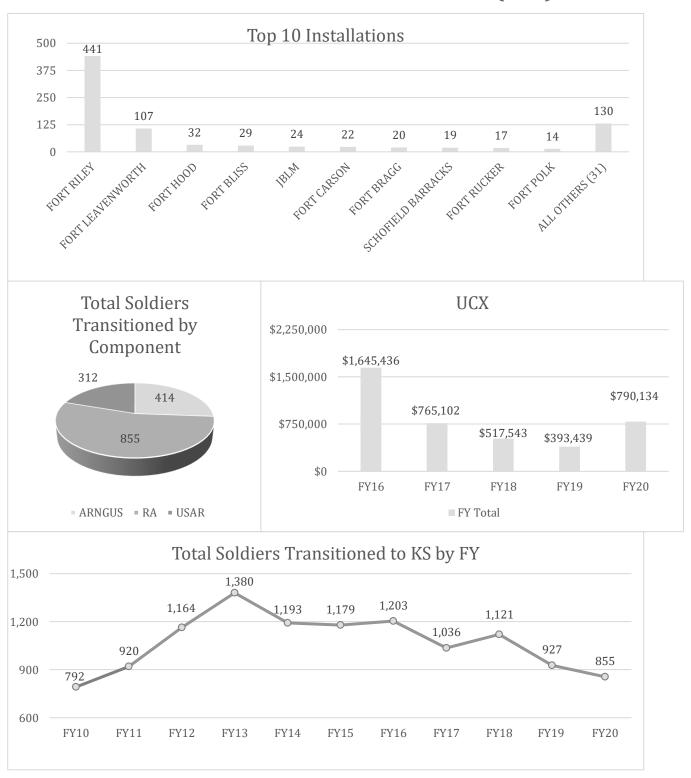
Kansas

Kansas Total Army Records Total Soldiers Entered in KS Total from KS staying in KS Total Soldiers Transitioned to KS Entered in KS (78)				Transitione Fort Riley 5 Fort Leave	5(4/1)		Loss of 63 Kansans Gain of 840 non- Kansans Staying in KS 6 Going to another state					
				Transition	Transitioned from a base NOT in KS					other state	9 e	60
Did	not enter	in KS (56,31	L 7)	Transitions Transitions		ase in KS ase NOT in		,638	Staying in K Going to an Going to KS Going to an Total to Kar Total to and	other state other state nsas	298 e 855	2,096 53,381 55,540
425 - 340 - 255 - 170 - 85 - 0 -	402	228	80	TRANSITION	70	1	21		AGE 55+ 7 45-54 35-44 25-34 18-24	149 125	304 314 250 375	500
Retirer 329		E5-E6	E7+	01-03 11 - Ini 91 - Mech 92 - Quartern 15 - Av 31 - Military	fantry nanics naster iation	07+ MOS SER	W1-W5 IES			nale 1%		Male 79%

The above table and charts contain data extracted from the annual TRANSPROC report and is filtered to show Active Component Soldiers receiving either an Honorable or an Other than Honorable General Discharge. Some of the data in the above charts contain blank fields and may not reflect the Total number of Soldiers Transitioned to the state.

68%

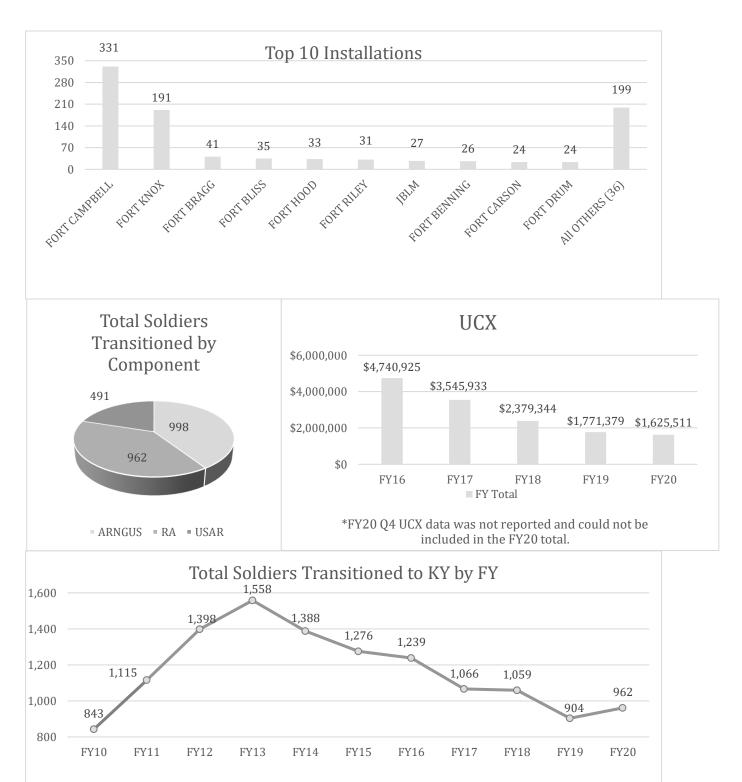
Information on Soldiers Transitioned to Kansas (855)



Kentucky

Kentucky Total Army Reco Total Soldiers En Total from KY sta Total Soldiers Tra	tered in KY Bying in KY			56,395 563 193 962	Loss of 370 Kentuckians Gain of 769 non-Kentuckians				
Entered in KY (5	63)	Fort	sitioned from a Campbell 74(28 Knox 24(15/9)		Staying in KY Going to another state	43	55		
		Tran	sitioned from a	base NOT in KY	465	Going to KY Going to another state	150	315	
Did not enter in	KY (55,832)		sitioned from a	base in KY base NOT in KY	4,353 51,479	Staying in KY Going to another state Going to KY Going to another state Total to Kentucky Total to another state	3,874 51,189 55,433		
500 400 — — — — — — — — — — — — — — — — — —	TION ON SOLD	ERS TF	RANSITIONED	TO KENTUCKY (13	AGE 55+ 6 45-54 73 35-44 18-24	3	44	
E1-E4 Retirement 31%	Separation 69%	E7+	01-03 TOF 11-Infantry 12-Engineer uartermaster 91-Mechanic 15-Aviation	5 MOS SERI	W1-W5 ES 88 44	0 25 Female 15%	50	500 Male 85%	

Information on Soldiers Transitioned to Kentucky (962)

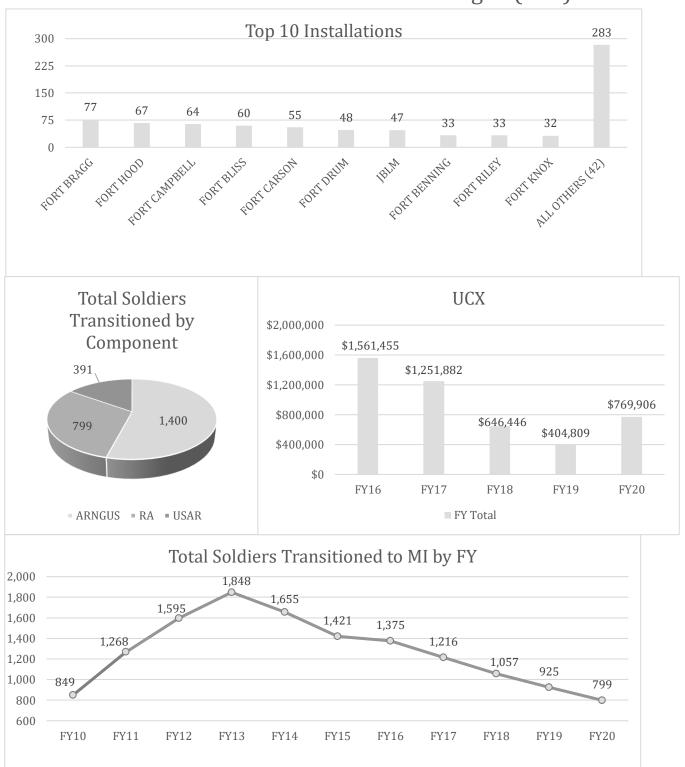


81%

Michigan

Michigan Total Army Red Total Soldiers I Total from MI Total Soldiers	Entered in MI				Loss of 460 Michiganians Gain of 194 non-Michiganians					
Entered in MI	(1,065)	Trans N/A	itioned from a b	ase in MI	0	Staying in MI Going to anoth	er state	0	0	
		Trans	itioned from a b	ase NOT in MI	1,065	Going to MI Going to anoth	er state	605	460	
Did not enter	in MI (55,330)		itioned from a b		0	Staying in MI Going to anoth	er state	0		
		Trans	itioned from a b	ase NOT in MI	55,330	Going to MI Going to another state Total to Michigan		194 799	55,136	
					Total to anoth			55,596		
INFORM 425 ————————————————————————————————————	IATION ON SOLDI	ERS TRA	ANSITIONED TO) MICHIGAN	(799)	AGE 55+ 6 45-54 3:	1			
255						35-44	73			
170 — 419						25-34		34	9	
85 —	232	47	55	31	15	18-24		340)	
0 — E1-E4	E5-E6	E7+	01-03	04-06	W1-W5	0	175	350	525	
Retirement 19%			TC	P 5 MOS SE	ERIES		emale 13%			
	Separation	11 - Infantry 91 - Mechanics 13 - Field Artillery 12 - Engineer 68 - Medical 51			82	164			Male 87%	
	oan'								0.70	

Information on Soldiers Transitioned to Michigan (799)

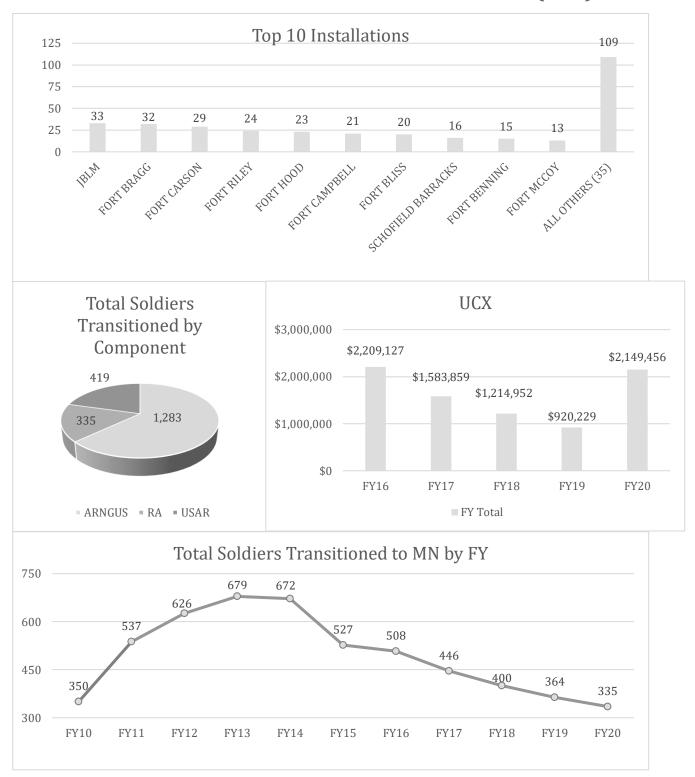


Minnesota

86%

Minnesota Total Army Records Total Soldiers Entered in MN Total from MN staying in MN Total Soldiers Transitioned to Entered in MN (392)	N 39 N 21	Transitioned from a base in MN 0					
	Transitioned from a base NOT in MN	N 392	Going to MN Going to another state	210 182			
Did not enter in MN (56,003	3) Transitioned from a base in MN	0	Staying in MN	0			
	Transitioned from a base NOT in MN	N 56,003	Going to another state Going to MN	0 125			
			Going to another state Total to Minnesota Total to another state	55,878 335 56,060			
				20,000			
INFORMATION ON SC	OLDIERS TRANSITIONED TO MINNESOT	A (335)	AGE 55+ 0				
200			45-54				
150 —			35-44 26				
100 — 174			25-34	157			
50 — 96 —	13 40 10	2	18-24	145			
0 E1-E4 E5-E6	E7+ 01-03 04-06	W1-W5	0 50	100 150 200			
Retirement 14%	TOP 5 MOS 11 - Infantry 91 - Mechanics 13 - Field Artillery 15 - Aviation	28 27 24	Female 10%				
Separatio	92 - Quartermaster	22		Male 90%			

Information on Soldiers Transitioned to Minnesota (335)



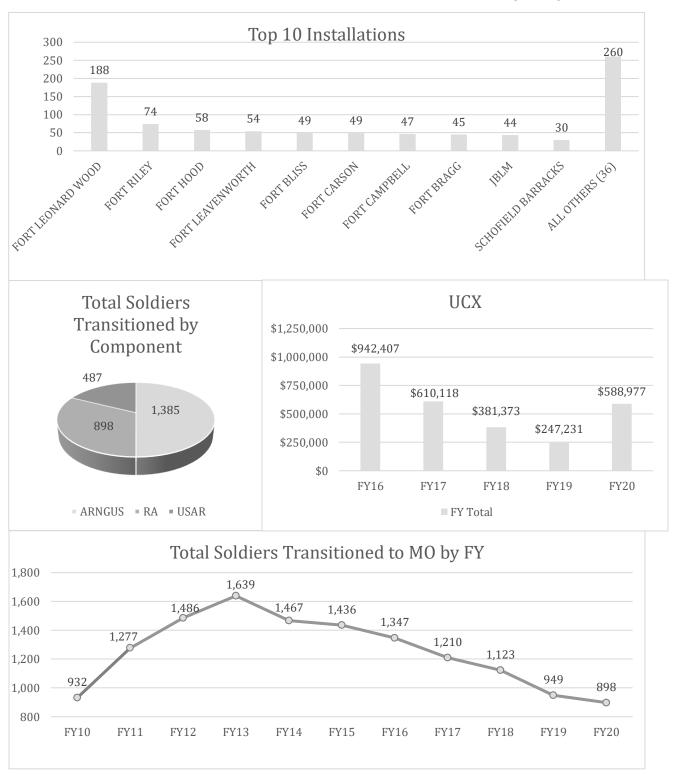
Missouri

Missouri Total Army Rec Total Soldiers E Total from MO Total Soldiers T	ntered in Mo staying in M	0				56,395 1,846 512 898		Loss of 1,334 N Gain of 386 no		
Entered in MO	(1,846)		ansitioned f rt Leonard '			49	Staying ir Going to	n MO another state	32	17
		Tra	ansitioned f	rom a base	NOT in MO	1,797	Going to MO 480 Going to another state			1,317
Did not enter i	n MO (54,54	9) Tra	ansitioned f	rom a base	in MO	499	Staying in	n MO another state	156	343
		Tra	ansitioned f	rom a base	NOT in MO	54,050	Going to		230	53,820
							Total to I		898	55,497
INFORM.	ation on s	OLDIERS	S TRANSITI	ONED TO I	MISSOURI (898)	AGE 55+	4		
400 —							45-54 35-44	81		
300 — — — — — — — — — — — — — — — — — —							25-34	155	303	
100 —	211	110	58	51	1	11	18-24		3	55
0 — E1-E4	E5-E6	E7+	01-03	04-06	07+	W1-W5	(0 25	50	500
Retirement 30%			12 31 - Mili 6	1 - Infantry - Engineer tary Police 8 - Medical	P 5 MOS S	80 71	151 0	Female 12%		
	Se	paration	91 -	Mechanics		63			1	Male 88%

The above table and charts contain data extracted from the annual TRANSPROC report and is filtered to show Active Component Soldiers receiving either an Honorable or an Other than Honorable General Discharge. Some of the data in the above charts contain blank fields and may not reflect the Total number of Soldiers Transitioned to the state.

70%

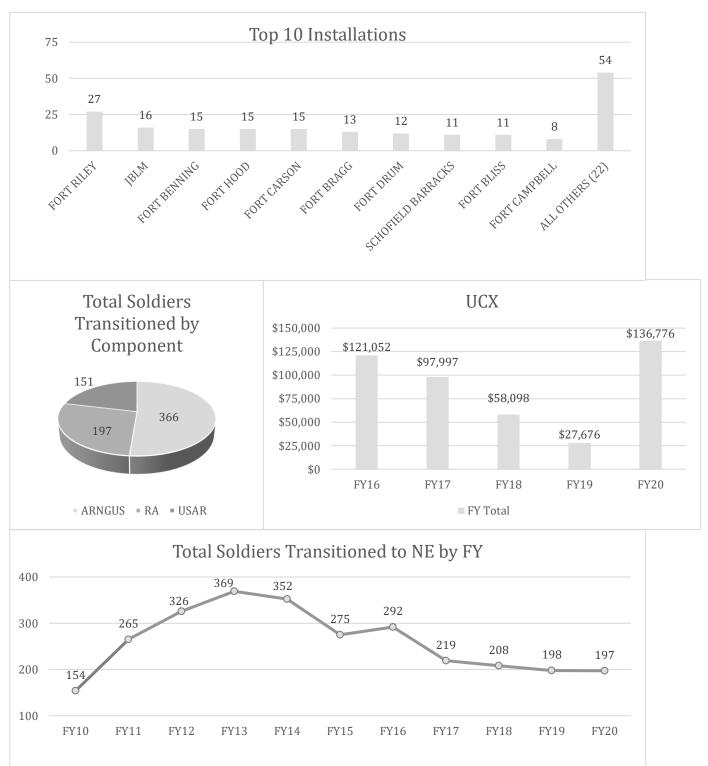
Information on Soldiers Transitioned to Missouri (898)



Nebraska

Nebraska Total Army Records Total Soldiers Entered in NE Total from NE staying in NE Total Soldiers Transitioned t	o NE	56,395 256 70 197	Loss of 186 N	ebraskans on-Nebraskans		
Entered in NE (256)	Transitioned from a base in NE N/A	0	Staying in NE Going to another state	0 0		
	Transitioned from a base NOT in NE	256	Going to NE Going to another state	127 129		
Did not enter in NE (56,139	Transitioned from a base in NE Transitioned from a base NOT in NE	0 56,139	Going to another state			
125 100 75 50 25 0 E1-E4 E5-E6	OLDIERS TRANSITIONED TO NEBRASKA (9 8 7 E7+ 01-03 04-06	(197) 5 W1-W5	AGE 55+ 0 45-54 6 35-44 21 25-34 18-24 0 50	105 100 150		
Retirement 18% Separa 826	9 - Interpretor	18 18	Female 14%	Male 86%		

Information on Soldiers Transitioned to Nebraska (197)

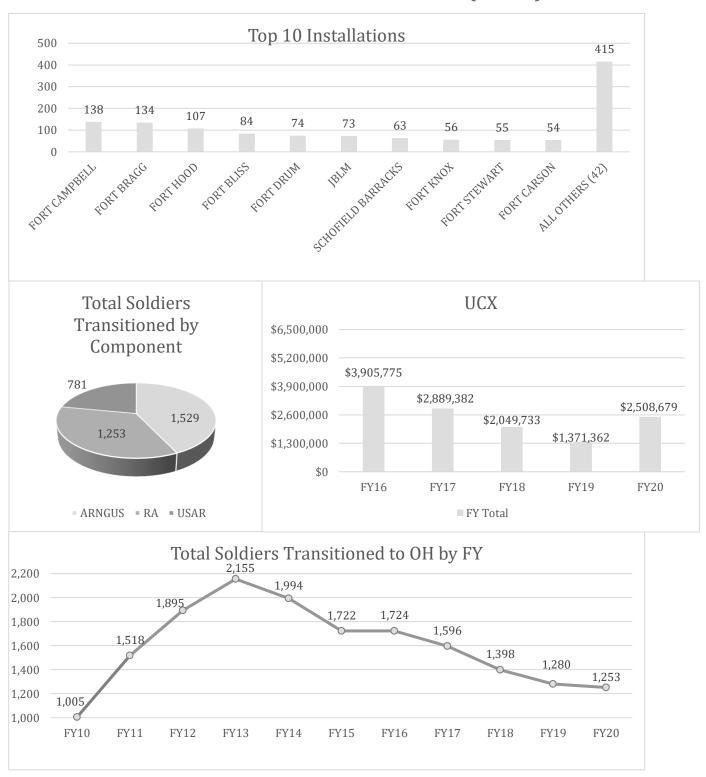


86%

Ohio

Tot Tot	al Army Reco al Soldiers Er al from OH s	ntered in OH	DН		-	07 88		of 819 Ohi of 265 no		ans	
Ent	ered in OH (1,807)	Transiti N/A	Transitioned from a base in OH 0 N/A				OH another st	tate	0	0
			Transiti	oned from a l	Going to		tate	988	819		
Did	not enter in	OH (54,588)	Transiti	oned from a b	oase in OH		0 Staying in			0	0
			Transiti	oned from a l	oase NOT in C	H 54,58	_	ОН		265	0
					_	Going to another state Total to Ohio 1			54,323		
					Total to a	nother st	ate		55,142		
	INFORMA	TION ON SOLE	DIERS TRA	NSITIONED	TO OHIO (1,2	253)	AGE				
800 -							55+	4			
600							45-54	30			
400	750						35-44	97			
200	750	244					25-34			50	8
0 -		314	57	88	32	12	18-24				614
	E1-E4	E5-E6	E7+	01-03	04-06	W1-W5		0 2	250	500	750
Re	etirement 14%			Т	OP 5 MOS	SERIES		Femal			
				11 - Infantr 91 - Mechanic		97	255				
			13 - Field Artillery 96								
			92 -	Quartemaste 12 - Enginee		92 88					Male
		Separation		_	,						89%

Information on Soldiers Transitioned to Ohio (1,253)



South Dakota

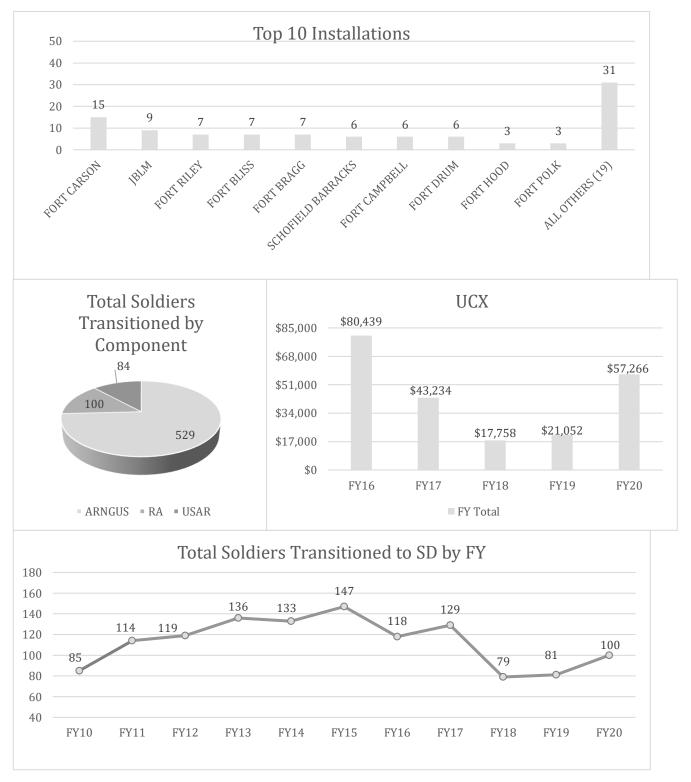
Separation

To To	tal from SD		SD			395 187 72 100		Loss of 115 South Dakotans Gain of 28 non-So		ıns
Entered in SD (187)			Transi [·] N/A	Transitioned from a base in SD 0 N/A				Staying in SD Going to another state	0	
Did not enter in SD (56,208)			Transi	Transitioned from a base NOT in SD 187				Going to SD Going to another stat	72 te	115
			Transi	Transitioned from a base in SD 0			0	Staying in SD Going to another stat	0	0
			Transi	Transitioned from a base NOT in SD 56,208			,208	Going to SD	28	-
								Going to another state Total to South Dakot Total to another state	a 100	56,180 56,295
50 -	INFORM	IATION ON SOL	DIERS TR	ANSITIONED	TO SOUTH [OAKOTA	(100)	AGE 55+ 0 45-54 6 35-44 17		
30 - 20 - 10 -	50	22						25-34	34	
0 -			14	9	3	2		18-24	43	TT 400
	E1-E4 irement 23%	E5-E6	88	01-03 11 - Infan 3 - Field Atille 91 - Mechar - Transportat 1 - Military Po	ery nics 7	1 1		0 25 Fem: 109	ale	75 100 Male

The above table and charts contain data extracted from the annual TRANSPROC report and is filtered to show Active Component Soldiers receiving either an Honorable or an Other than Honorable General Discharge. Some of the data in the above charts contain blank fields and may not reflect the Total number of Soldiers Transitioned to the state.

90%

Information on Soldiers Transitioned to South Dakota (100)



Tennessee

_	_	_	_	_	_	_	_	_	_	_

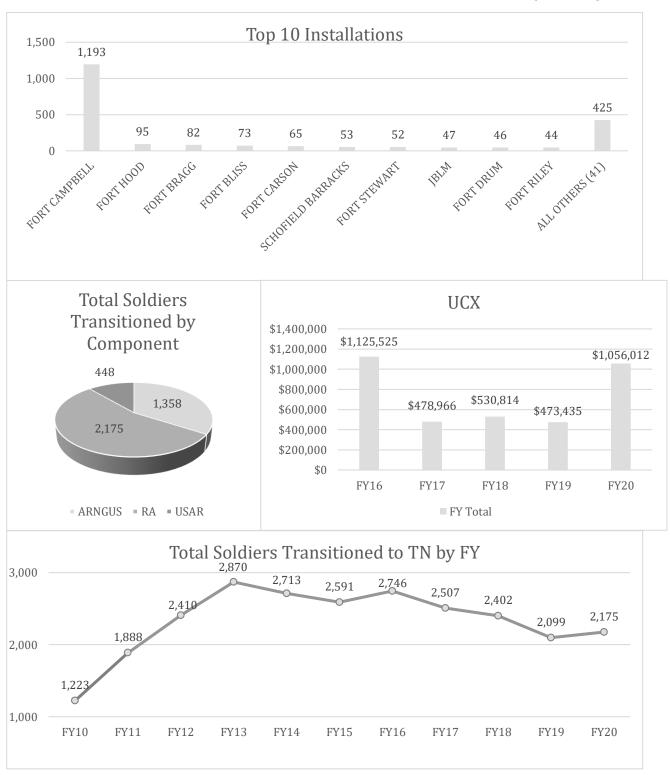
Tennessee Total Army Records Total Soldiers Entered in TN Total from TN staying in TN Total Soldiers Transitioned to TN Entered in TN (1,703)	56,395 1,703 719 2,175 Transitioned from a base in TN N/A	0	Loss of 984 Tennesseans Gain of 1,456 non-Tennesse Staying in TN Going to another state	eans 0 0
		1,703	Going to TN Going to another state	719 984
Did not enter in TN (54,692)	Transitioned from a base in TN Transitioned from a base NOT in TN 54	0 4,692	Staying in TN Going to another state Going to TN Going to another state Total to Tennessee Total to another state	0 1,456 53,236 2,175 54,220
1,100 825 550 275 0 E1-E4 E5-E6	270 125 74 78 E7+ 01-03 04-06 W1-W5		AGE 55+ 14 45-54 132 35-44 403 25-34 18-24 0 500	890 736 1,000
Retirement 31% Sep.		24 24 168 156		

The above table and charts contain data extracted from the annual TRANSPROC report and is filtered to show Active Component Soldiers receiving either an Honorable or an Other than Honorable General Discharge. Some of the data in the above charts contain blank fields and may not reflect the Total number of Soldiers Transitioned to the state.

Male 84%

69%

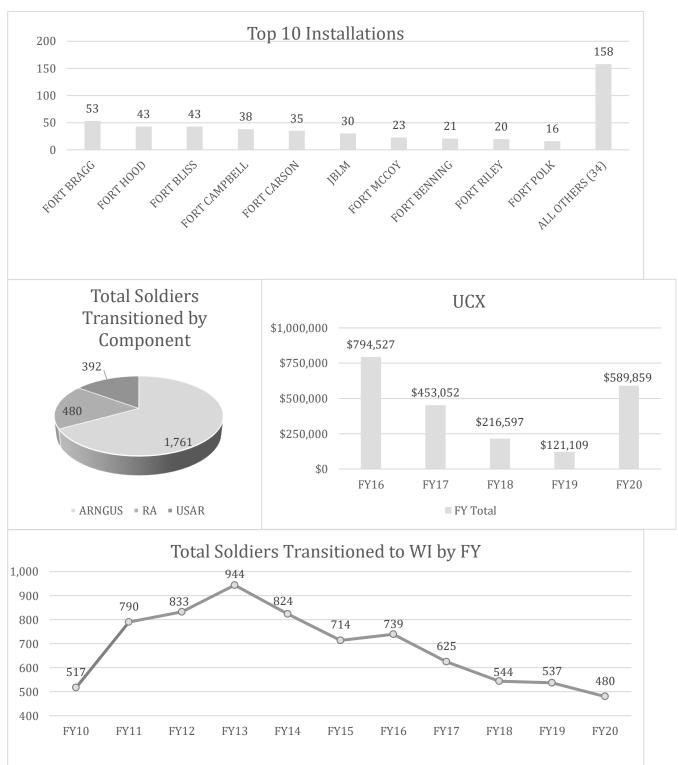
Information on Soldiers Transitioned to Tennessee (2,175)



Wisconsin

Wisconsin		
Total Army Records	56,395	
Total Soldiers Entered in WI	667	
Total from WI staying in WI	322	Loss of 345 Wisconsins
Total Soldiers Transitioned to WI	480	Gain of 158 non-Wisconsins
Entered in WI (667)	Transitioned from a base in WI 6 Fort McCoy 6(3/3)	Staying in WI 3 Going to another state 3
	Transitioned from a base NOT in WI 661	Going to WI 319 Going to another state 342
Did not enter in WI (55,728)	Transitioned from a base in WI 83	Staying in WI 20 Going to another state 63
	Transitioned from a base NOT in WI 55,645	Going to another state 55,507
		Total to Wisconsin 480 Total to another state 55,915
INFORMATION ON SOLDIERS	5 TRANSITIONED TO WISCONSIN (480)	AGE 55+ 4
300		45-54 15
200		35-44 57
271		25-34
118 26	41 18 6	18-24
E1-E4 E5-E6 E7+	01-03 04-06 W1-W5	0 125 250 375 500
Retirement 18% Separation 82%	TOP 5 MOS SERIES 11 - Infantry 13 - Field Artillery 91 - Mechanics 12 - Engineer 15 - Aviation 25	Female 12% Male 88%

Information on Soldiers Transitioned to Wisconsin (480)



CONTACTS

Contact Information



Tel (703) 545-8242 Tanya.t.wright.ctr@mail.mil

Tel (703) 545-8269 joseph.v.prestigiacomo.ctr@mail.mil

Company Information

U.S. Army Soldier for Life 251 18th Street South, Arlington, VA 22202 Tel (703) 545-2637 Fax (703) 601-1240 soldierforlife.army.mil

