SFL TRANSITION OVERVIEW PACKET

2020

Transitioning Soldier Overview
Tanya Wright
Final Draft
10 March 2021



Contents

Introduction	5
Western Region	6
Alaska	7
Information on Soldiers Transitioned to Alaska (408)	8
Arizona	9
Information on Soldiers Transitioned to Arizona (1,274)	10
California	11
Information on Soldiers Transitioned to California (3,914)	12
Colorado	13
Information on Soldiers Transitioned to Colorado (2,084)	14
Hawaii	15
Information on Soldiers Transitioned to Hawaii (579)	16
Idaho	17
Information on Soldiers Transitioned to Idaho (225)	18
Montana	19
Information on Soldiers Transitioned to Montana (133)	20
New Mexico	21
Information on Soldiers Transitioned to New Mexico (317)	22
Nevada	23
Information on Soldiers Transitioned to Nevada (405)	24
Oregon	25
Information on Soldiers Transitioned to Oregon (464)	26
Utah	27
Information on Soldiers Transitioned to Utah (261)	28
Washington	29
Information on Soldiers Transitioned to Washington (2,245)	30

Midwestern Region	31
Illinois	33
Information on Soldiers Transitioned to Illinois (1,199)	34
Indiana	35
Information on Soldiers Transitioned to Indiana (819)	36
Iowa	37
Information on Soldiers Transitioned to Iowa (267)	38
Kansas	39
Information on Soldiers Transitioned to Kansas (855)	40
Kentucky	41
Information on Soldiers Transitioned to Kentucky (962)	42
Michigan	
Information on Soldiers Transitioned to Michigan (799)	45
Minnesota	46
Information on Soldiers Transitioned to Minnesota (335)	47
Missouri	48
Information on Soldiers Transitioned to Missouri (898)	49
Nebraska	50
Information on Soldiers Transitioned to Nebraska (197)	51
Ohio	52
Information on Soldiers Transitioned to Ohio (1,253)	53
South Dakota	54
Information on Soldiers Transitioned to South Dakota (100)	55
Tennessee	56
Information on Soldiers Transitioned to Tennessee (2,175)	57
Wisconsin	58
Information on Soldiers Transitioned to Wisconsin (480)	
Northeast Region	60

Connecticut	62
Information on Soldiers Transitioned to Connecticut (317)	63
Maine	64
Information on Soldiers Transitioned to Maine (174)	65
Maryland	66
Information on Soldiers Transitioned to Maryland (1,195)	67
Massachusetts	68
Information on Soldiers Transitioned to Massachusetts (521)	69
New Hampshire	70
Information on Soldiers Transitioned to New Hampshire (172)	71
New Jersey	72
Information on Soldiers Transitioned to New Jersey (598)	73
New York	74
Information on Soldiers Transitioned to New York (1,833)	75
Pennsylvania	76
Information on Soldiers Transitioned to Pennsylvania (1,131)	77
Virginia	78
Information on Soldiers Transitioned to Virginia (2,473)	79
West Virginia	80
Information on Soldiers Transitioned to West Virginia (189)	81
Southern Region	82
Alabama	84
Information on Soldiers Transitioned to Alabama (1,565)	85
Arkansas	86
Information on Soldiers Transitioned to Arkansas (328)	87
Florida	88
Information on Soldiers Transitioned to Florida (3,535)	89
Georgia	90

Information on Soldiers Transitioned to Georgia (3,647)	91
Louisiana	92
Information on Soldiers Transitioned to Louisiana (641)	93
Mississippi	94
Information on Soldiers Transitioned to Mississippi (357)	95
North Carolina	96
Information on Soldiers Transitioned to North Carolina (3,642)	97
Oklahoma	98
Information on Soldiers Transitioned to Oklahoma (809)	99
South Carolina	100
Information on Soldiers Transitioned to South Carolina (1,168)	101
Texas	102
Information on Soldiers Transitioned to Texas (8,690)	103
Contact Information	104
Company Information	104

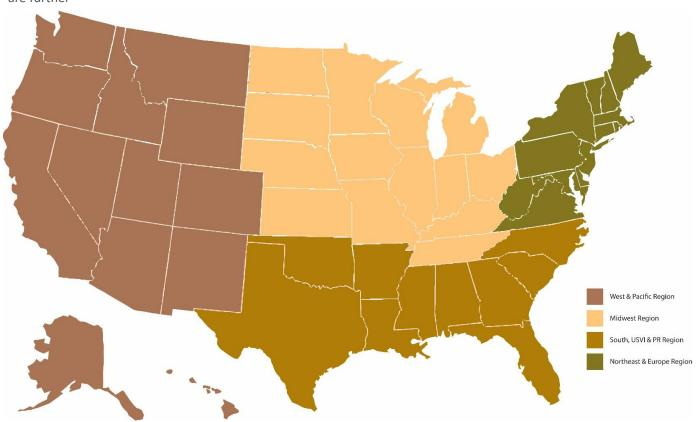
Introduction

SOLDIER FOR LIFE

Every year, roughly 62,000 Soldiers transition out of the Army*. In order to better serve this population, the Soldier for Life Analytics and Research team conducts a thorough investigation on the demographics of those that transitioned back into the civilian population, state by state. While we cannot know with exact certainty the number of Soldiers in our sampling that relocated to, or remained in, these areas, this is currently the best tool we have to speculate about the population and location for post service residency. In addition to assessing where Soldiers planned on residing after service, we simultaneously evaluated where they entered from. Each state overview is broken down by how many Soldiers entered service from that state, how many stated an intent to return/stay in that state, and how many non-state natives planned on making that state their home. The data are further

broken down by those individuals who transitioned from an installation within the state and those who transitioned from another state. Demographics are also provided on the bottom of each page for all Soldiers who planned on going to or staying in the state. All data presented in the following analysis is derived strictly from transitioned Soldiers' DD-214s, which is populated from the Army's TRANSPROC system. Data pulled spans the 2020 fiscal year (FY20).

It is important to note that this review may not include all states if there is a low sample size and less than 100 soldiers that transitioned to that state.



^{*}Transition data only includes Soldiers within the Army's Active component and does account for National Guard or Reservists.

Western Region

Contact Information:

LTC Cassandra Owens

cassandra.m.owens.mil@mail.mil

MSG Michelle Schrader

michelle.d.schrader.mil@mail.mil

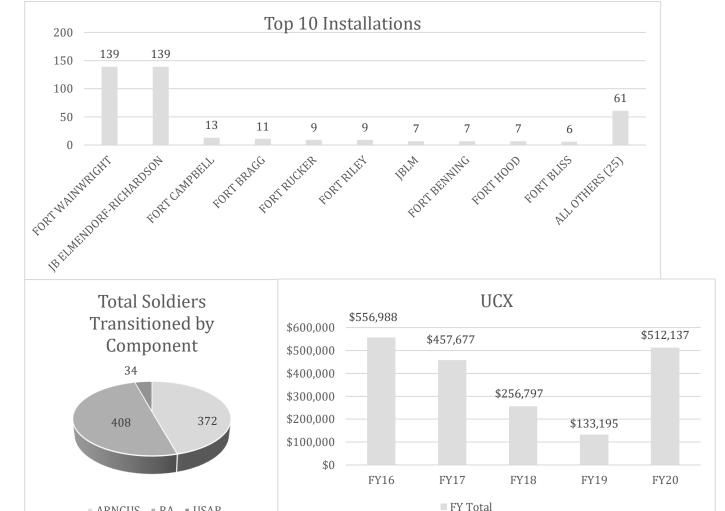


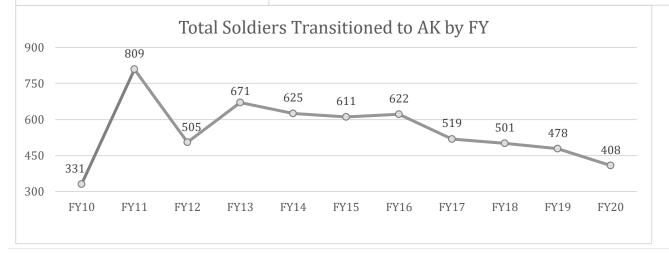
Alaska

Alaska Total Army Records Total Soldiers Entered in AK Total from AK staying in AK Total Soldiers Transitioned to A Entered in AK (147)	56,395 147 49 AK 408 Transitioned from a base in AK Fort Wainwright 4(2/2) JB ELMENDORF-RICHARDSON 7(6/1)	Loss of 98 Alaskans Gain of 359 non-Alaskans Staying in AK 8 Going to another state				
	Transitioned from a base NOT in AK	136	Going to AK Going to another state	41 95		
Did not enter in AK (56,248)	Transitioned from a base in AK Transitioned from a base NOT in AK	1,416 54,832	Staying in AK Going to another state Going to AK Going to another state Total to Alaska Total to another state	270 1,146 89 54,743 408 55,987		
150 — 161 — 135 — E1-E4 E5-E6	LDIERS TRANSITIONED TO ALASKA (40 52 30 21 E7+ 01-03 04-06	9 W1-W5	AGE 55+ 2 45-54 28 35-44 25-34 18-24 0 10	181		
Retirement 32%	TOP 5 MOS S 11 - Infantry 92 - Quartermaster 13 - Field Artillery 91 - Mechanics 15 - Aviation	37 37 37 33 33	Female 16%	Male 84%		

- ARNGUS - RA - USAR

Information on Soldiers Transitioned to Alaska (408)





Arizona

Arizona Total Army Records 56,395 Total Soldiers Entered in AZ 1,291 Total from AZ staying in AZ 798 Loss of 493 Arizonans Total Soldiers Transitioned to AZ 1,274 Gain of 476 non-Arizonans Entered in AZ (1,291) Transitioned from a base in AZ 24 Staying in AZ 23 1 Fort Huachuca 24(23/1) Going to another state Transitioned from a base NOT in AZ 1,267 Going to AZ 775 492 Going to another state Did not enter in AZ (55,104) Transitioned from a base in AZ 320 Staying in AZ 128 192 Going to another state Transitioned from a base NOT in AZ 54,784 Going to AZ 348 54,436 Going to another state **Total to Arizona** 1,274 Total to another state 55,121 AGE 55+ INFORMATION ON SOLDIERS TRANSITIONED TO ARIZONA (1,274) 8 750 45-54 62 35-44 161 500 679 25-34 491 250 378 112 18-24 552 39 33 33 0 0 200 400 0 600 E1-E4 E5-E6 E7+ 01-03 04-06 07 +W1-W5 Female 12% **TOP 5 MOS SERIES** Retirement 23% 11 - Infantry 228 68- Medical 119 91- Mechanics 97 25 - Signal 96 35 - Intelligence

The above table and charts contain data extracted from the annual TRANSPROC report and is filtered to show Active Component Soldiers receiving either an Honorable or an Other than Honorable General Discharge. Some of the data in the above charts contain blank fields and may not reflect the Total number of Soldiers Transitioned to the state.

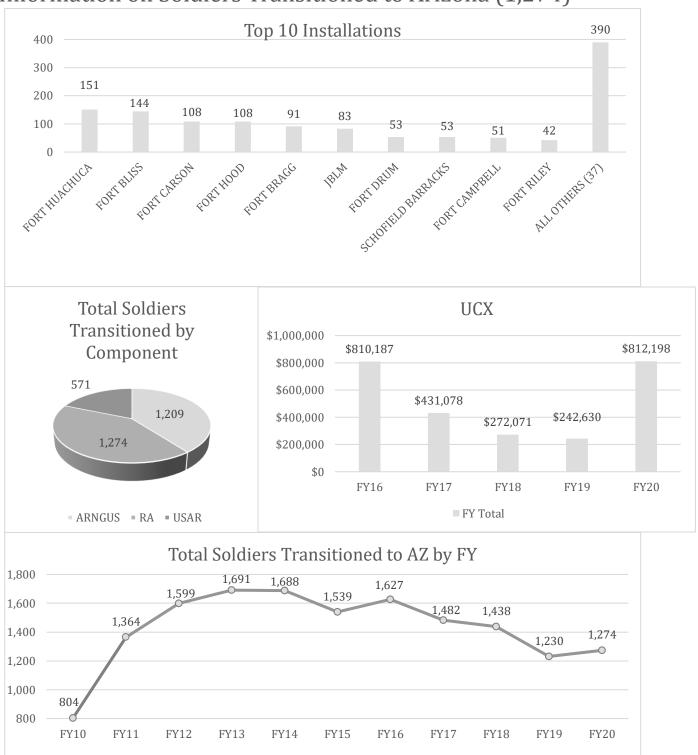
Separation

77%

Male

88%

Information on Soldiers Transitioned to Arizona (1,274)



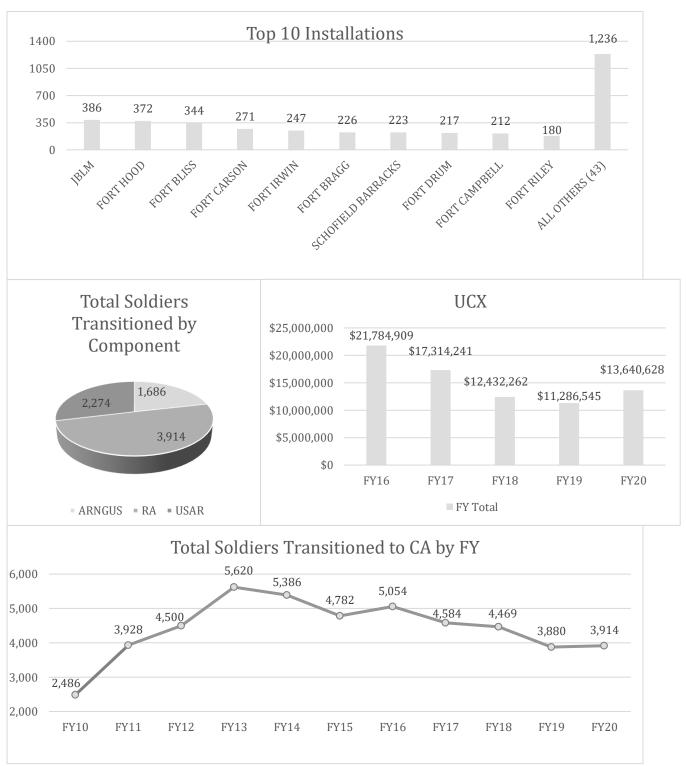
California

California

Total Army Records Total Soldiers Entered in CA Total from CA staying in CA Total Soldiers Transitioned to	CA		56,395 5,777 3,359 3,914		Loss of 2,418 Ca Gain of 555 nor		ıns	
Entered in CA (5,777)	Fort Irwin 188	rom a base in ((164/24) onterey 16(12/		204	Staying in CA Going to anothe	er state	176	28
	Transitioned f	rom a base NO	T in CA	5,573	Going to CA Going to anothe	er state	3,183	2,390
Did not enter in CA (50,618)	Transitioned f	rom a base in (CA	594	Staying in CA Going to anothe	er state	111	483
	Transitioned f	rom a base NO	T in CA	50,024	Going to CA Going to anothe		444	49,580
					Total to Califor	nia	3,914	52,481
INFORMATION ON SOLD	DIERS TRANSIT	IONED TO CAI	IFORNIA	(3,914)	AGE			
2,750 — — — — — — — — — — — — — — — — — — —					55+	7		
1,650					45-54	59		
1,100 — 2,583					35-44	245		
550 — 980	132 1	65 31	1	22	25-34		1,590	
E1-E4 E5-E6	E7+ 01	-03 04-06	07+	W1-V	V5 18-24		2	2,013
Retirement 13% Sepa	91 - 92 - Qua 6 13 - Fio	TOP 1 - Infantry - Mechanics - Mechanics - Medical - Eld Artillery	5 MOS SE	411 394 311 67	770		00 2,000 male 3%	3,000 Male 87%

The above table and charts contain data extracted from the annual TRANSPROC report and is filtered to show Active Component Soldiers receiving either an Honorable or an Other than Honorable General Discharge. Some of the data in the above charts contain blank fields and may not reflect the Total number of Soldiers Transitioned to the state.

Information on Soldiers Transitioned to California (3,914)



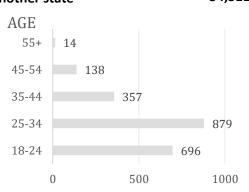
Colorado


			_	
\sim	_		ᆈ	_
Col	()	rа	a	()

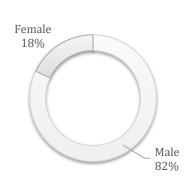
Total Army Records	56,395	
Total Soldiers Entered in CO	957	
Total from CO staying in CO	517	Loss of 440 Coloradans
Total Soldiers Transitioned to CO	2,084	Gain of 1,567 non-Coloradans

Entered in CO (957)	Transitioned from a base in CO	168	Staying in CO	138	
	Fort Carson 168(138/30)		Going to another state		30
	Transitioned from a base NOT in CO	789	Going to CO	379	
			Going to another state		410
Did not enter in CO (55,438)	Transitioned from a base in CO	3,478	Staying in CO	1,133	
			Going to another state		2,345
	Transitioned from a base NOT in CO	51,960	Going to CO	434	
			Going to another state		51,526
			Total to Colorado	2,084	
			Total to another state		54,311
			ACE		

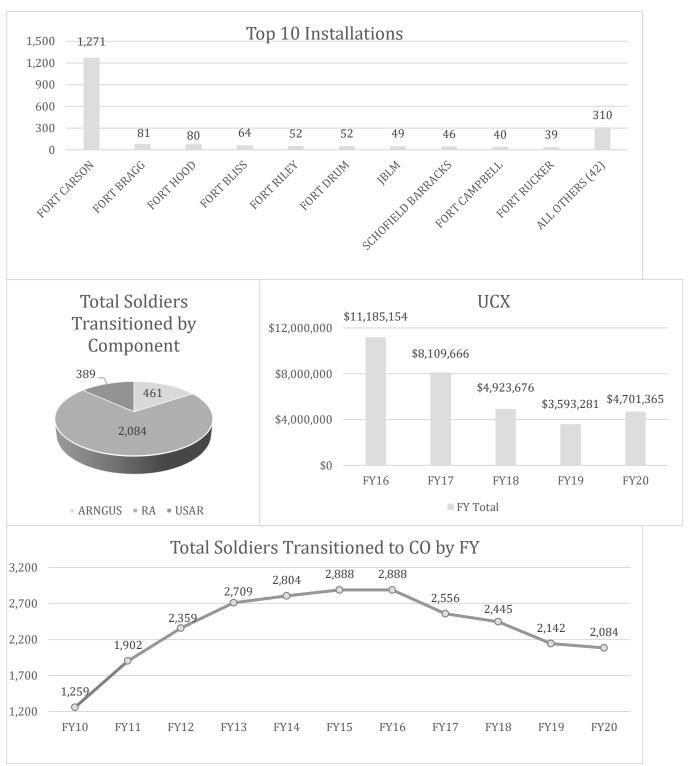








Information on Soldiers Transitioned to Colorado (2,084)



Hawaii

_	_	 -	-	 _

Hawaii Total Army Records Total Soldiers Enter Total from HI stayin Total Soldiers Trans	ed in HI ng in HI	HI		56,395 428 126 579			02 Hawaiians 53 non-Hawa	iians		
Entered in HI (428)			from a base in racks 44(33/1		44	Staying in Going to	ı HI another state		33	11
		Transitioned	from a base N	NOT in HI	384	_	Going to HI Going to another state		93	291
Did not enter in HI	(55,967)	Transitioned	from a base i	n HI	2,177	Staying in			353	1,824
		Transitioned	d from a base NOT in HI 53,790 Going to HI Going to another state		Going to another state			100		
						Total to F	nother state		579	55,816
1NFORMA 300 200 — 229	TION ON	SOLDIERS TRA	ANSITIONED	TO HAWA			AGE 55+ 12 45-54 35-44 25-34	70		236
0					19		18-24		157	
Retirement 37%	E5-E6	E7+	01-03 92 - Quarter 11 - Ir		W1-V		0 ■ 70 67	Female 27%	200	300

The above table and charts contain data extracted from the annual TRANSPROC report and is filtered to show Active Component Soldiers receiving either an Honorable or an Other than Honorable General Discharge. Some of the data in the above charts contain blank fields and may not reflect the Total number of Soldiers Transitioned to the state.

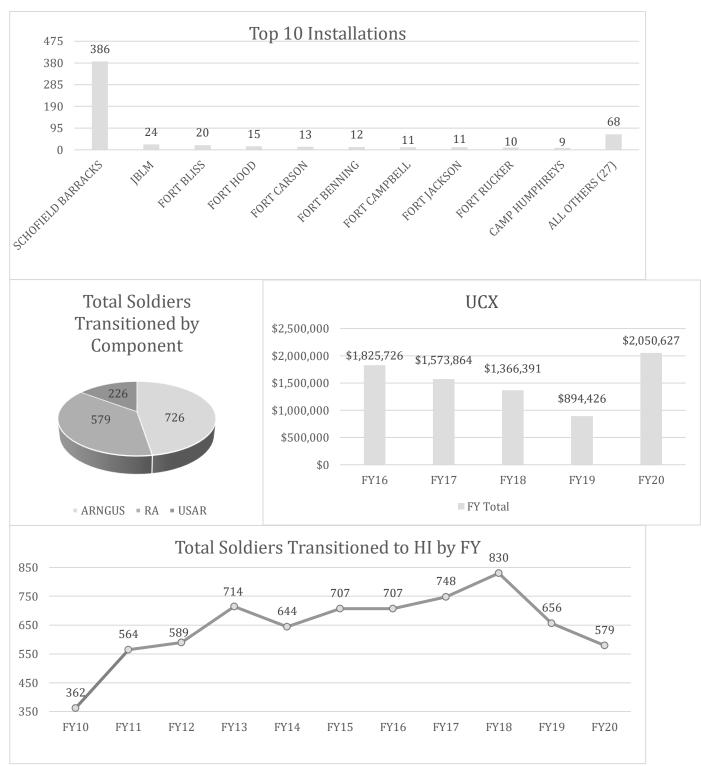
Male 73%

68 - Medical

25 - Signal Corps 35 - Intelligence

Separation 63%

Information on Soldiers Transitioned to Hawaii (579)

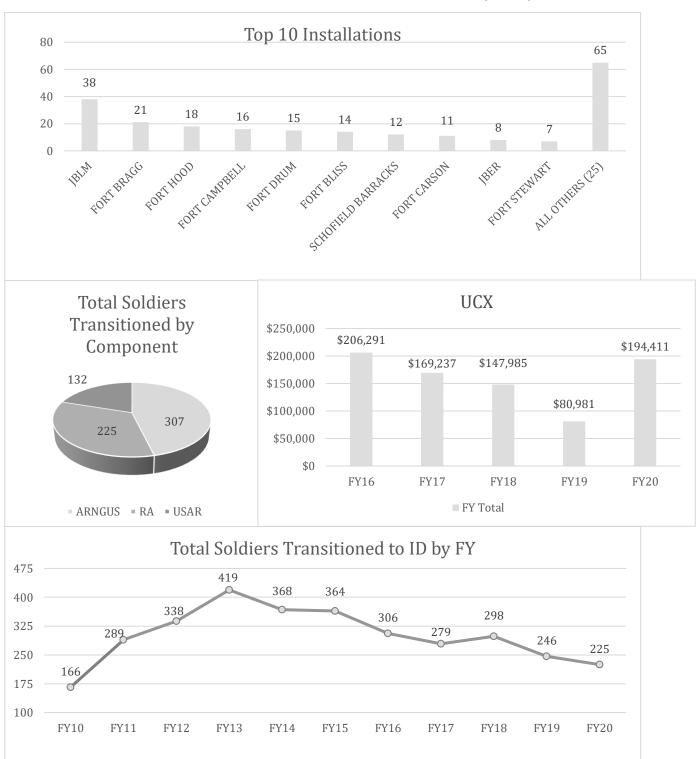


Idaho

Total So Total fro Total So	rmy Recor oldiers Ent om ID stay oldiers Tra	ered in ID ving in ID nsitioned to	ID Transitioned N/A	from a base	1: 2:	95 30 15 25 0	Loss of 115 Idahoans Gain of 110 non-Idahoa Staying in ID Going to another state	ns 0	0
			Transitioned	from a base	NOT in ID	230	Going to ID Going to another state	115	115
Did not	Did not enter in ID (56,165)			Transitioned from a base in ID			Staying in ID Going to another state	0	0
			Transitioned	Transitioned from a base NOT in ID 56			Going to ID Going to another state	110	56,055
							Total to Idaho Total to another state	225	56,170
150 — 100 —	INFORMA — 130	ATION ON S	OLDIERS TRA	NSITIONED	TO IDAHO (225)	AGE 55+ 0 45-54 13 35-44 32		
50 —		62	15	9	7	2	25-34 18-24	88	113
0 —	E1-E4	E5-E6	E7+	01-03	04-06	W1-W5	0 5	0 100	150
	ement	Se	eparation 81%	11 - Inf 68 - Me 12- Eng 91 - Mech 19 - A	antry edical ineer	23 = 19 = 16 = 16		Female 9%	

The above table and charts contain data extracted from the annual TRANSPROC report and is filtered to show Active Component Soldiers receiving either an Honorable or an Other than Honorable General Discharge. Some of the data in the above charts contain blank fields and may not reflect the Total number of Soldiers Transitioned to the state.

Information on Soldiers Transitioned to Idaho (225)



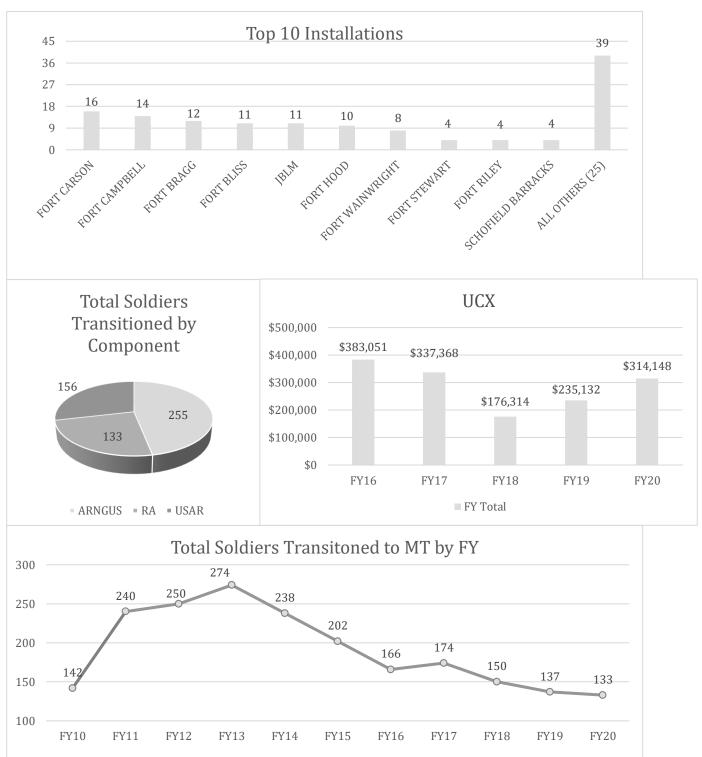
Montana

Montana Total Army Records Total Soldiers Entered in N Total from MT staying in N Total Soldiers Transitioned Entered in MT (217)	IT to MT	ed from a	base in M		395 217 78 133	Loss of 139 Montanans Gain of 55 non-Montan Staying in MT Going to another state		0
	Transition	ed from a	base NOT	in MT	217	Going to MT Going to another state	78	139
Did not enter in MT (56,1	'8) Transition	ed from a	base in M	Г	0	Staying in MT	0	0
	Transition	ed from a	base NOT	in MT	56,178	Going to another state Going to MT	55	0
						Going to another state Total to Montana	133	56,123
						Total to another state		56,262
INFORMATION	ON SOLDIERS T	RANSITI	ONED TO I	MONTAN	JA (133)	AGE 55+ 1		
75					(45-54		
50 — 63 —							22	
25 — 38	9	9	9			25-34	40	
0	,	9	9	1	4	18-24	60	
E1-E4 E5-E	E7+	01-03	04-06	07+	W1-W	5 0	50	100
Retirement 33%	Separation 67%		11 - Infant 68- Medi 15 - Aviati 19 - Arm 12 - Engine	try cal on	13 11 8	32	Female 8%	

The above table and charts contain data extracted from the annual TRANSPROC report and is filtered to show Active Component Soldiers receiving either an Honorable or an Other than Honorable General Discharge. Some of the data in the above charts contain blank fields and may not reflect the Total number of Soldiers Transitioned to the state.

Male 92%

Information on Soldiers Transitioned to Montana (133)



New Mexico

Total Soldiers Entered in NM

New Mexico

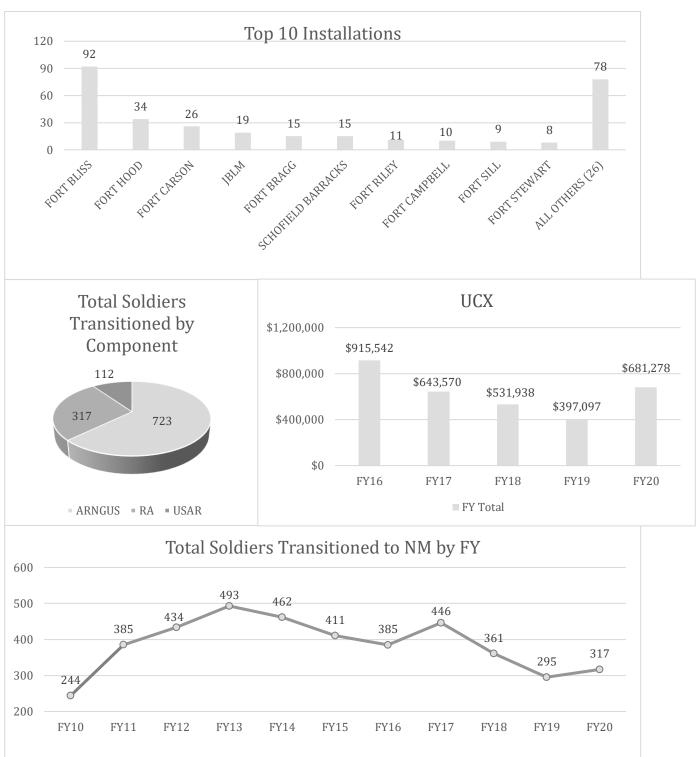
Total Army Records

Total from NM staying in N Total Soldiers Transition		164 317	Loss of 160 New Mexicans Gain of 153 non-New Mexican	S
Entered in NM (324)	Transitioned from a base in NM N/A	0	Staying in NM Going to another state	0 0
	Transitioned from a base NOT in N	M 324	Going to NM Going to another state	164 160
Did not enter in NM (56,07	1) Transitioned from a base in NM	0	Staying in NM Going to another state	0 0
	Transitioned from a base NOT in N	M 56,071	Going to NM Going to another state	153 55,918
			Total to New Mexico Total to another state	317 56,078
200 150 — 192	I SOLDIERS TRANSITIONED TO NEW I	MEXICO (31	AGE	
100 — 50 — 78	16 19 9	3	25-34 18-24	119
0 E1-E4 E5-E	E7+ 01-03 04-06	W1-W5	5 0 100	200
Retirement 14%	TOP 5 11 - Infantry 91 - Mechanics 68 - Medical 13 - Field Artillery paration 86%	MOS SERI	Female 15% 57 26 26 24	Male 85%

56,395

324

Information on Soldiers Transitioned to New Mexico (317)



Nevada

Total S Total f	a Army Record Soldiers Ente rom NV stay Soldiers Tran	red in NV ing in NV	NV		56,395 186 114 405		Loss of 72 Nev Gain of 291 no		ns	
Entere	ed in NV (186	5)	Transitioned N/A	d from a base	in NV	0	Staying in NV Going to anoth	er state	(0
			·	d from a base	NOT in NV	186	Going to NV Going to anoth		114	
Did no	t enter in N	V (56,209)	Transitioned	d from a base	in NV	0	Staying in NV		(0
			Transitioned	d from a base	NOT in NV	56,209	Going to anoth Going to NV	er state	29:	0 1
							Going to anoth		40.	55,918 -
							Total to Nevad Total to anoth		405	55,990
300 - 250 - 200 - 150 -	INFORMA 239	TION ON S	OLDIERS TRA	ANSITIONED	TO NEVADA	(405)	AGE 55+ 45-54 35-44	1 21 38		
100 – 50 –		107	29	13	8	9	25-34 — 18-24		151	194
0 —	E1-E4	E5-E6	E7+	01-03	04-06	W1-W5	() 10	00 20	0 300
	rement 0%			11 - Infa 91 - Mecha			74 51		Female 11%	

The above table and charts contain data extracted from the annual TRANSPROC report and is filtered to show Active Component Soldiers receiving either an Honorable or an Other than Honorable General Discharge. Some of the data in the above charts contain blank fields and may not reflect the Total number of Soldiers Transitioned to the state.

Male 89%

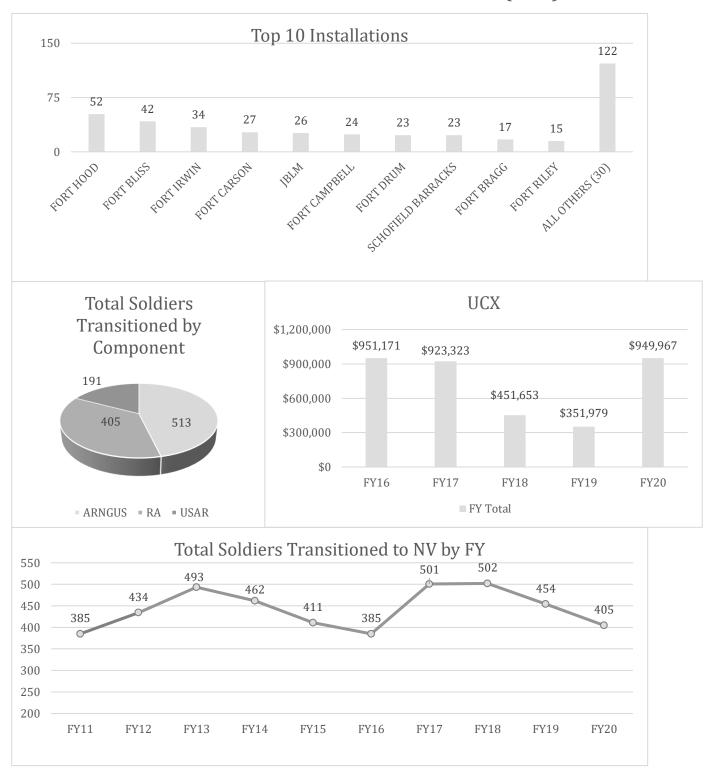
92 -Quartermaster 25 - Signal Corps

68 - Medical

Separation

80%

Information on Soldiers Transitioned to Nevada (405)

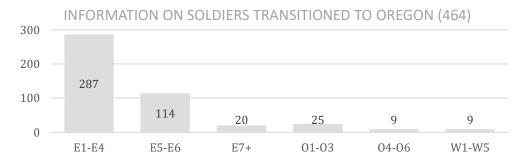


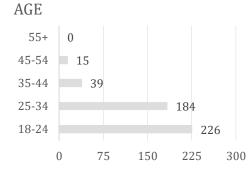
Oregon

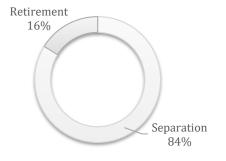
O	re	go	n
$\mathbf{}$		ςv	

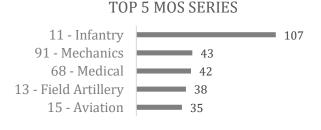
Total Army Records	56,395	
Total Soldiers Entered in OR	701	
Total from OR staying in OR	300	Loss of 401 Oregonians
Total Soldiers Transitioned to OR	464	Gain of 164 non-Oregonians

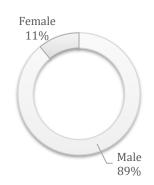
Entered in OR (701)	Transitioned from a base in OR N/A	0	Staying in OR Going to another state	0	0
	Transitioned from a base NOT in OR	701	Going to OR Going to another state	300	401
Did not enter in OR (55,694)	Transitioned from a base in OR	0	Staying in OR Going to another state	0	0
	Transitioned from a base NOT in OR	55,694	Going to OR	164	
			Going to another state Total to Oregon	464	55,530
			Total to oregon Total to another state	404	55,931



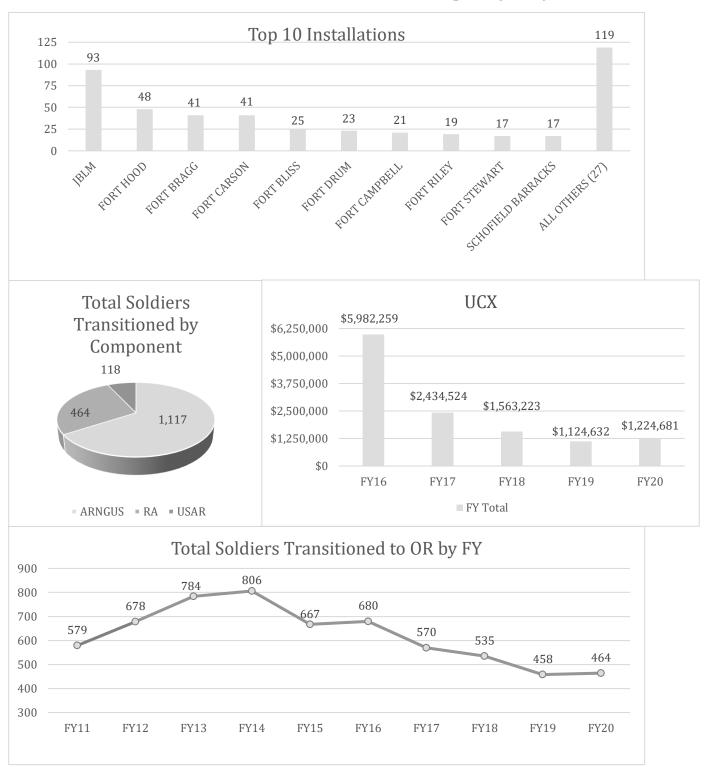








Information on Soldiers Transitioned to Oregon (464)

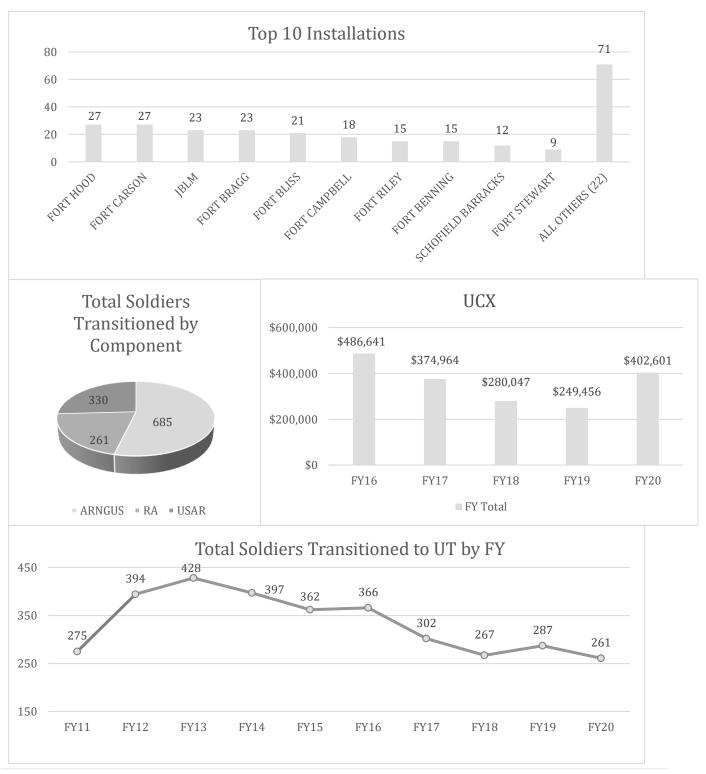


Utah

Utah

	l Army Reco				56,39					
		ntered in UT			49					
		aying in UT	.			70	Loss of 324 Utaha			
Total	i Soldiers Tr	ransitioned to	UI		26	01	Gain of 91 non-Ut	tanans		
Ente	red in UT (4	194)	Transitic N/A	ned from a	base in UT	0	Staying In UT Going to another	state	0	0
			Transitio	ned from a	base NOT in U	Г 494	Going to UT Going to another	state	170	324
Did not enter in UT (55,901)		Transitioned from a base in UT			0	Staying in UT Going to another state		0		
			Transitio	ned from a	base NOT in U	Γ 55,901	Going to UT Going to another	state	91	55,810
							Total to Utah	Juic	261	,
							Total to another	state		56,134
175 150	INI	FORMATION	ON SOLDII	ERS TRANSI	TIONED TO U	TAH (261)	AGE 55+ 1 45-54 4			
125	150						35-44	39		
100 75							25-34			119
50 25		63	15	20	6	7	18-24		98	
0	E1-E4	E5-E6	E7+	01-03	04-06	7 W1-W5	0	50	100	150
	irement 19%		paration 81%	91 - M 15 - 13 - Field	Infantry echanics Aviation Artillery	26 19 18 16	5 59	Female 8%		Male
										92%

Information on Soldiers Transitioned to Utah (261)



Washington

Was	hing	ton	

Total Army Records

Total Soldiers Entered in WA

Total from WA staying in W	A	585	Loss of 550 Washingtonians	ı		
Total Soldiers Transitioned to WA		2,245	Gain of 1,660 non-Washingtonians			
Entered in WA (1,135)	Transitioned from a base in V	/A 228	S Staying in WA	196		
	JB Lewis-McChord 228(196/3	2)	Going to another state		32	
	Transitioned from a base NO	Γ in WA 907	Going to WA Going to another state	389	518	

56,395

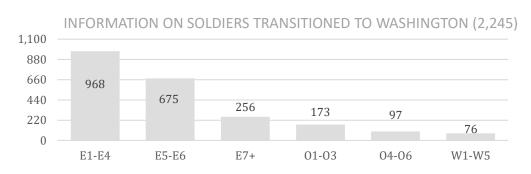
1,135

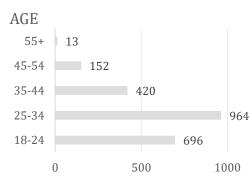
Did not enter in WA (55,260) Transitioned from a base in WA 3,663 Staying in WA 1,224
Going to another state 2,439

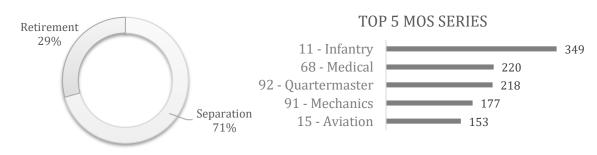
Transitioned from a base NOT in WA 51,597 Going to WA 436 Going to another state

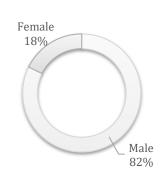
Total to Washington 2,245

Total to another state 54,150



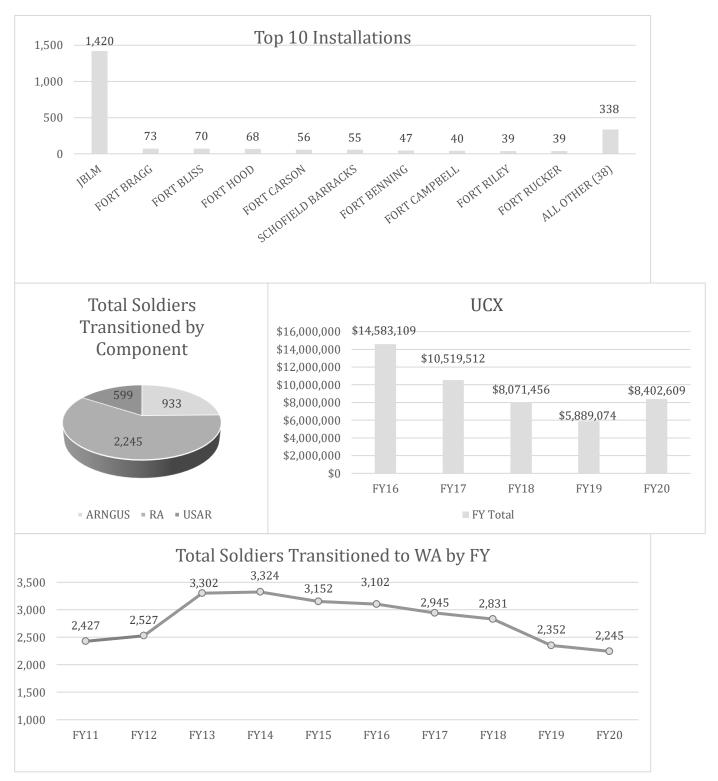






51,161

Information on Soldiers Transitioned to Washington (2,245)



Midwestern Region

Contact Information: LTC Joshua Ginn

joshua.s.ginn..mil@mail.mil

MSG Eric Hayman

eric.s.hayman.mil@mail.mil

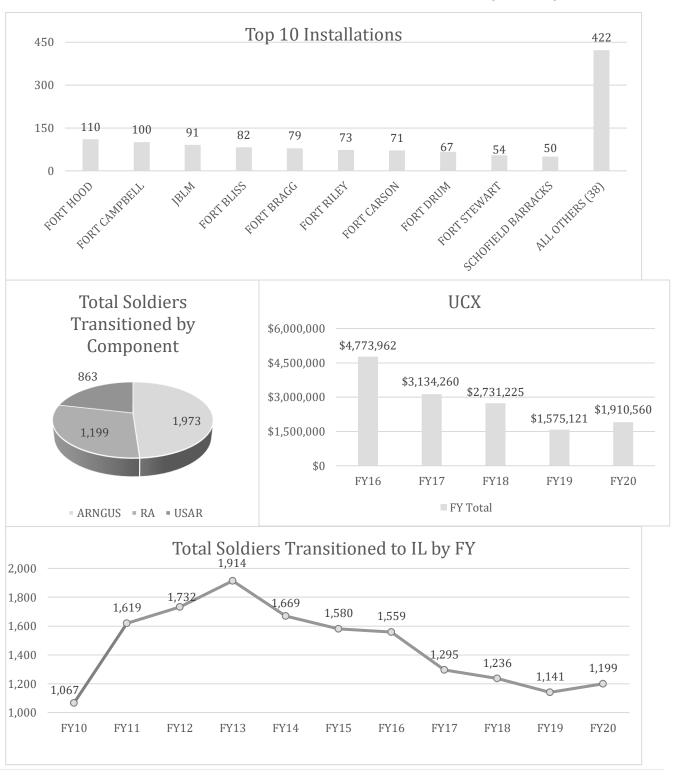


MIDWEST	
PAGE INTENTIONALLY LEFT BLANK	

Illinois

Illinois Total Army Records Total Soldiers Entered in IL Total from IL staying in IL Total Soldiers Transitioned to IL						Loss of 595 Illinoisans Gain of 639 non-Illinoisans			
Entered in IL (1,155)		Transitioned from a base in IL (N/A)				Staying in IL Going to another state		0	0
Did not enter in IL (55,240)		Transitioned from a base NOT in IL 1,1				Going to IL Going to another state		560	595
		Transitioned from a base in IL				Staying in Going to a	nother state	0	0
		Transitioned from a base NOT in IL 5			L 55,240	Going to IL Going to another state Total to Illinois Total to another state		639	54,601
								1,199	55,196
750 — 742 250 — 742	ATION ON SOLDI	ERS TRANSITIONED TO ILLINOIS (1,199)			1,199)	AGE 55+ 2 45-54 26 35-44 106 25-34		449	
0	284	65	71	27	10	18-24			616
E1-E4	E5-E6	E7+	01-03	04-06	W1-W5	(0	400	800
Retirement 16%	TOP 5 MOS SERIES 11 - Infantry 91 - Mechanics 92 - Quartermaster 12 - Engineer 13 - Field Artillery 77 75				261	Female 11%		_ Male 89%	

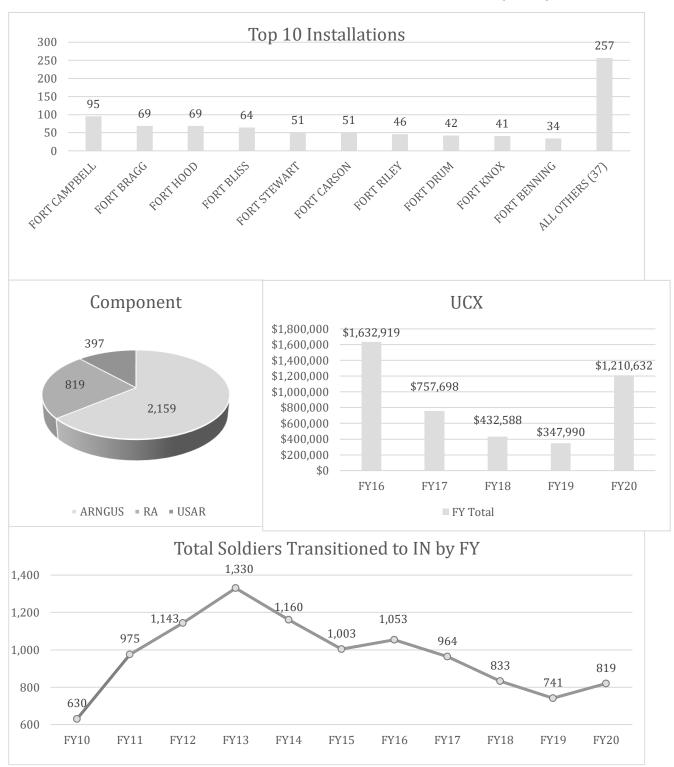
Information on Soldiers Transitioned to Illinois (1,199)



Indiana

Indiana Total Army Records Total Soldiers Entered in IN Total from IN staying in IN Total Soldiers Transitioned to IN Entered in IN (820)		56,395 820 500 819 Transitioned from a base in IN 0 N/A				Loss of 320 Indianans Gain of 319 non-Indianans Staying in IN 0 Going to another state 0			
Did not enter in IN (55,575)		Transitioned from a base NOT in IN 820				Going to IN Going to another state	500	320	
		Transitioned from a base in IN Transitioned from a base NOT in IN			0 N 55,575	Staying in IN Going to another state Going to IN Going to another state Total to Indiana Total to another state	0 319 819	0 55,256 55,576	
1NFORM. 550 440 330 220 507 110	ATION ON SOLDI	ERS TRANSITIONED TO INDIANA (819)				AGE 55+ 2 45-54 20 35-44 71 25-34 18-24	323		
0 E1-E4	E5-E6	52 E7+	01-03	04-06	12 W1-W5	0 200	400	600	
Retirement 17% Separation 83%		TOP 5 MOS SERIES 11 - Infantry 91 - Mechanics 12 - Engineer 19 - Armor 13 - Field Artillery 78 69 57 55				Female 8% Male 92%			

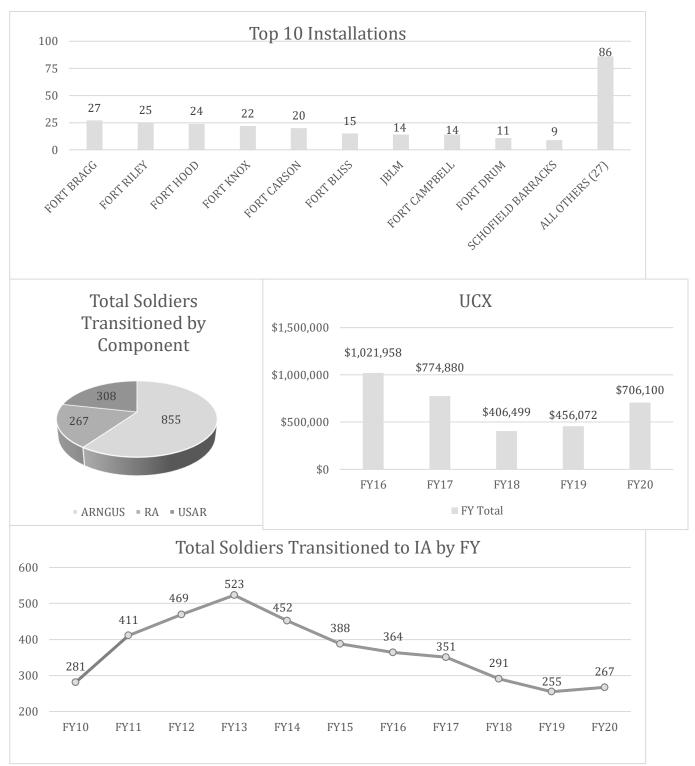
Information on Soldiers Transitioned to Indiana (819)



Iowa

Iowa Total Army Rec Total Soldiers E Total from IA s Total Soldiers T	N/A	oned from a b	Lo G Staying in Going to a Going to IA	ns 0	0					
Did not enter i	n IA (56,058)	Transitioned from a base in IA 0 S Transitioned from a base NOT in IA 56,058 C Transitioned from a base NOT in IA 56,058 C				Going to a	nte 12 nte 26	5 7	190 0 55,938 56,128	
150 100 — 50 — 136	ATION ON SOLDI	ERS TRAN	SITIONED TO	O IOWA (26	7)	AGE 55+ 45-54 35-44 25-34 18-24	21 3	3	97	114
E1-E4 Retirement 21%	Separation 79%	91 92 - Q	01-03 TC 11 - Infantry Field Artillery 1 - Mechanics uartermaster 15 - Aviation	r	W1-W5 SERIES 31 27 22 17	52	Female 10%	50 10		150 Male 90%

Information on Soldiers Transitioned to Iowa (267)

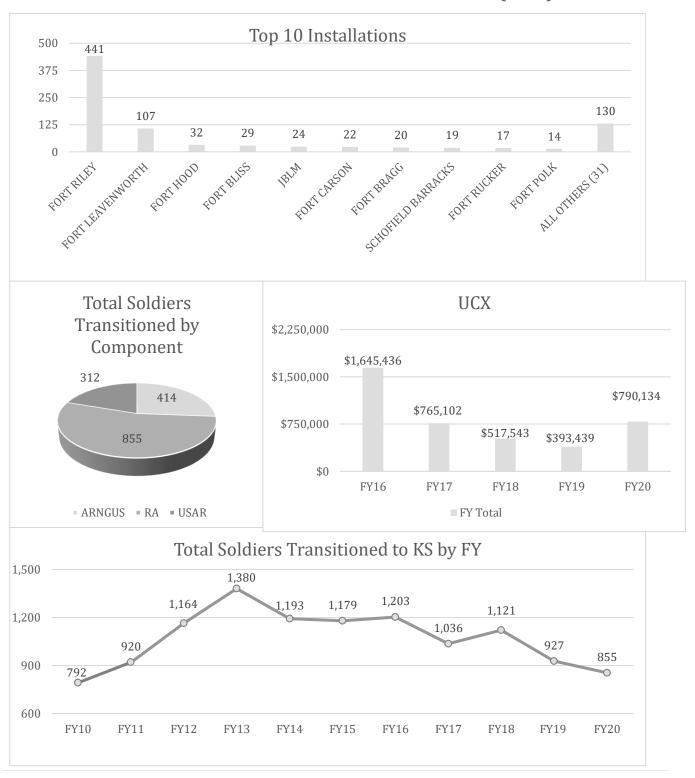


68%

Kansas

Kansas Total Army Records Total Soldiers Entered in KS Total from KS staying in KS Total Soldiers Transitioned to KS Entered in KS (78)	56,395 78 15 855 Transitioned from a base in KS Fort Riley 5(4/1) Fort Leavenworth 4(2/2) Transitioned from a base NOT in KS	9	Loss of 63 Kansans Gain of 840 non- Kans Staying in KS Going to another state	ans 6	3
	Transitioned from a base NOT in KS	ioned from a base NOT in KS 69 Going to KS Going to another state			
Did not enter in KS (56,317)	Transitioned from a base in KS	2,638	Staying in KS Going to another state	542	2,096
	Transitioned from a base NOT in KS	53,679	Going to KS Going to another state	298	53,381
			Total to Kansas Total to another state	855	55,540
425 340 255 170 402 85 0 E1-E4 E5-E6 E7+		21 I-W5	AGE 55+ 7 45-54 81 35-44 149 25-34 18-24 0 125 250	304 314 375	500
	11 - Infantry 91 - Mechanics 2 - Quartermaster 15 - Aviation 31 - Military Police 67	84 83 3	119		Male 79%

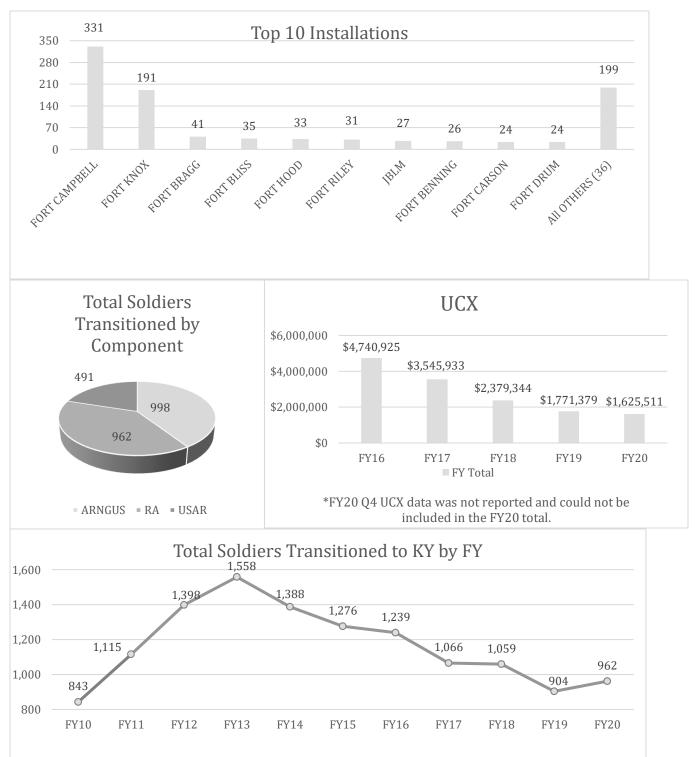
Information on Soldiers Transitioned to Kansas (855)



Kentucky

Kentucky Total Army Records Total Soldiers Entered in KY Total from KY staying in KY Total Soldiers Transitioning to KY	56,395 563 193 962		Loss of 370 Kentuckians Gain of 769 non-Kentuc	
Entered in KY (563)	Transitioned from a base in KY Fort Campbell 74(28/46) Fort Knox 24(15/9)	Staying in KY Going to another state	43 55	
	Transitioned from a base NOT in KY	465	Going to KY Going to another state	150 315
Did not enter in KY (55,832)	Transitioned from a base in KY	4,353	Staying in KY Going to another state	479 3,874
	Transitioned from a base NOT in KY 5	51,479	Going to KY Going to another state	290 51,189
			Total to Kentucky Total to another state	962 55,433
INFORMATION ON SOLDI 500 400 300 200 100 E1-E4 E5-E6 Retirement 31%	TOP 5 MOS SERIES 11-Infantry 12-Engineer 92-Quartermaster 88	-W5	AGE 55+ 6 45-54 73 35-44 170 25-34 18-24 0 25 Female 15%	344 369 0 500
Separation 69%	91-Mechanic 73 15-Aviation 73			Male 85%

Information on Soldiers Transitioned to Kentucky (962)

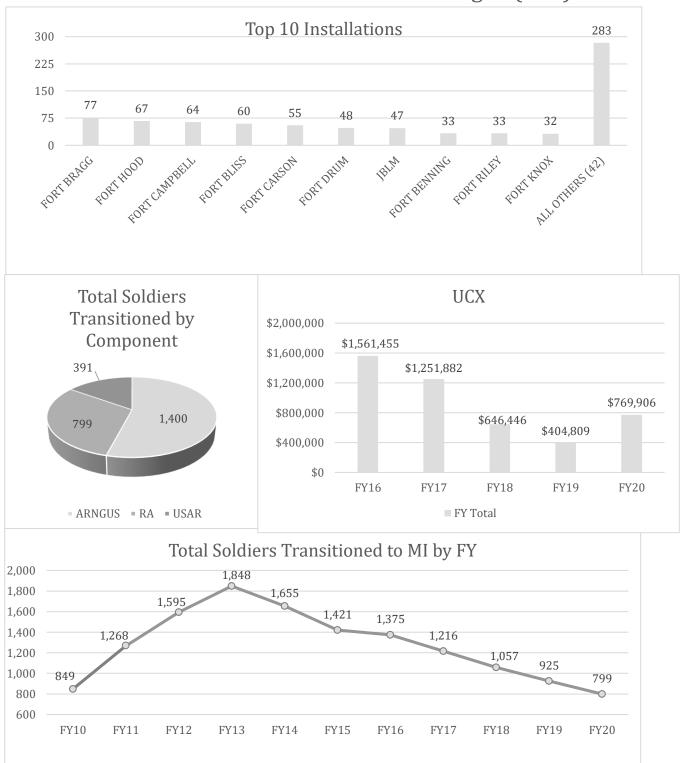


81%

Michigan

Michigan Total Army Records Total Soldiers Entered in MI Total from MI staying in MI Total Soldiers Transitioned to MI		56,395 1,065 605 799	Loss of 460 Michi Gain of 194 non-N	
Entered in MI (1,065)	Transitioned from a base in MI N/A	0	Staying in MI Going to another state	0 0
	Transitioned from a base NOT in MI	oned from a base NOT in MI 1,065 Going to Going to		
Did not enter in MI (55,330)	Transitioned from a base in MI	0	Staying in MI Going to another state	0
	Transitioned from a base NOT in MI	55,330	Going to MI Going to another state	194 55,136
			Total to Michigan Total to another state	799 55,596
1NFORMATION ON SOLDII 425 340 255	ERS TRANSITIONED TO MICHIGAN (799)	AGE 55+ 6 45-54 31 35-44 73	
170 — 232 — 232	55		25-34 18-24	349
0 E1-E4 E5-E6	47 31 E7+ 01-03 04-06 V	15 V1-W5	0 175	340 350 525
Retirement 19%	TOP 5 MOS SE	RIES	Female 13%	
Separation	11 - Infantry 91 - Mechanics 13 - Field Artillery 12 - Engineer 68 - Medical 51	82	164	Male 87%

Information on Soldiers Transitioned to Michigan (799)

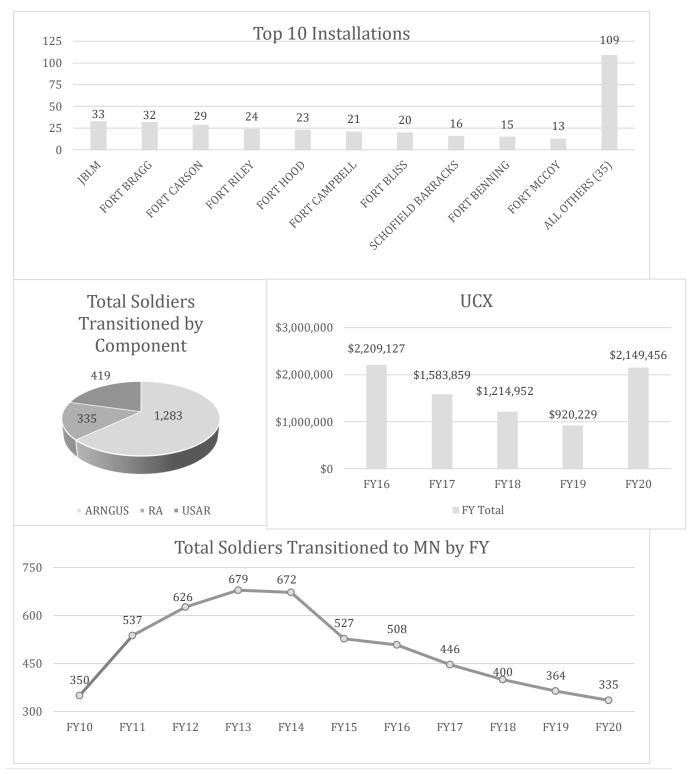


86%

Minnesota

Tota Tota Tota	al from MN	cords Entered in MN staying in MN Transitioned to M	N			56,395 392 210 335					nesotans n-Minnes	
Ent	ered in MN	(392)	Transit N/A	tioned from	a base in M	IN	0	Staying in Going to a		tate	0	0
			Transi	tioned from	a base NOT	in MN	392	392 Going to MN Going to another state			210	182
Did	not enter i	n MN (56,003)	Transi	tioned from	a base in M	IN	0	Going to another state Oo3 Going to MN 12		0	0	
			Transi	tioned from	a base NOT	in MN	56,003			125	0	
								Going to a Total to M Total to ar	linnesot	a	335	55,878 56,060
200 <i>-</i> 150 <i>-</i>	INFORMA	ATION ON SOLD	IERS TR	ANSITIONE	D TO MINI	NESOTA	(335)	AGE 55+ 45-54	0			
100 -	174							35-44	26			4.55
50 -	174	96						25-34 18-24				157 145
0 -	E1-E4	E5-E6	13 E7+	01-03	04-06	5 W	2 //1-W5		0 5	0	100 1	50 200
Re	etirement 14%		27.		TOP 5	MOS S	SERIES	8	Fema 10%			
				13 - Field <i>A</i>	artillery =		27					
		Separation		15 - <i>I</i> 92 - Quarter	wiation =	2	2.4					Male 90%

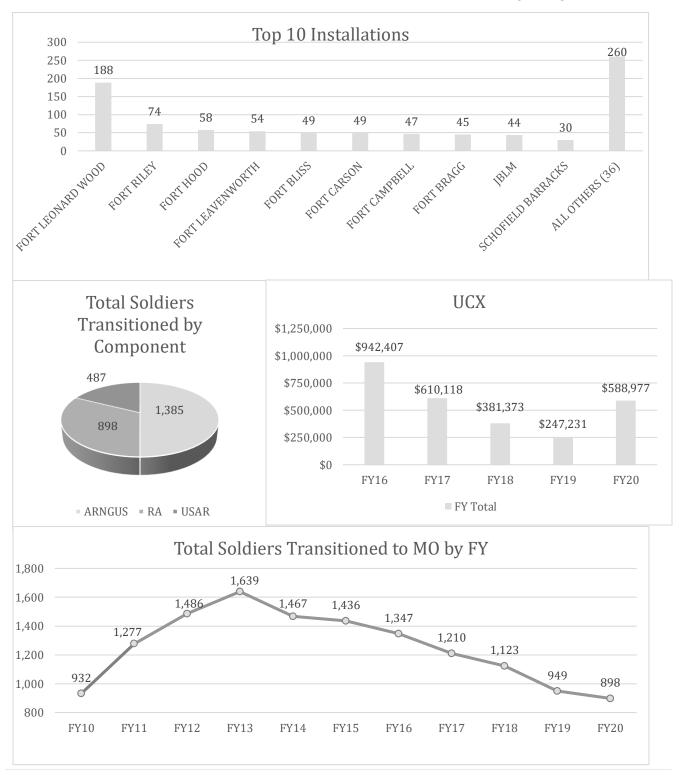
Information on Soldiers Transitioned to Minnesota (335)



Missouri

Missouri Total Army Reco Total Soldiers E Total from MO Total Soldiers T	ntered in N staying in N	ЛΟ				56,395 1,846 512 898		Loss of 1,334 N Gain of 386 no		
Entered in MO	(1,846)		Transitioned from a base in MO Fort Leonard Wood 49(32/17)			49	Staying in Going to	n MO another state	32	17
		Т	Transitioned from a base NOT in MO 1,797			Going to	MO another state	480	1,317	
Did not enter in	n MO (54,5	49) T	ransitioned f	rom a base	in MO	499	Staying in	n MO another state	156	343
		Т	ransitioned f	rom a base	NOT in MC	54,050	Going to		230	53,820
							Total to N		898	55,497
1NFORM/ 500 ———————————————————————————————————	ATION ON	SOLDIEF 110	RS TRANSITIO	ONED TO N	MISSOURI (11	AGE 55+ 45-54 35-44 25-34 18-24	81 155	303	55
E1-E4	E5-E6	E7+	01-03	04-06	07+	W1-W5	(50	500
Retirement 30%	So	eparation 70%	12 31 - Mili 68	TO - Infantry - Engineer tary Police 3 - Medical Mechanics	P 5 MOS	80 80 71 63	151	Female 12%		_ Male 88%

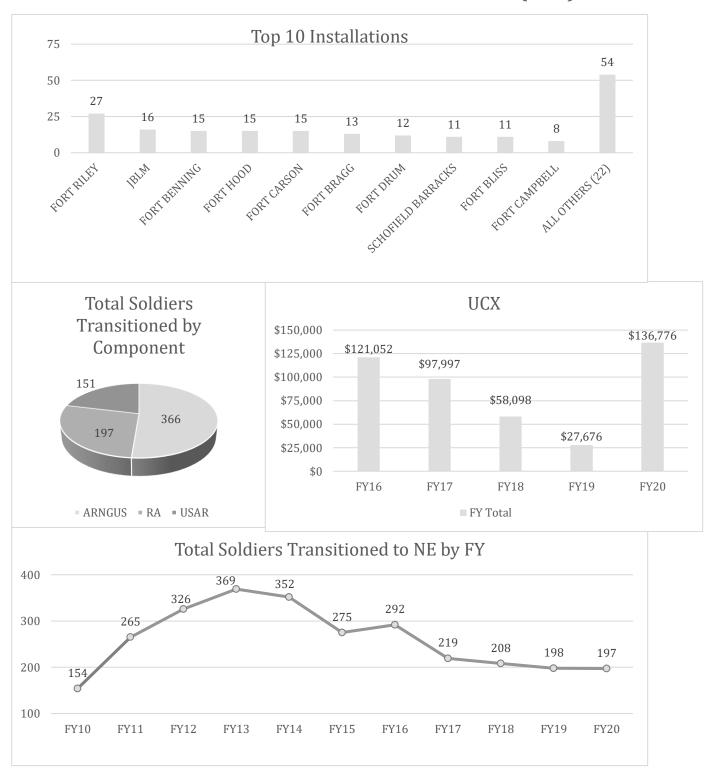
Information on Soldiers Transitioned to Missouri (898)



Nebraska

Total Total	Army Reco Soldiers Ei from NE st	ords ntered in NE taying in NE ransitioned to NE				56,395 256 70 197	Loss		ebraskan on-Nebra	
Enter	ed in NE (2	256)	Transit N/A	ioned from a	base in NE	0	Staying in NE Going to anothe	er state	0	0
			Transit	ioned from a	base NOT in N	IE 256	Going to NE Going to anothe	er state	127	129
Did no	ot enter ir	n NE (56,139)		ioned from a	i base in NE i base NOT in N	0 IE 56,139	Staying in NE Going to anothe Going to NE Going to anothe Total to Nebras Total to anothe	er state s ka	0 70 197	0 56,069 56,198
125 — 100 — 75 — 50 —	INFORMA 115	ATION ON SOLD	IERS TRA	ANSITIONED) TO NEBRASK	A (197)	AGE 55+ 0 45-54 6 35-44 25-34	21	65	
25 — 0 —		53	9	8	7	5	18-24			105
Retir	E1-E4	Separation 82%	E7+	01-03 11 - Infa 2 - Quarterma 91 - Mecha 35 - Intellig 9 - Interp	aster anics ence	W1-W5 S SERIES 18 18 13		male 4%	100	Male 86%

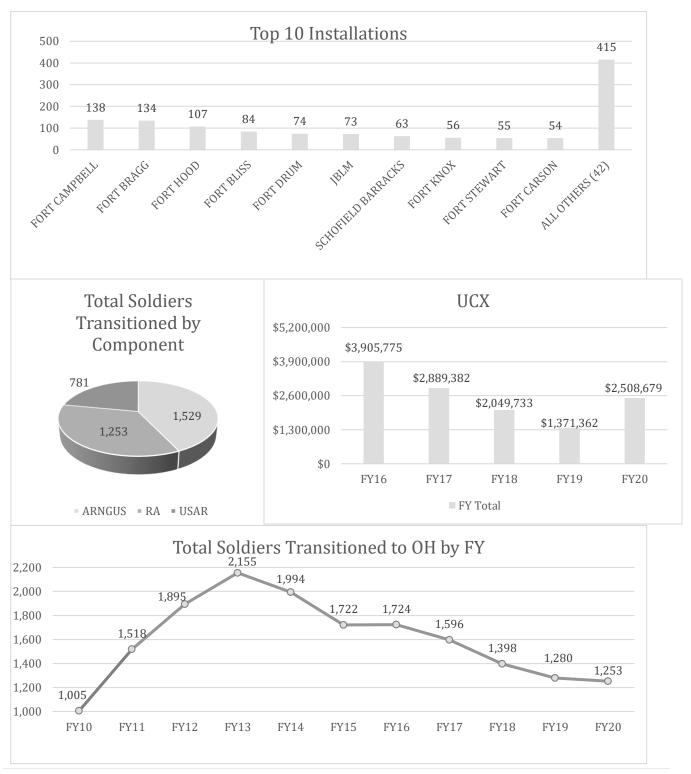
Information on Soldiers Transitioned to Nebraska (197)



Ohio

	ntered in OH staying in OH ransitioned to C			1,2	07 88		Loss of 819 Ohioans Gain of 265 non-Ohi		
Entered in OH ((1,807)	Transitio N/A					Staying in OH Going to another state	0	0
		Transitio	ned from a ba	ase NOT in O	H 1,80		Going to OH Going to another state	988	819
Did not enter in	n OH (54,588)			rom a base in OH 0			Staying in OH Going to another state	0	0
		Transitio	ned from a ba	ase NOT in O	H 54,58		Going to OH Going to another state Total to Ohio	265	54,323
							Total to Onlo Total to another state	1,253	55,142
800 — 600 — 400 — 750	TION ON SOLD	IERS TRAN	NSITIONED TO	O OHIO (1,2	53)		AGE 55+ 4 45-54 30 35-44 97 25-34	50	08
200 —	314	57	88	32	12		18-24		614
E1-E4 Retirement 14%	Separation 86%	13 - I 92 - (01-03 TO 11 - Infantry 1 - Mechanics Field Artillery Quartemaster 12 - Engineer			_	0 250 Female 11% 255	500	750 Male 89%

Information on Soldiers Transitioned to Ohio (1,253)

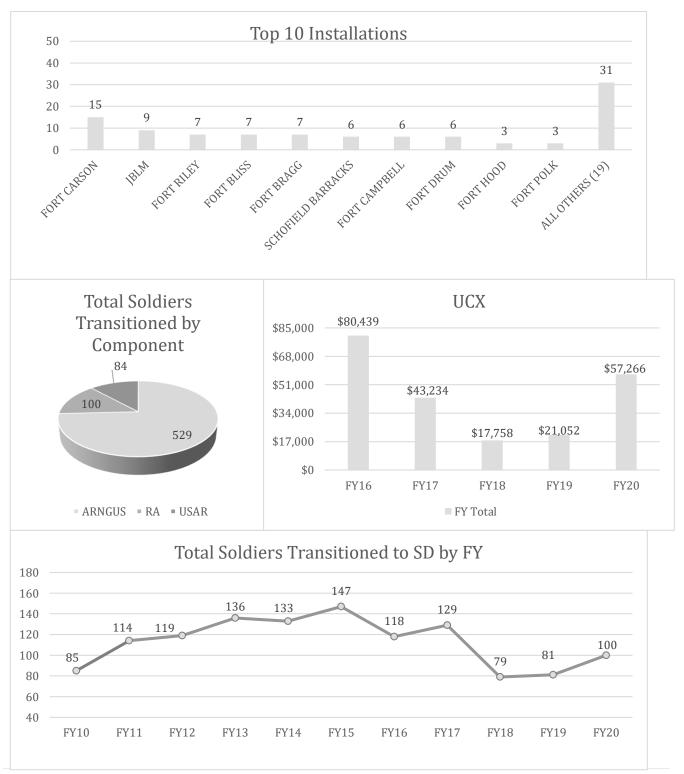


77%

South Dakota

South Dakota Total Army Records Total Soldiers Entered in Soldiers Total from SD staying in Soldiers Transitione	SD			95 87 72 00	Loss of 11 Dakotans Gain of 28	5 South 3 non-South	h Dakota	ıns
Entered in SD (187)	Transitio N/A	oned from a	base in SD	0	Staying in SD Going to anoth	her state	0	0
	Transitioned from a base NOT in SD 187			Going to SD Going to anoth	her state	72	115	
Did not enter in SD (56,2	•		base in SD base NOT in SI	0 56,208	Staying in SD Going to anoth Going to SD Going to anoth Total to South Total to anoth	her state n Dakota	0 28 100	0 56,180 56,295
INFORMATION ON 50 40	SOLDIERS TRAI	NSITIONEC	TO SOUTH DA	AKOTA (100)	55+	0 6		
30 — 50 — 22 — 22	14	9	3	2	35-44 25-34 18-24	17	34	
E1-E4 E5-E6 Retirement 23%	E7+	01-03	04-06 TOP 5 MOS 5	w ₁ -w ₅	0	25 Female 10%	50	75 100
Seg	88 -	11 - Infa - Field Atill 91 - Mecha Transporta Military Po	ery nics 7 tion 6	11	31			Male 90%

Information on Soldiers Transitioned to South Dakota (100)



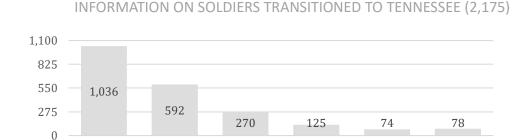
Tennessee

Tennessee	
Total Army Records	56,395
Total Soldiers Entered in TN	1,703

Total from TN staying in TN 719 Loss of 984 Tennesseans

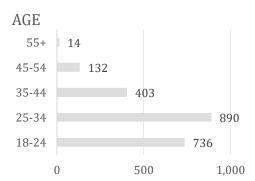
Total Soldiers Transitioned to TN 2,175 Gain of 1,456 non-Tennesseans

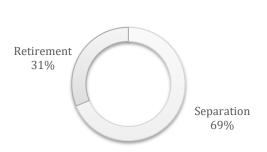
Entered in TN (1,703)	Transitioned from a base in TN	0	Staying in TN	0	
	N/A		Going to another state		0
	Transitioned from a base NOT in TN	1,703	Going to TN	719	
			Going to another state		984
Did not enter in TN (54,692)	Transitioned from a base in TN	0	Staying in TN	0	
			Going to another state		0
	Transitioned from a base NOT in TN	54,692	Going to TN	1,456	
			Going to another state		53,236
			Total to Tennessee	2,175	
			Total to another state		54,220



01-03

E7+





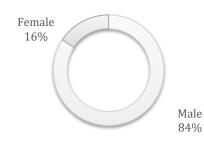
E5-E6

E1-E4

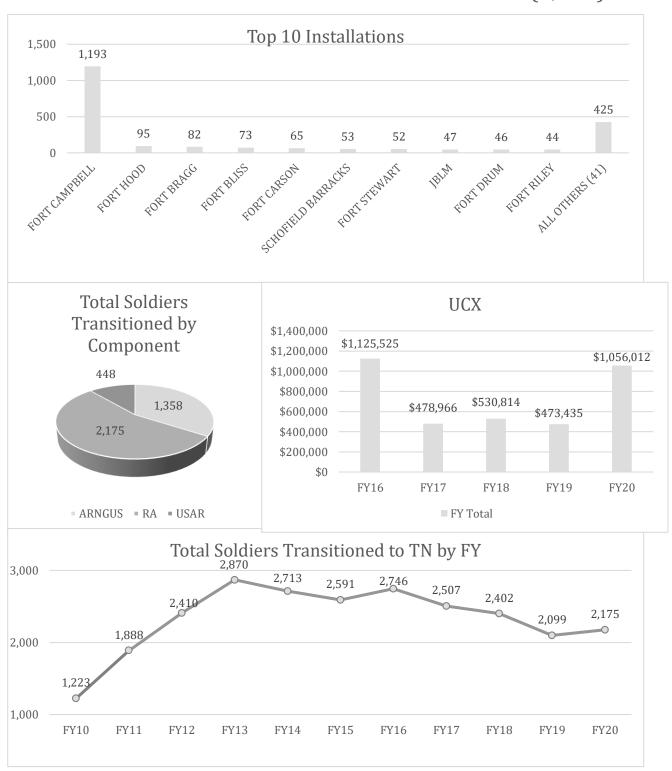


W1-W5

04-06



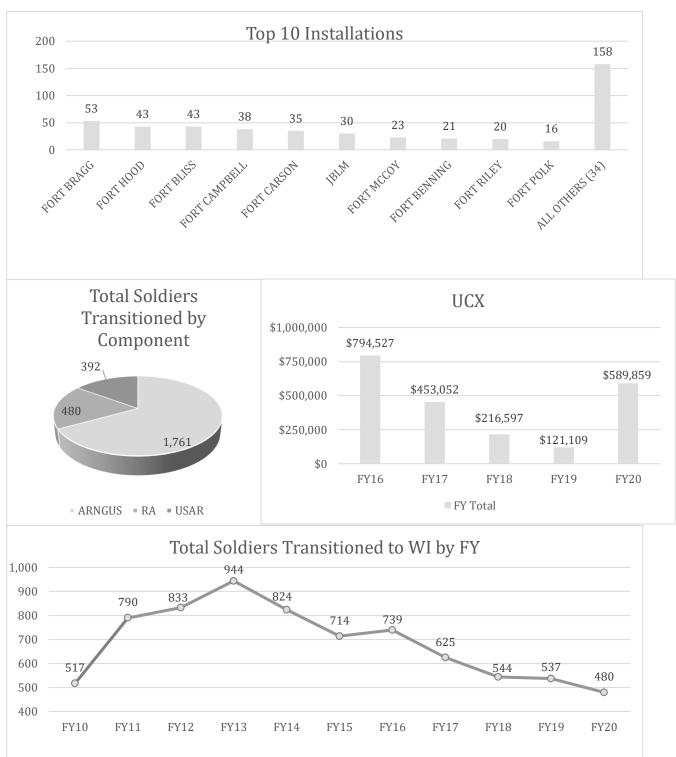
Information on Soldiers Transitioned to Tennessee (2,175)



Wisconsin

Wisconsin		
Total Army Records	56,395	
Total Soldiers Entered in WI	667	
Total from WI staying in WI	322	Loss of 345 Wisconsins
Total Soldiers Transitioned to WI	480	Gain of 158 non-Wisconsins
Entered in WI (667)	Transitioned from a base in WI 6 Fort McCoy 6(3/3)	Staying in WI 3 Going to another state 3
	Transitioned from a base NOT in WI 661	
Did not enter in WI (55,728)	Transitioned from a base in WI 83	Staying in WI 20 Going to another state 63
	Transitioned from a base NOT in WI 55,645	Going to WI 138 Going to another state 55,507 Total to Wisconsin 480
		Total to another state 55,915
200	TRANSITIONED TO WISCONSIN (480)	AGE 55+ 4 45-54 15 35-44 57 25-34 164
100 — 271		
0 118 26	41 18 6	18-24
E1-E4 E5-E6 E7+	01-03 04-06 W1-W5	0 125 250 375 500
Retirement 18% Separation 82%	TOP 5 MOS SERIES 11 - Infantry 13 - Field Artillery 91 - Mechanics 12 - Engineer 15 - Aviation 37 36 36 34 25	Female 12% Male 88%

Information on Soldiers Transitioned to Wisconsin (480)



Northeast Region

Contact Information: LTC Keith Wilson keith.w.wilson8.mil@mail.mil MSG Lorena Wilson lorena.j.wilson.mil@mail.mil



.



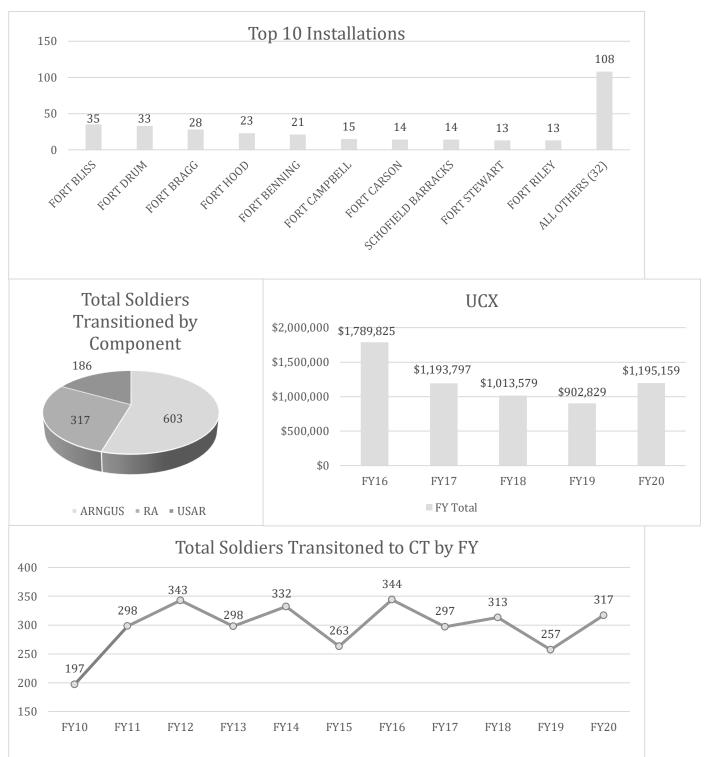
PAGE INTENTIONALLY LEFT BLANK

.

Connecticut

Connecticut Total Army Records Total Soldiers Entered in CT Total from CT Staying in CT	56,395 28 7		Loss of 21 Connecticuters Gain of 310 non-	5			
Total Soldiers Transitioned to CT	317		Connecticuters				
Entered in CT (28)	Transitioned from a base in CT N/A	Staying in CT Going to another state	0 0				
	Transitioned from a base NOT in CT	28	Going to CT Going to another state	7 21			
Did not enter in CT (56,367)	Transitioned from a base in CT Transitioned from a base NOT in CT	0 56,367	Staying in CT Going to another state Going to CT Going to another state Total to Connecticut	0 0 310 56,057 317			
1NFORMATION ON SOLI 200 150 100 185 50	DIERS TRANSITIONED TO CONNECTION		AGE 55+ 0 45-54 8 35-44 18 25-34 18-24	141 150			
0 E1-E4 E5-E6	9 26 8 E7+ 01-03 04-06	4 W1-W5	0	100 200			
Retirement 15% Separ 85	TOP 5 MOS SEI 11 - Infantry 92- Quartermaster 68- Medical 13- Field Artillery 91 - Mechanic 23	RIES 33 27 25	Female 12%	Male 88%			

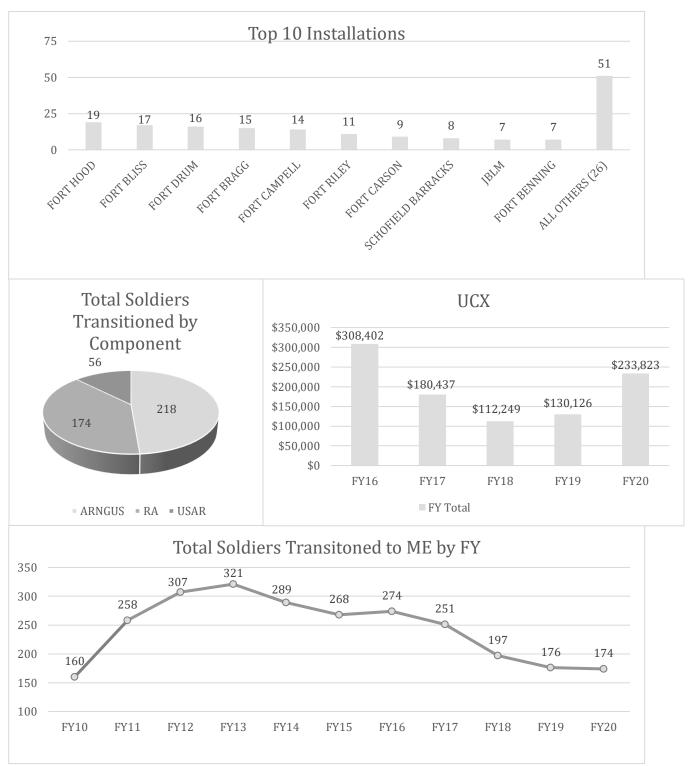
Information on Soldiers Transitioned to Connecticut (317)



Maine

Maine Total Army Records Total Soldiers Entered in ME Total from ME Staying in ME Total Soldiers Transitioned to ME	56,395 464 124 174	Loss of 340 Mainers Gain of 50 non-Mainers				
Entered in ME (464)	Transitioned from a base in ME N/A	Staying in ME Going to another state	0	0		
	Transitioned from a base NOT in ME	464	Going to ME Going to another state	124	340	
Did not enter in ME (55,931)	Transitioned from a base in ME Transitioned from a base NOT in ME 55	0 5,931	Staying in ME Going to another state Going to ME Going to another state Total to Maine Total to another state	0 50 174	0 55,881 56,221	
100 ———————————————————————————————————	DIERS TRANSITIONED TO MAINE (174)		AGE 55+ 2 45-54 4 35-44 24 25-34		73	
0 E1-E4 E5-E6	9 17 9 5 E7+ 01-03 04-06 W1-		0	50	71	
Retirement 28%	TOP 5 MOS SE 11 - Infantry 91 - Mechanic 12 - Engineer 19 - Armor 72% 13 - Field Artillery	=	Female 12% 28 18 17 15		Male 88%	

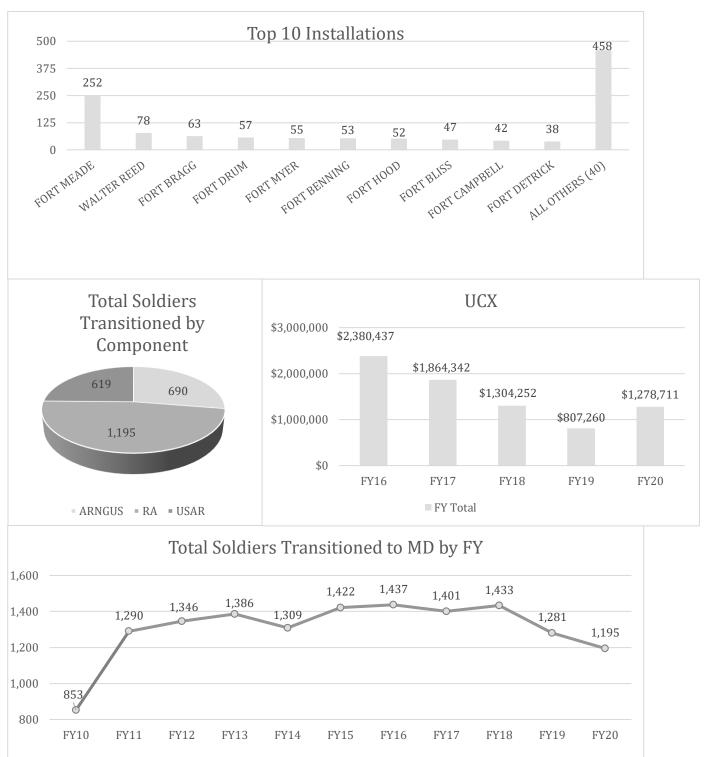
Information on Soldiers Transitioned to Maine (174)



Maryland

Maryland Total Army Rec Total Soldiers E Total from MD Total Soldiers T	ntered in MD	D			56,395 1,411 526 1,195			of 885 Marylanders of 669 non-Marylanders				
Entered in MD (1,411)		Fo A W Fo	Transitioned from a base in MD Fort Meade 29(25/4) Aberdeen Proving Ground 6(4/2) Walter Reed 27(20/7) Fort Detrick 10(5/5) Transitioned from a base NOT in				Staying in M Going to an		54	18		
		M	ID			1,339	Going to M Going to an		472	867		
Did not enter in MD (54,984)			Transitioned from a base in MD				Staying in M Going to an		351	398		
			Transitioned from a base NOT in MD				Going to Mi Going to an Total to Ma Total to and	other state ryland	318 1,195	53,917 55,200		
525 450 — 375 — 300 — 225 — 497 150 — 75 —	MATION ON SO	LDIER	S TRANSITIO	DNED TO M	1ARYLANE	(1,195)	AGE 55 45-5 35-4 25-3 18-2	+ 20 4 4	232	469		
0 — E1-E4	E5-E6	E7+	01-03	04-06	07+	W1-W5		0		00 600		
Retirement 35%	Separat 65%		11 2	telligence - Infantry 25 - Signal - Medical	5 MOS S	ERIES 10 85	163 128 122 04	Fem 21	iale	Male 79%		

Information on Soldiers Transitioned to Maryland (1,195)



Massachusetts

Massachusetts Total Army Records Total Soldiers Entered in Total from MA Staying i Total Soldiers Transition	n MA			56,395 1,128 338 521		Loss of 790 Massachusettsans Gain of 183 non-Massachusettsans				
Entered in MA (1,128)		Transition N/A	ed from a ba	se in MA	0	Staying in MA Going to another state	0	0		
	Transition	ed from a ba	ase NOT in MA	1,128	Going to MA Going to another state	338	790			
Did not enter in MA (55,267)		Transition	ed from a ba	se in MA	0	Staying in MA Going to another state	0	0		
		Transition	ed from a ba	se NOT in MA	55,267	Going to MA Going to another state	183	55,084		
						Total to Massachusetts Total to another state	521	55,874		
300	N ON SOL	DIERS TRAN	NSITIONED '	TO MASSACHU	JSETTS (5	AGE 45-54 11 35-44 46				
100 —	145		46			25-34		243		
0 E1-E4	E5-E6	23 E7+	01-03	04-06	5 W1-W5	18-24		221		
Retirement 12%			Infantry - Armor	OP 5 MOS SI	ERIES	0 100 Female 11%	0 200	300		
		68 -	Medical Engineer	38						

The above table and charts contain data extracted from the annual TRANSPROC report and is filtered to show Active Component Soldiers receiving either an Honorable or an Other than Honorable General Discharge. Some of the data in the above charts contain blank fields and may not reflect the Total number of Soldiers Transitioned to the state.

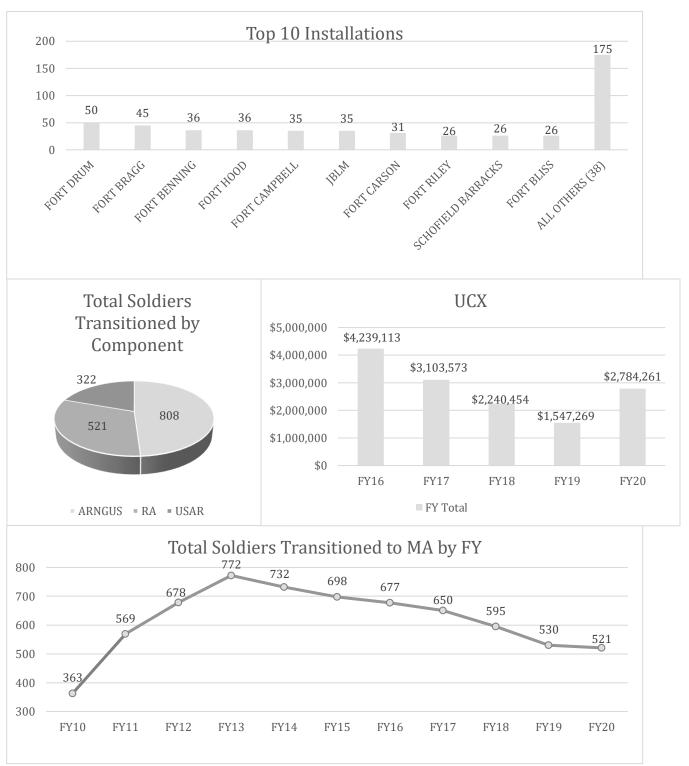
32

Male

15 - Aviation

Separation 88%

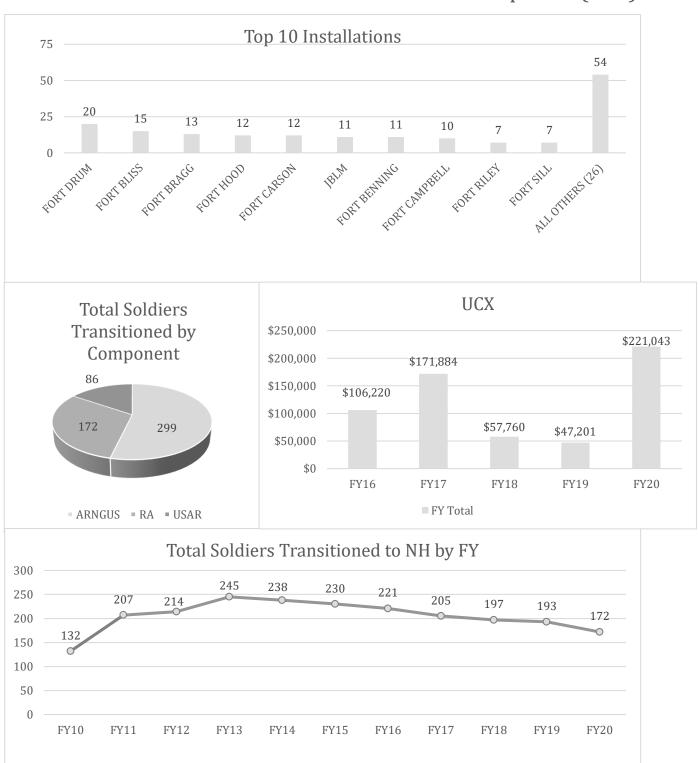
Information on Soldiers Transitioned to Massachusetts (521)



New Hampshire

Total Ar Total So Total fro	mpshire my Records Idiers Enter om NH Stay Idiers Trans	red in NH			56	5,395 21 7 172		Loss of 14 New Hampshirites Gain of 165 non-New Hampshirites				
Entered in NH (21) Did not enter in NH (56,374)			Transit NA	ioned from a	a base in NH		Staying in NH Going to another state	0	0			
			Transit	ioned from a	a base NOT in	NH	21	Going to NH Going to another state	7	14		
				ioned from a	a base in NH a base NOT in	NH 5	0 56,374	Staying in NH Going to another state Going to NH Going to another state	0 165	0 56,209		
								Total to New Hampshire Total to another state	172	56,223		
100 - 75 - 50 - 25 -	INFORMA 98	ATION ON SOL						55+ 0 45-54 8 35-44 9 25-34	68			
0 —	E1-E4	E5-E6	5 E7+	01-03	04-06	W1-V		18-24	50	100		
	rement	Separati 87%		11 - Infa 68 - Me 15 - Avia 3 - Field Arti 35 - Intellig	TOP 5 MC antry edical ation illery	OS SER		Female 14%	Mal 869			

Information on Soldiers Transitioned to New Hampshire (172)



Separation 84%

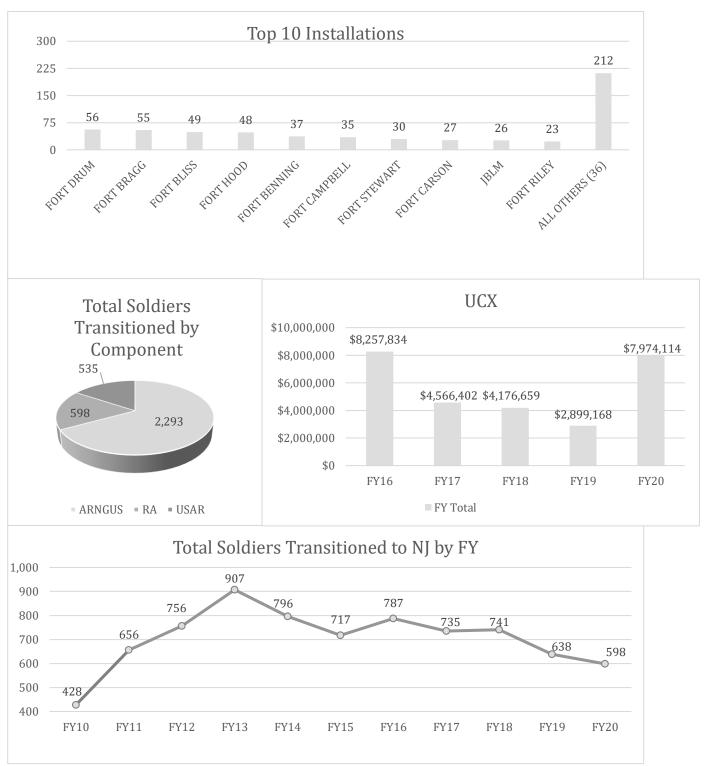
New Jersey

Total Solo Total fron	ny Records diers Enter m NJ Stayir	ed in NJ			2	395 775 234 598		New Jerseyan I non-New Jers		
Entered i	n NJ (775)		Transition Fort Dix	oned from a k 2(1/1)	oase in NJ	2	Staying in N Going to ar	IJ other state	1	1
Did not enter in NJ (55,620)			Transitio	Transitioned from a base NOT in NJ 773 Transitioned from a base in NJ 53			Going to NJ Going to another state		233	540
			Transitio				Staying in N Going to ar		18	35
			Transitio	Transitioned from a base NOT in NJ 55,567		Going to NJ Going to another state Total to New Jersey Total to another state		346 598	55,221 55,797	
400 —	INFORMA	TION ON SOLE	DIERS TRAI	NSITIONED	TO NEW JERS	SEY (598)	AGE 55+ 45-54	0		
300 —							35-44	46		
200 — 100 — 0 —	336	148	36	67	10	1	25-34 18-24			266
Ü	E1-E4	E5-E6	E7+	01-03	04-06	W1-W5		0 100	20	0 300
	arement 16%	Separ	13 - Fi 1	TOl 11-Infantry artermaster eld Artillery 2 - Engineer 19 - Armon		64 48 46 46	113	Female 15%		

The above table and charts contain data extracted from the annual TRANSPROC report and is filtered to show Active Component Soldiers receiving either an Honorable or an Other than Honorable General Discharge. Some of the data in the above charts contain blank fields and may not reflect the Total number of Soldiers Transitioned to the state.

Male

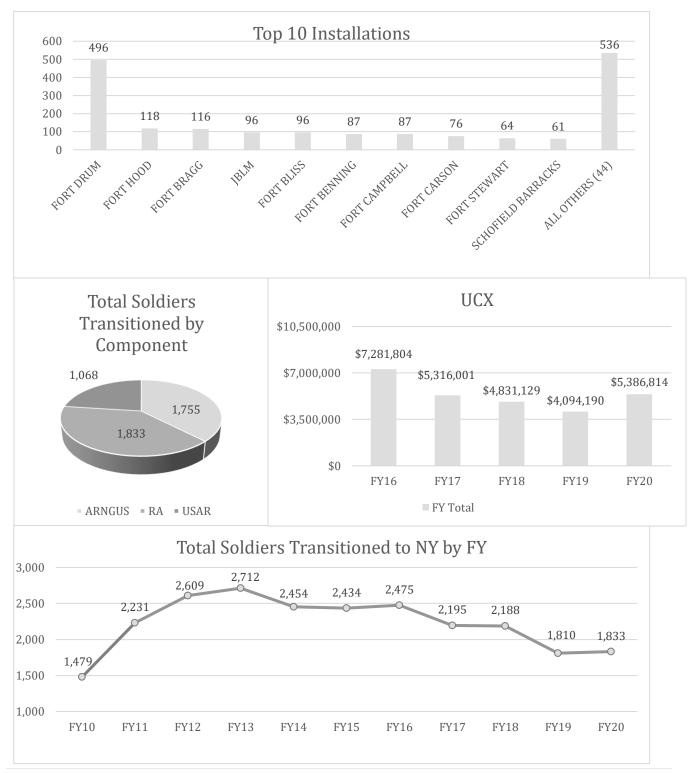
Information on Soldiers Transitioned to New Jersey (598)



New York

New Y	ork									
Total Army Records 56,395										
Total Soldiers Entered in NY					3,79					
Total from NY Staying in NY Total Soldiers Transitioned to NY					1,28 1,83		Loss of 2,512 Gain of 549 r			
Total 3	olulers Trails	itioned to NT			1,00		Gaill of 545 i	ion-ivew roi	KCIS	
Entere	d in NY (3,79	6)		ned from a ba		356	Staying in NY	,	224	
		Fort Drum 300(202/98) West Point 56(22/34)				Going to ano	ther state		132	
			Transition	ied from a ba	se NOT in NY	3,440	Going to NY Going to ano	ther state	1,060	2,380
Did no	t enter in NY	(52,599)	Transition	ned from a ba	se in NY	2,436	Staying in NY		324	
			Transitioned from a base NOT in NY 50,16:			50,163	Going to ano Going to NY	Going to another state		2,112
			Transition	ica mom a ba	130 1101 111 111	50,105	Going to ivi	ther state	225	49,938
							Total to New Total to anot		1,833	54,562
								iller state		34,302
	INFORMAT	ION ON SOLD	IERS TRAN	ISITIONED T	O NEW YOR	K (1,833)	AGE 55+	10		
							45-54	67		
1,100 880							35-44			
660	4.050							221		0.41
440	1,050						25-34			841
220		464	115	124	56	24	18-24			694
O	E1-E4	E5-E6	E7+	01-03	04-06	W1-W5		0	500	1000
	irement 20%		TOP 5 MOS SERIES			SERIES		Female 17%		
		Separation 80%	13 -	11 - Infant Quartermast 91 - Mechan 68 - Medio Field Artille	eer anic anic anic anic anic anic anic anic	180 126 108	357 237			Male 83%

Information on Soldiers Transitioned to New York (1,833)



Pennsylvania

Total So	Ivania my Records oldiers Entero om PA Stayir					6,395 1,294 561	Loss of 733 Pennsylva	anians	
	-	itioned to PA				1,131	Gain of 570 non-Penr		ıs
Entered in PA (1,294)				ned from a l Barracks 10(9	base in PA	10	Staying in PA Going to another state	9	1
			Transitio	ned from a l	base NOT in PA	1,284	Going to PA Going to another state	552	732
Did not enter in PA (55,101)			Transitioned from a base in PA Transitioned from a base NOT in PA		52	Staying in PA Going to another state	32	20	
			Transitio	ned from a i	oase NOT IN PA	55,049	Going to PA Going to another state Total to Pennsylvania	538 1,131	54,511
							Total to another state		55,264
750 -	INFORMA	TION ON SOL	DIERS TRA	NSITIONED	TO PENNSYLV	ANIA (1,13	1) AGE 55+ 8		
500 -							45-54 55 35-44 100		
250	631								
250 -		260	63	94	69	14	25-34 18-24		452 516
	E1-E4	E5-E6	E7+	01-03	04-06	W1-W5	0 200	400	600
	tirement 18%			TO	OP 5 MOS SEI	RIES	Female 11%		
			13 - Fi	11 - Infantry eld Artillery -Mechanics	86		259		

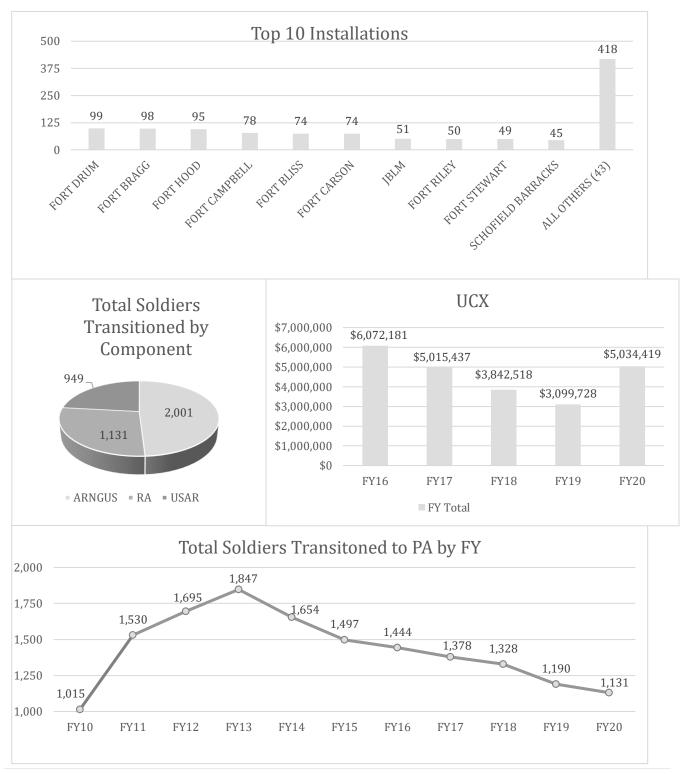
The above table and charts contain data extracted from the annual TRANSPROC report and is filtered to show Active Component Soldiers receiving either an Honorable or an Other than Honorable General Discharge. Some of the data in the above charts contain blank fields and may not reflect the Total number of Soldiers Transitioned to the state.

Male 89%

12 - Engineer 19 -Armor

Separation 82%

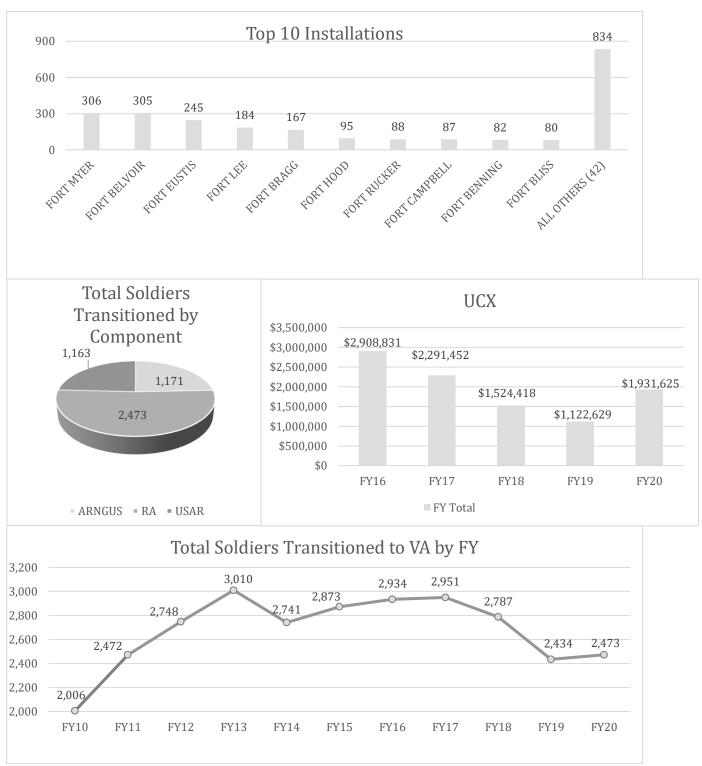
Information on Soldiers Transitioned to Pennsylvania (1,131)



Virginia

Virginia Total Army Records Total Soldiers Entered in VA Total from VA Staying in VA Total Soldiers Transitioned to	VA		6,395 1,559 724 2,473	Loss of 835 Virginia Gain of 1,749 non-V		
Entered in VA (1,559)	Transitioned from a base in Fort Myer 33(18/15) Fort Eustis 47(34/13) Fort Belvoir 44(37/7) Fort Lee 38(30/8)	in VA	162	Staying in VA Going to another state	119	43
	Transitioned from a base	NOT in VA	1,397	Going to VA Going to another state	605	792
Did not enter in VA (54,836)	Transitioned from a base in transitioned from a base in the second secon		2,043 52,793	Staying in VA Going to another state Going to VA Going to another state Total to Virginia Total to another state	921 828 2,473	1,122 51,965 53,922
INFORMATION ON SOL	DIERS TRANSITIONED TO	VIRGINIA ((2,473)	AGE 55+ 46 45-54 35-44	424 504	
	61 208 376	17	95	25-34 18-24	573	926
Retirement 42% Separat	11 - Infantr 92 - Quartermaste 25 - Signa 88 - Transportatio	er al n	W1-W5 SERIES 198 183 166	0 Female 20% 322	500	1000

Information on Soldiers Transitioned to Virginia (2,473)



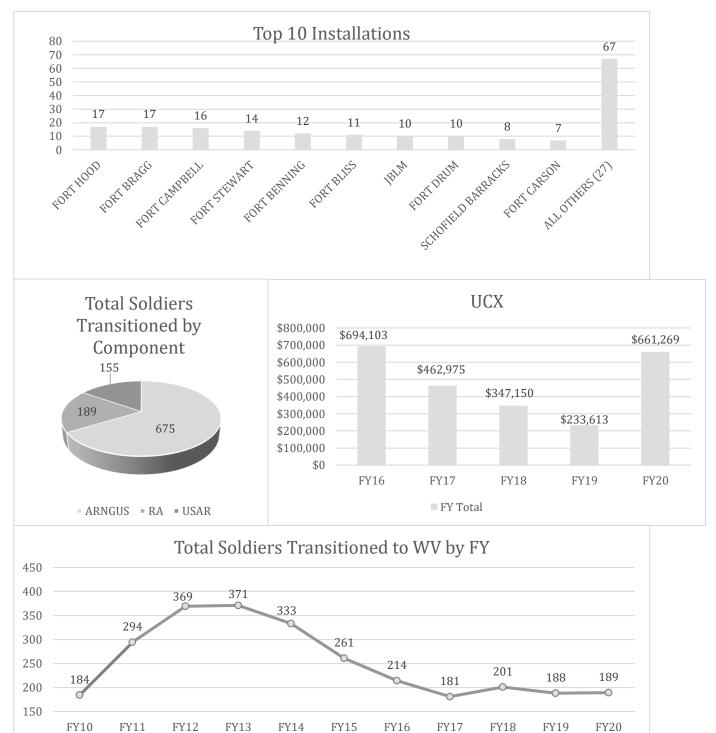
West Virginia

West Virginia Total Army Records Total Soldiers Entered in WV Total from WV Staying in WV Total Soldiers Transitioned to WV Entered in WV (347)			Transitioned from a base in WV N/A Transitioned from a base NOT in WV 347			Loss of 270 West Virginians Gain of 112 non-West Virginians Staying in WV 0 Going to another state Going to WV 77					
Did not enter in WV (56,048)			Transitioned from a base in WV Transitioned from a base NOT in WV			0 56,048	Staying in W Going to and Going to W Going to and Total to We Total to and	V other state other state st Virginia	0 112 189	270 0 55,936 56,206	
125 — 100 — 75 — 50 — 25 —	NFORMATIO 115	ON ON SOLE	DIERS TR	ANSITIONE		EST VIRGI	NIA (189)	55+ 45-54 35-44 25-34	3 10 10	70	06
	E1-E4 ement 3%	E5-E6 Separ	E7+	01-03	TOP Infantry chanic Police igence	1-06 S	W1-W5 ERIES 24 13 2	18-24	0 50 Female 7%	10	96 00 150

The above table and charts contain data extracted from the annual TRANSPROC report and is filtered to show Active Component Soldiers receiving either an Honorable or an Other than Honorable General Discharge. Some of the data in the above charts contain blank fields and may not reflect the Total number of Soldiers Transitioned to the state.

Male 93%

Information on Soldiers Transitioned to West Virginia (189)



Southern Region

Contact Information: LTC Keith Wilson keith.w.wilson8.mil@mail.mil 1SG Jerry Delancey Jr jerry.l.delancey2.mil@mail.mil



SOUTH	
PAGE INTENTIONALLY LEFT BLANK	

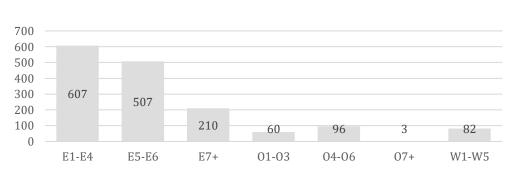
Alabama

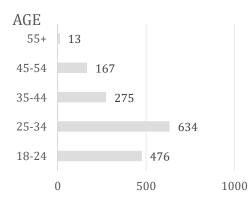
A	a	b	a	r	n	a
---	---	---	---	---	---	---

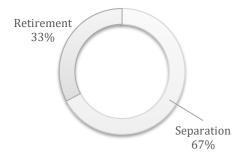
Total Army Records	56,395	
Total Soldiers Entered in AL	2,282	
Total from AL staying in AL	724	Loss of 1,558 Alabamans
Total Soldiers Transitioned to AL	1,565	Gain of 841 non-Alabamans

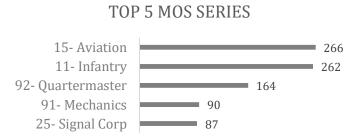
	,				
Entered in AL (2,282)	Transitioned from a base in AL Fort Rucker 171(88/83) Redstone Arsenal 19(16/3)	190	Staying in AL Going to another state	104	86
	Transitioned from a base NOT in AL	2,092	Going to AL Going to another state	620	1,472
Did not enter in AL (54,113)	Transitioned from a base in AL	1,649	Staying in AL Going to another state	380	1,269
	Transitioned from a base NOT in AL	52,464	Going to AL	461	
			Going to another state Total to Alabama	1,565	52,003
			Total to another state		54,830

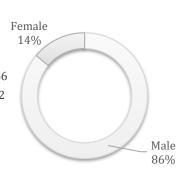




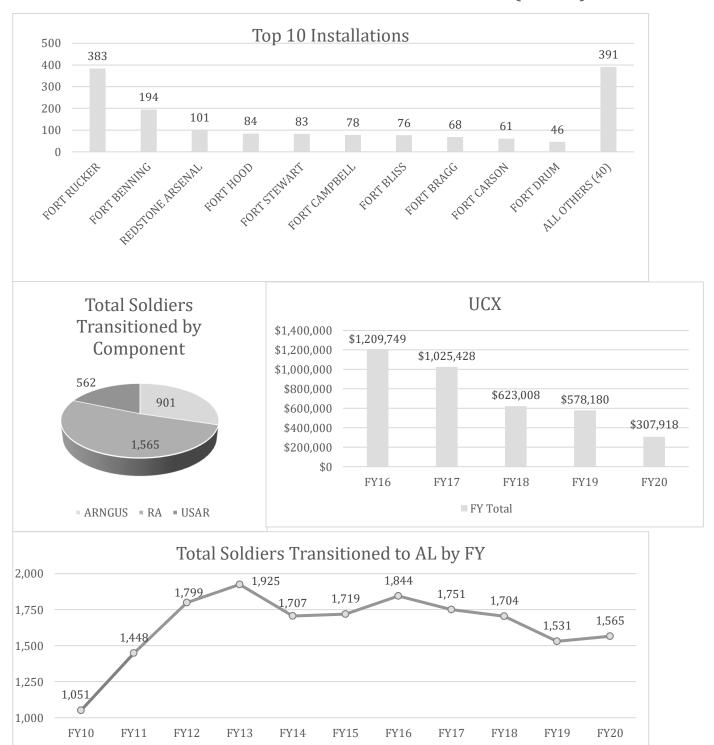








Information on Soldiers Transitioned to Alabama (1,565)



Arkansas

E1-E4

Retirement

20%

E5-E6

E7+

Separation

80%

01-03

11 - Infantry

Arkansas Total Army Records Total Soldiers Entered in AR Total from AR staying in AR Total Soldiers Transitioned to AR Entered in AR (438)	56,395 438 212 328 Transitioned from a base in AR N/A	0	Loss of 226 Arkansans Gain of 116 non-Arkansa Staying in AR Going to another state	ons 0 0
	Transitioned from a base NOT in AR	438	Going to AR Going to another state	212 226
Did not enter in AR (55,957)	Transitioned from a base in AR Transitioned from a base NOT in AR	0 55,957	Staying in AR Going to another state Going to AR Going to another state Total to Arkansas	0 116 55,841 328
INFORMATION ON SO	OLDIERS TRANSITIONED TO ARKANSA	AS (328)	AGE 55+ 0 45-54 8 8 35-44 22	56,067
75 — 73	17 10 2	5	25-34 18-24	123

04-06

91 - Mechanics 19- Armor 92- Quartermaster 32

15- Aviation 25

TOP 5 MOS SERIES

W1-W5

0

Female

9%

= 68

100

200

Male

91%

FY11

FY12

FY13

FY14

FY15

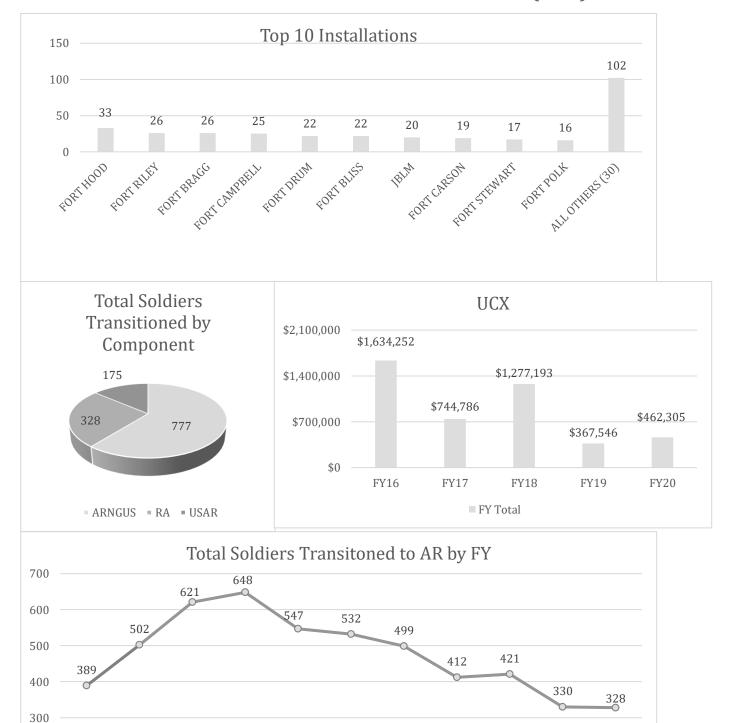
FY16

FY17

FY18

FY10

Information on Soldiers Transitioned to Arkansas (328)



FY20

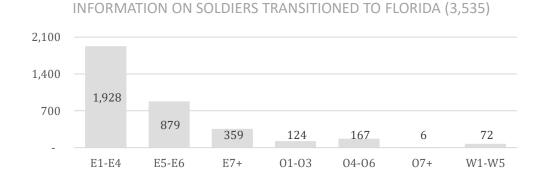
FY19

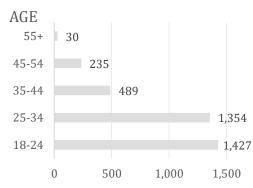
Florida

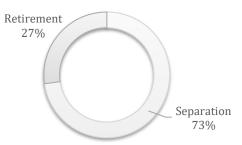
Florida


Total Army Records	56,395	
Total Soldiers Entered in FL	4,400	
Total from FL staying in FL	2,253	Loss of 2,147 Floridians
Total Soldiers Transitioned to FL	3,535	Gain of 1,282 non-Floridians

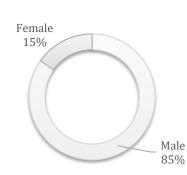
Entered in FL (4,400)	Transitioned from a base in FL	26	Staying in FL	25	
	MacDill, AFB 26(25/1)		Going to another state		1
	Transitioned from a base NOT in FL	4,374	Going to FL	2,228	
			Going to another state		2,146
Did not enter in FL (51,995)	Transitioned from a base in FL	181	Staying in FL	144	
			Going to another state		37
	Transitioned from a base NOT in FL	51,814	Going to FL	1,138	
			Going to another state		50,676
			Total to Florida	3,535	
			Total to another state		52,860



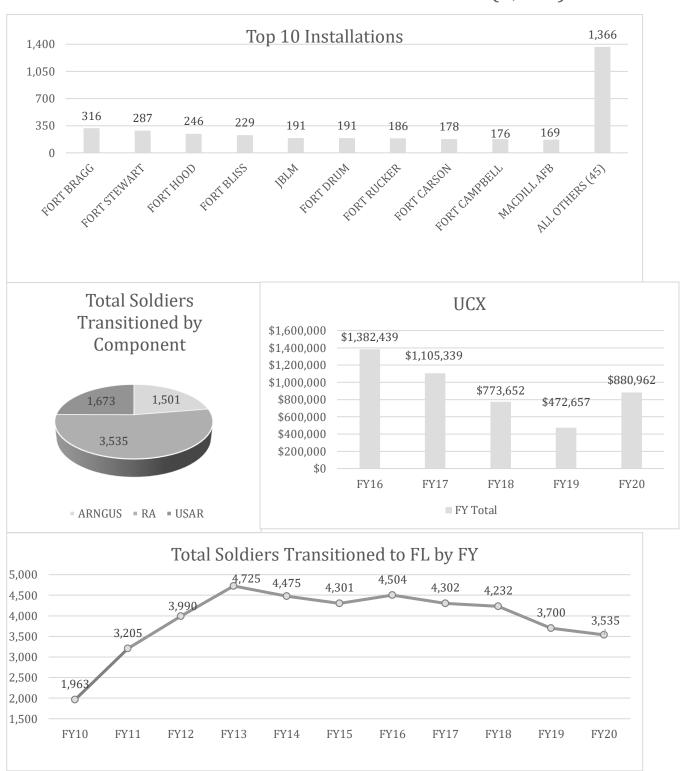









Information on Soldiers Transitioned to Florida (3,535)

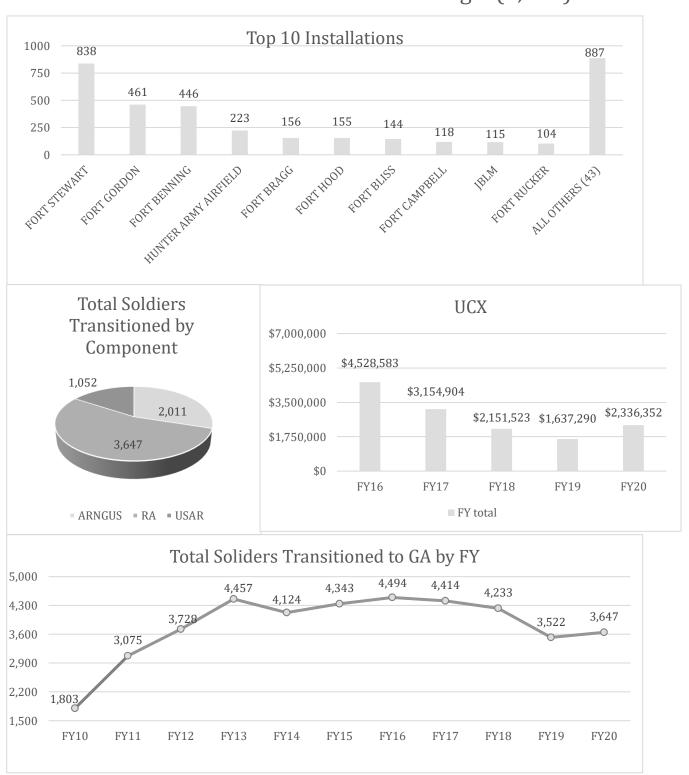


Georgia

Georgia Total Army Records Total Soldiers Entered in GA Total from GA staying in GA Total Soldiers Transitioned to GA	56,395 2,575 1,142 3,647		Loss of 1,433 Georgians Gain of 2,505 non-Georg	ians	
Entered in GA (2,575)	Transitioned from a base in GA Fort Benning 171(117/54) Fort Gordon 73(62/11) Fort Stewart 195(161/34) Hunter Army Airfield 36(29/7)	475	Staying in GA Going to another state	369	106
	Transitioned from a base NOT in GA	2,100	Going to GA Going to another state	773	1,327
Did not enter in GA (53,820)	Transitioned from a base in GA	5,979	Staying in GA Going to another state	1,599	4,380
	Transitioned from a base NOT in GA	47,841	Going to GA Going to another state Total to Georgia Total to another state	906 3,647	46,935 52,748
INFORMATION ON SOLD	DIERS TRANSITIONED TO GEORGIA (3,	647)	AGE 55+ 18		
1,200 — 1,670			45-54 290		
600 — 1,048 4	66		35-44 693		447



Information on Soldiers Transitioned to Georgia (3,647)



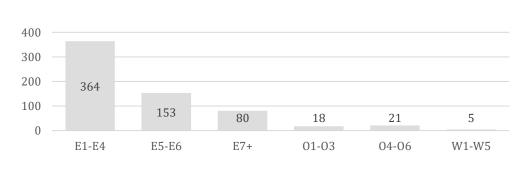
Louisiana

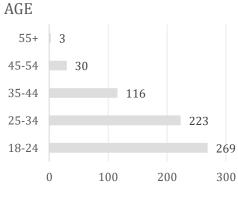
		•	•		
Lo			-	n	_
LU	u	13	ıa		a

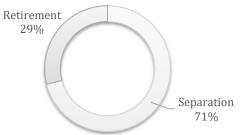
Total Army Records	56,395	
Total Soldiers Entered in LA	1,143	
Total from LA staying in LA	376	Loss of 767 Louisianians
Total Soldiers Transitioned to LA	641	Gain of 265 non-Louisianians

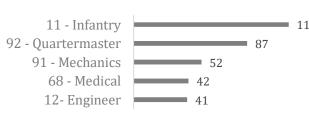
Entered in LA (1,143)	Transitioned from a base in LA	81	Staying in LA	60	
	Fort Polk 81(60/21)		Going to another state		21
	Transitioned from a base NOT in LA	1,062	Going to LA	316	
			Going to another state		746
Did not enter in LA (55,252)	Transitioned from a base in LA	1,239	Staying in LA	160	
			Going to another state		1,079
	Transitioned from a base NOT in LA	54,013	Going to LA	105	
			Going to another state		53,908
			Total to Louisiana	641	
			Total to another state		55,754

INFORMATION ON SOLDIERS TRANSITIONED TO LOUISIANA (641)

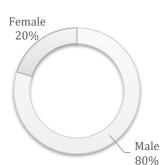








TOP 5 MOS SERIES



FY10

FY11

FY12

FY13

FY14

FY15

FY16

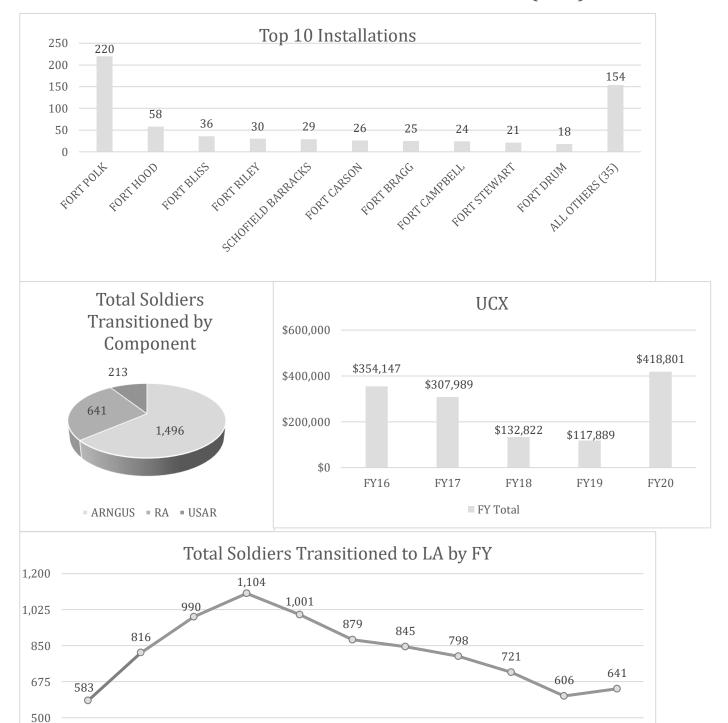
FY17

FY18

FY19

FY20

Information on Soldiers Transitioned to Louisiana (641)

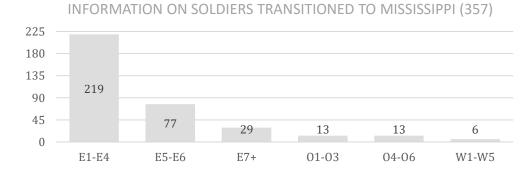


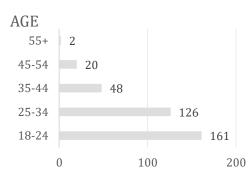
Mississippi

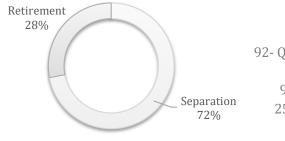
Mississippi

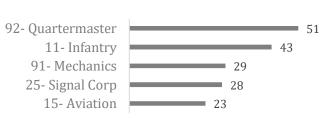
Total Army Records	56,395	
Total Soldiers Entered in MS	316	
Total from MS staying in MS	144	Loss of 172 Mississippians
Total Soldiers Transitioned to MS	357	Gain of 213 non-Mississippians

			·	'	
Entered in MS (316)	Transitioned from a base in MS N/A	0	Staying in MS Going to another state	0	0
	Transitioned from a base NOT in MS	316	Going to MS Going to another state	144	172
Did not enter in MS (56,079)	Transitioned from a base in MS	0	Staying in MS Going to another state	0	0
	Transitioned from a base NOT in MS	56,079	Going to MS Going to another state	213	55,866
			Total to Mississippi	357	
			Total to another state		56,038

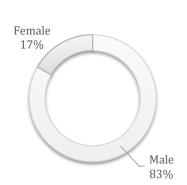




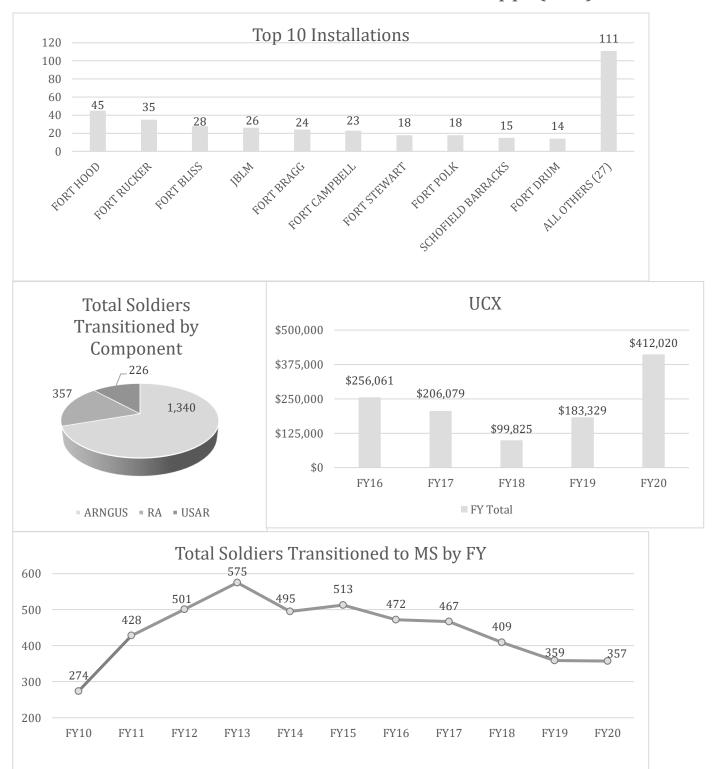




TOP 5 MOS SERIES



Information on Soldiers Transitioned to Mississippi (357)



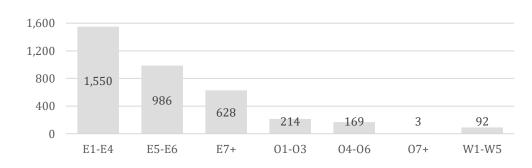
North Carolina

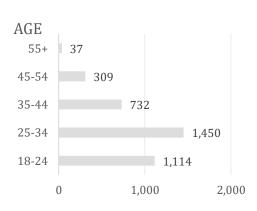
North Carolina

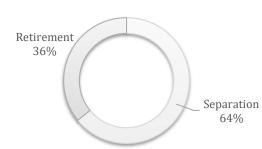
Total Army Records	56,395	
Total Soldiers Entered in NC	2,470	
Total from NC staying in NC	1,382	Loss of 1,088 North Carolinians
Total Soldiers Transitioned to NC	3,642	Gain of 2,260 non-North Carolinians

	-,- :-				
Entered in NC (2,470)	Transitioned from a base in NC	426	Staying in NC	361	
	Fort Bragg 426(361/65)		Going to another state		65
	Transitioned from a base NOT in NC	2,044	Going to NC	1,021	
			Going to another state		1,023
Did not enter in NC (53,925)	Transitioned from a base in NC	4,621	Staying in NC	1,646	
			Going to another state		2,975
	Transitioned from a base NOT in NC	49,304	Going to NC	614	
			Going to another state		48,690
			Total to North Carolina	3,642	
			Total to another state		52,753

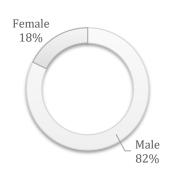
INFORMATION ON SOLDIERS TRANSITIONED TO NORTH CAROLINA (3,642)











3,000 2,500

2,000

2,053

FY10

FY11

FY12

FY13

FY14

FY15

FY16

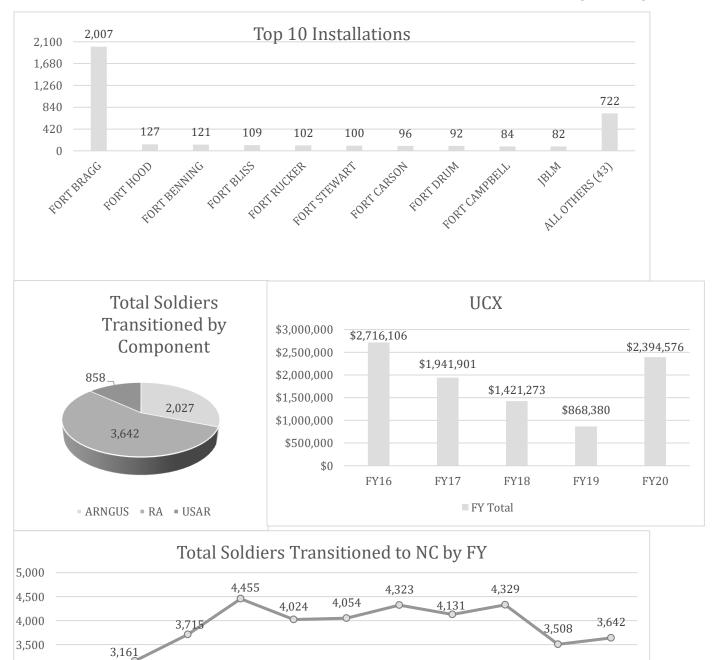
FY17

FY18

FY19

FY20

Information on Soldiers Transitioned to North Carolina (3,642)



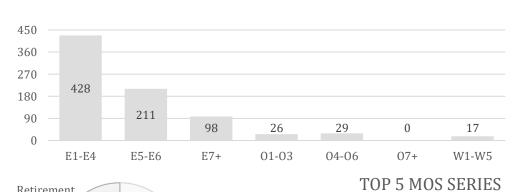
Oklahoma

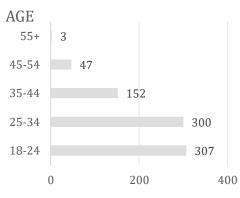
Ok	lah	or	na
----	-----	----	----

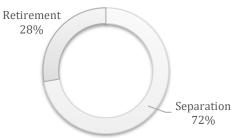
Total Army Records	56,395	
Total Soldiers Entered in OK	931	
Total from OK staying in OK	372	Loss of 559 Oklahomans
Total Soldiers Transitioned to OK	809	Gain of 437 non-Oklahomans


Entered in OK (931)	Transitioned from a base in OK	62	Staying in OK	42	
	Fort Sill 62(42/20)		Going to another state		20
	Transitioned from a base NOT in OK	869	Going to OK	330	
			Going to another state		539
Did not enter in OK (55,464)	Transitioned from a base in OK	995	Staying in OK	259	
			Going to another state		736
	Transitioned from a base NOT in OK	54,469	Going to OK	178	
			Going to another state		54,291
			Total to Oklahoma	809	
			Total to another state		55,586

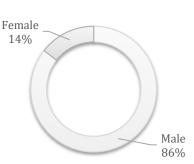
INFORMATION ON SOLDIERS TRANSITIONED TO OKLAHOMA (809)



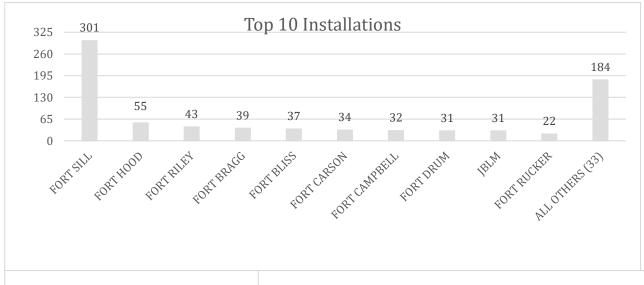


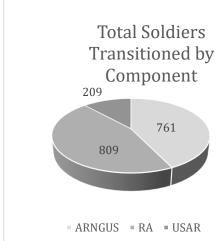


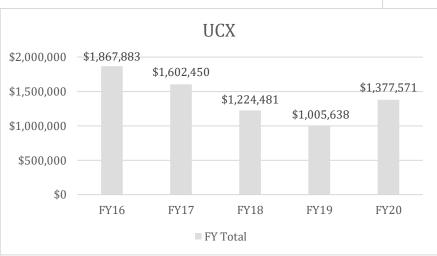


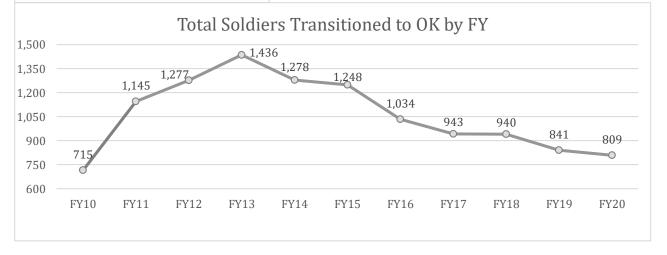


Information on Soldiers Transitioned to Oklahoma (809)









South Carolina

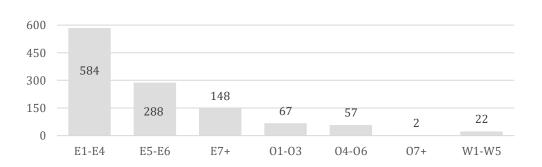
South Carolina

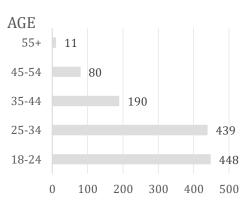
Total Army Records	56,395
Total Soldiers Entered in SC	1,358
Total from SC staying in SC	626
Total Soldiers Transitioned to SC	1,168

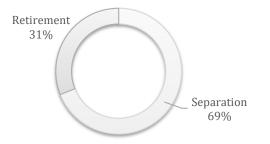
Loss of 732 South Carolinians Gain of 542 non-South Carolinians


Entered in SC (1,358)	Transitioned from a base in SC	47	Staying in SC	30	
	Fort Jackson 47(30/17)		Going to another state		17
	Transitioned from a base NOT in SC	1,311	Going to SC	596	
			Going to another state		715
Did not enter in SC (55,037)	Transitioned from a base in SC	599	Staying in SC	185	
			Going to another state		414
	Transitioned from a base NOT in SC	54,438	Going to SC	357	
			Going to another state		54,081
			Total to South Carolina	1,168	
			Total to another state		55,227

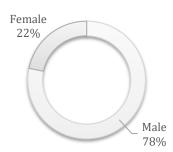
INFORMATION ON SOLDIERS TRANSITIONED TO SOUTH CAROLINA (1,168)



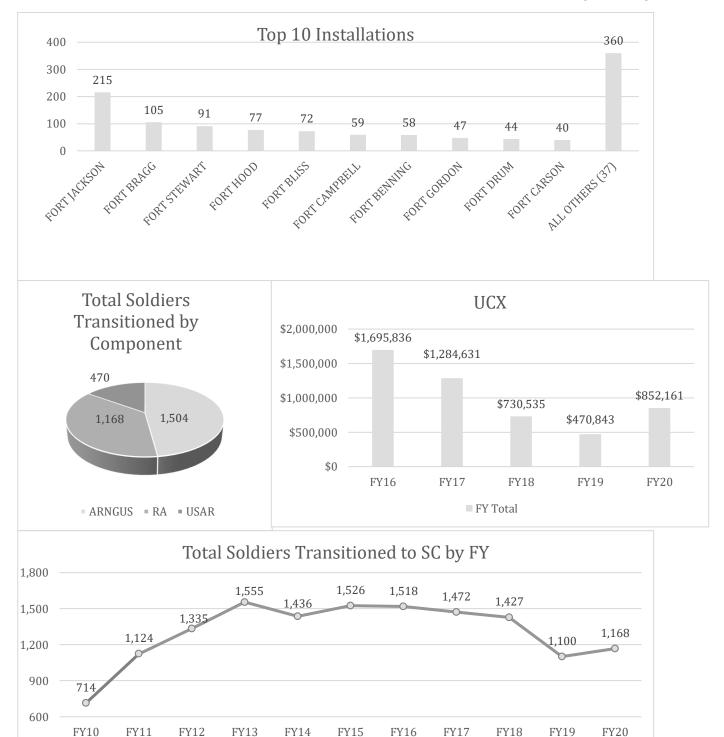








Information on Soldiers Transitioned to South Carolina (1,168)



Texas

Texas Total Army Records Total Soldiers Entered in TX Total from TX staying in TX Total Soldiers Transitioned to TX Entered in TX (5,853)	56,395 5,853 4,143 8,690 Transitioned from a base in TX Fort Bliss 603(509/94) Fort Hood 1,022(963/59) Fort Sam Houston 189(175/14)	Loss of 1,710 Texans Gain of 4,547 non-Texans Staying in TX 1,647 Going to another state 167
	Transitioned from a base NOT in TX 4,039	Going to TX 2,496 Going to another state 1,543
Did not enter in TX (50,542)	Transitioned from a base in TX 8,920 Transitioned from a base NOT in TX 41,622	Staying in TX 3,245 Going to another state 5,675 Going to TX 1,302 Going to another state 40,320 Total to Texas 8,690 Total to another state 47,705
5,000 4,000 3,000 2,000 1,000 0 E1-E4 E5-E6 E7- Retirement 30% Sepa		

4,500

FY10

FY11

FY12

FY13

FY14

FY15

FY16

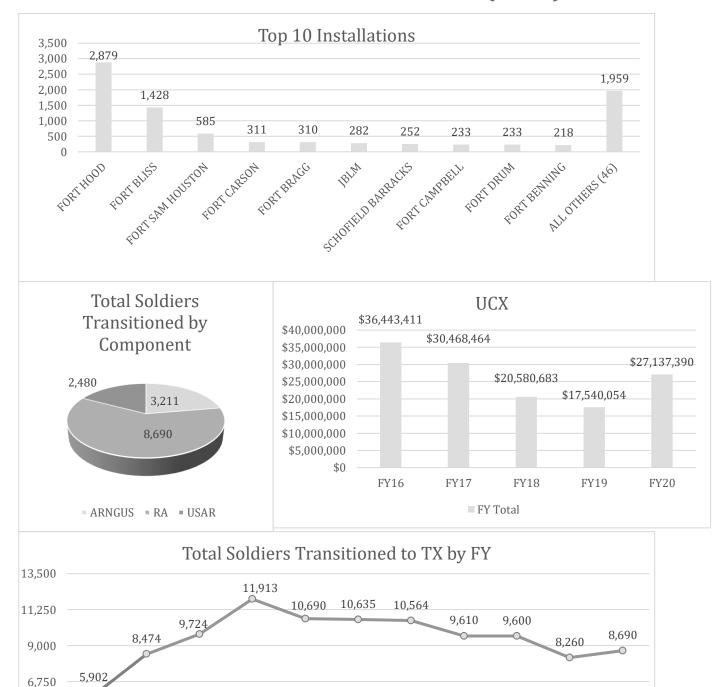
FY17

FY19

FY18

FY20

Information on Soldiers Transitioned to Texas (8,690)



CONTACTS

Contact Information



Tel (703) 545-8242 Tanya.t.wright.ctr@mail.mil

Tel (703) 545-8269 joseph.v.prestigiacomo.ctr@mail.mil

Company Information

U.S. Army Soldier for Life 251 18th Street South, Arlington, VA 22202 Tel (703) 545-2637 Fax (703) 601-1240 soldierforlife.army.mil

