SFL TRANSITION OVERVIEW PACKETNORTHEAST

2021

Transitioning Soldier Overview
Tanya Wright and Joseph Prestigiacomo



TABLE OF CONTENTS

Contents

Introduction	2
Northeast Region	3
Connecticut	
Information on Soldiers Transitioned to Connecticut (277)	6
Maine	7
Information on Soldiers Transitioned to Maine (138)	8
Maryland	9
Information on Soldiers Transitioned to Maryland (1,244)	10
Massachusetts	11
Information on Soldiers Transitioned to Massachusetts (498)	12
New Hampshire	13
Information on Soldiers Transitioned to New Hampshire (178)	14
New Jersey	15
Information on Soldiers Transitioned to New Jersey (575)	16
New York	17
Information on Soldiers Transitioned to New York (1,645)	18
Pennsylvania	19
Information on Soldiers Transitioned to Pennsylvania (1,132)	20
Virginia	21
Information on Soldiers Transitioned to Virginia (2,356)	22
West Virginia	23
Information on Soldiers Transitioned to West Virginia (205)	24
Contact Information	25
Company Information	25

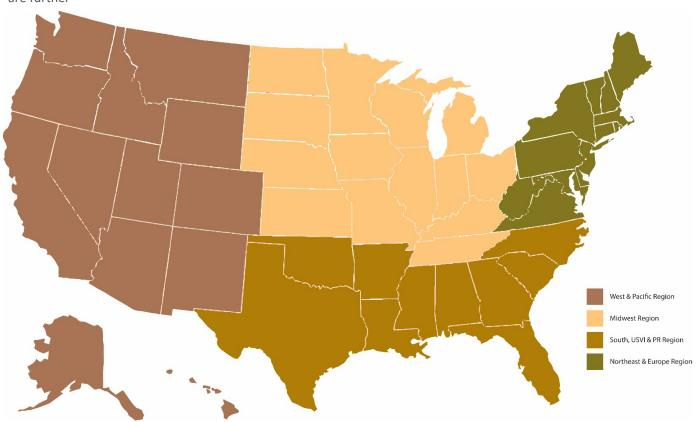
Introduction

SOLDIER FOR LIFE

Every year, roughly 62,000 Soldiers transition out of the Army*. In order to better serve this population, the Soldier for Life Analytics and Research team conducts a thorough investigation on the demographics of those that transitioned back into the civilian population, state by state. While we cannot know with exact certainty the number of Soldiers in our sampling that relocated to, or remained in, these areas, this is currently the best tool we have to speculate about the population and location for post service residency. In addition to assessing where Soldiers planned on residing after service, we simultaneously evaluated where they entered from. Each state overview is broken down by how many Soldiers entered service from that state, how many stated an intent to return/stay in that state, and how many non-state natives planned on making that state their home. The data are further

broken down by those individuals who transitioned from an installation within the state and those who transitioned from another state. Demographics are also provided on the bottom of each page for all Soldiers who planned on going to or staying in the state. All data presented in the following analysis is derived strictly from transitioned Soldiers' DD-214s, which is populated from the Army's TRANSPROC system. Data pulled spans the 2021 fiscal year (FY21).

It is important to note that this review may not include all states if there is a low sample size and less than 100 soldiers that transitioned to that state.



^{*}Transition data only includes Soldiers within the Army's Active component and does account for National Guard or Reservists.

Northeast Region

Contact Information:

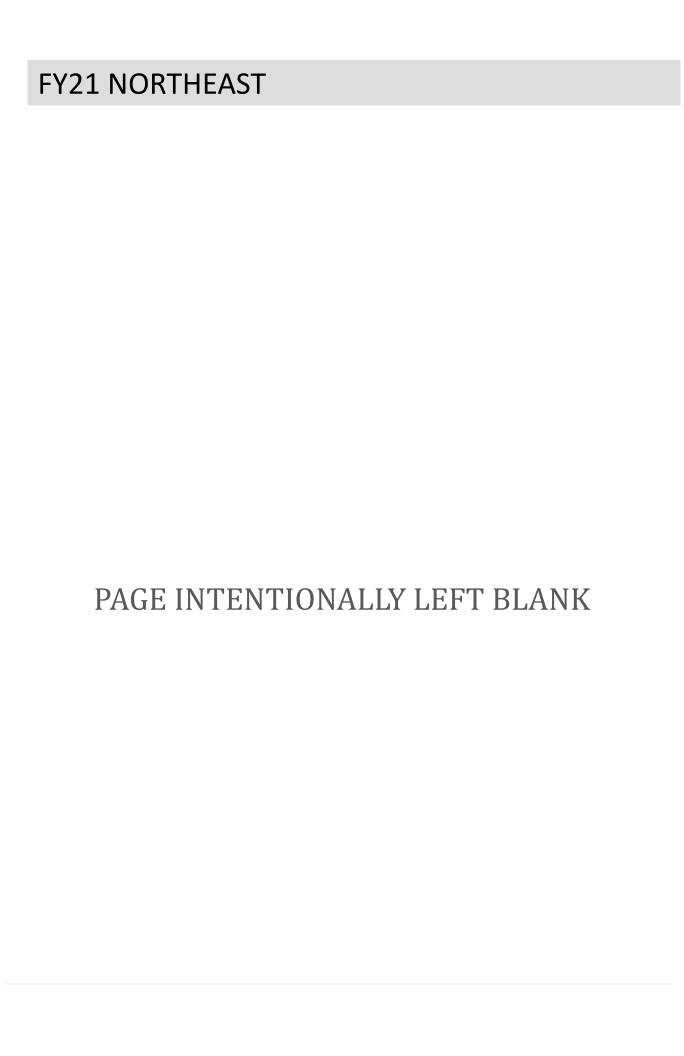
LTC Keith Wilson

keith.w.wilson8.mil@army.mil

MSG Shalandria Edwards

shalandria.y.edwards.mil@army.mil



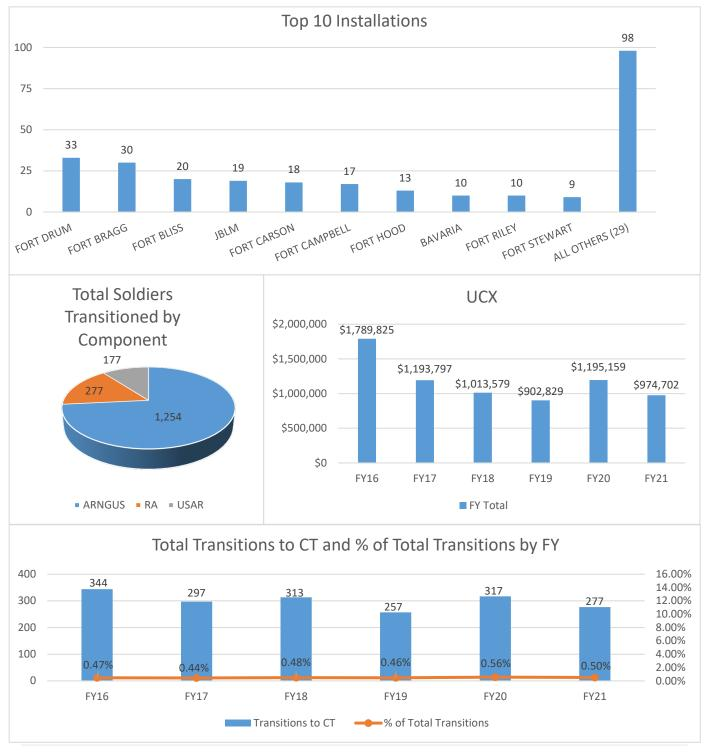


Connecticut

Total So Total fro	my Record oldiers Ente om CT Stay	ered in CT			55,24 1 27	5 7	Loss of 8 Connecticuters Gain of 270 non- Connecticuters		
Entered	l in CT (15)		Transitione N/A	ed from a ba	ase in CT	0	Staying in CT Going to another state	0	0
			Transitione	ed from a ba	ase NOT in CT	15	Going to CT Going to another state	7	8
Did not enter in CT (55,232)			Transitione	ed from a ba	ase in CT	0	Staying in CT Going to another state	0	0
Transitioned fro			ioned from a base NOT in CT 55,232 G			Going to CT	270		
							Going to another state Total to Connecticut Total to another state	277	54,962 54,970
150 100	INFORM	ATION ON SOL	DIERS TRANS	SITIONED ⁻	TO CONNECT	ICUT (277)	AGE 55+ 1 45-54 4 35-44 25		
50	137	79					25-34		138
0			12	39	6	4	17-24		109
	E1-E4	E5-E6	E7+	01-03	04-06	W1-W5	0 50	100	150
	Retirement 12%	Separ 88	ation	11- In 2- Quarterr 19-7 91- Mec 13- Field Ar	fantry master Armor hanics	26 20 18	RIES Female 12%		Male 88%

Page | **5**

Information on Soldiers Transitioned to Connecticut (277)



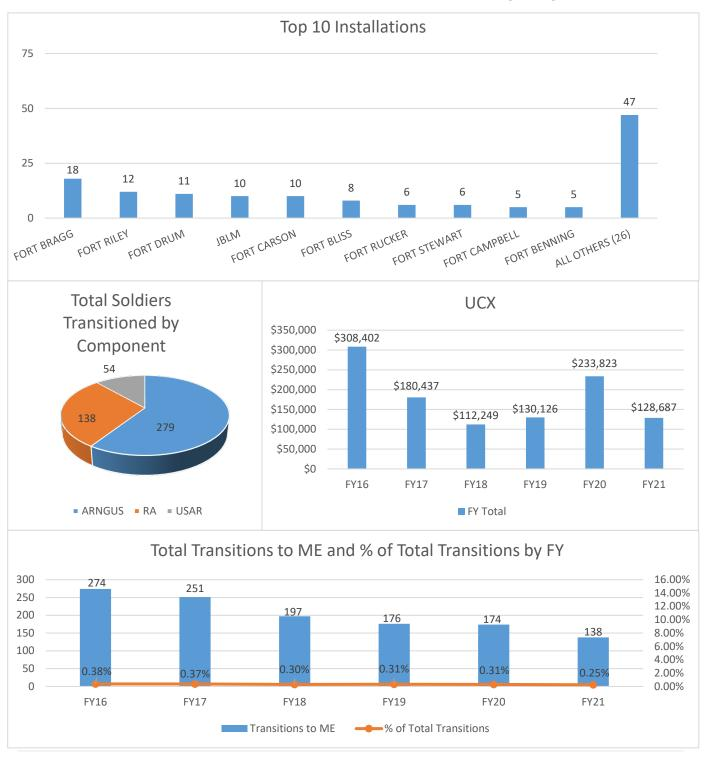
Page | 6

Maine

MaineTotal Army Records55,247Total Soldiers Entered in ME442Total from ME Staying in ME104Total Soldiers Transitioned to ME138								Loss of 338 Mainers Gain of 34 non-Mainers		
Entered	l in ME (44	12)		Transitio N/A	ned from a b	ase in ME	0	Staying in ME Going to another state	0	0
				Transitioned from a base NOT in ME 4			442	Going to ME Going to another state	104	338
Did not	Did not enter in ME (54,805)				Transitioned from a base in ME Transitioned from a base NOT in ME			Staying in ME Going to another state Going to ME Going to another state Total to Maine Total to another state		0 54,771 55,109
75 -	INFORM	ATION	ON SOL	DIERS TRA	NSITIONED ⁻	TO MAINE (138	3)	AGE 55+ 1 45-54 7		
50 - 25 -	69		36	12	12	7	2	35-44 17 25-34		48
0 -	E1-E4	ES	5-E6	E7+	01-03	04-06	W1-W5	0 25	5(65
Rei	tirement 20%	S	separation 80%	13	11- Infan 91- Mechan 3- Field Artill 68- Medi 25- Sig	ery ical	16 12	33 Fema 99%		Male 91%

Page | 7

Information on Soldiers Transitioned to Maine (138)



Page | 8

Maryland

Maryland **Total Army Records** 55,247 Total Soldiers Entered in MD 1,340 Total from MD Staying in MD 464 Loss of 876 Marylanders **Total Soldiers Transitioned to MD** 1,244 Gain of 780 non-Marylanders Entered in MD (1,340) Transitioned from a base in MD Staying in MD 54 Fort Meade 36(33/3) Going to another state 12 Aberdeen Proving Ground 4(2/2) Walter Reed 23(17/6) Fort Detrick 3(2/1) Transitioned from a base NOT in MD 410 1,274 Going to MD Going to another state 864 Did not enter in MD (53,907) Transitioned from a base in MD 832 Staying in MD 411 421 Going to another state Transitioned from a base NOT in MD 53,075 Going to MD 369 Going to another state 52,706 **Total to Maryland** 1,244 Total to another state 54,003 **AGE** INFORMATION ON SOLDIERS TRANSITIONED TO MARYLAND (1,244) 55+ 29 500 45-54 123 400 35-44 295 300 430 377 200 25-34 515 100 181 122 39 3 17-24 282 92 0 E1-E4 E5-E6 E7+ 01-03 04-06 07+W1-W5 0 200 400 600 Female Retirement **TOP 5 MOS SERIES** 22% 33% 35-Intelligence 249 25-Signal 11- Infantry 127

Page | 9

Male

78%

The above table and charts contain data extracted from the annual TRANSPROC report and is filtered to show Active Component Soldiers receiving either an Honorable or an Other than Honorable General Discharge. Some of the data in the above charts contain blank fields and may not reflect the total number of Soldiers transitioned to the state.

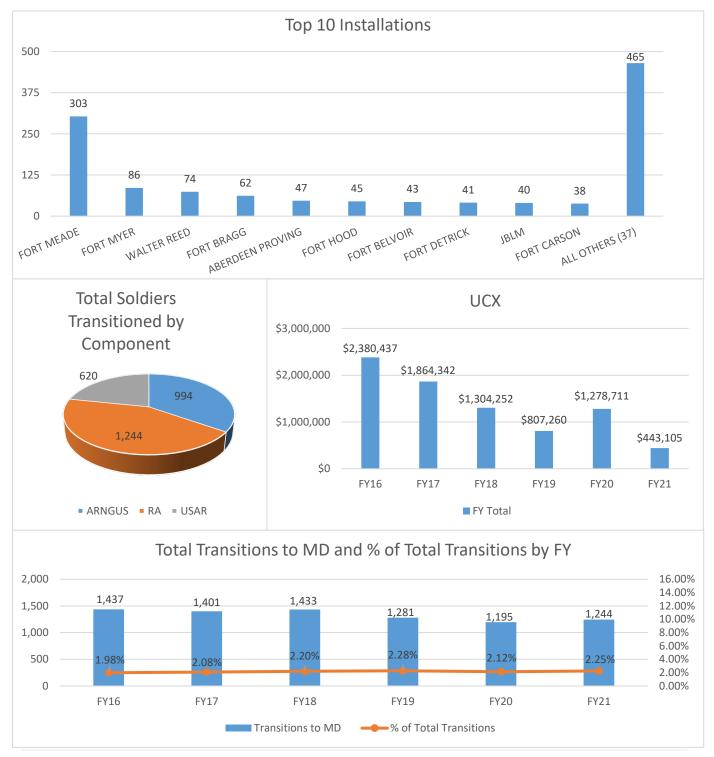
68- Medical

92- Quartermaster

Separation

67%

Information on Soldiers Transitioned to Maryland (1,244)



Page | 10

Massachusetts

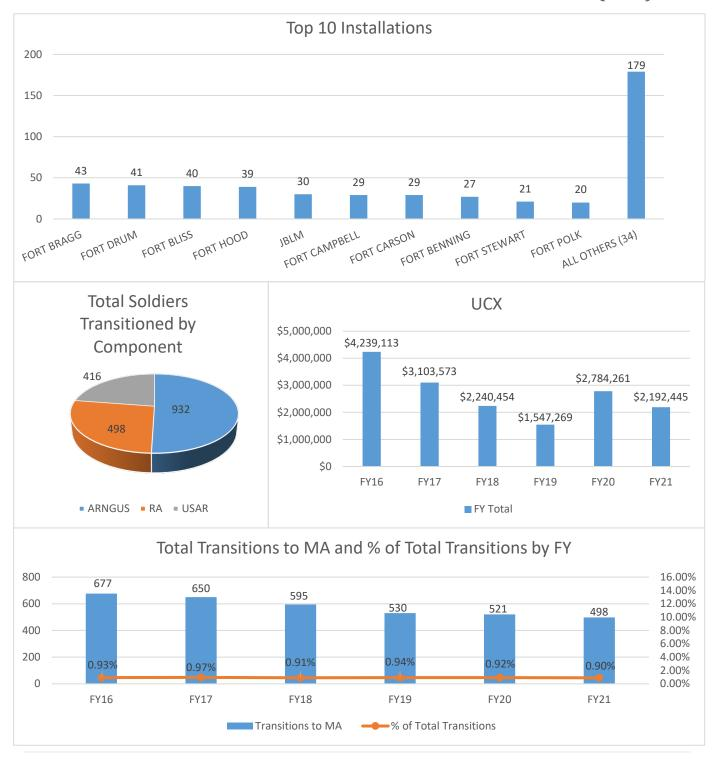
88%

Total from Total Sold	y Records liers Entered n MA Stayin liers Transit	ig in MA ioned to MA			55,247 1,036 310 498		Loss of 726 Massachusettsans Gain of 188 non-Massachusettsans			
Entered in	n MA (1,036	5)	Transitioned from a base in MA N/A			0	Staying in MA Going to another state	0	0	
			Transitioned from a base NOT in MA			1,036	Going to MA Going to another state	310	726	
Did not er	Did not enter in MA (54,211)			from a base	e in MA	0	Staying in MA Going to another state	0	0	
			Transitioned	from a base	e NOT in MA	54,211	Going to MA Going to another state	188	54,023	
							Total to Massachusetts	498		
							Total to another state		54,749	
	INFORMAT	ION ON SOL	DIERS TRANS	SITIONED TO) MASSACHU	JSETTS (4	198) AGE 55+ 2			
300							45-54 8			
200	231						35-44 33			
100		166					25-34		267	
0			12	76	12	1	17-24	188		
	E1-E4	E5-E6	E7+	01-03	04-06	W1-W5	0 100	200	300	
	ement 2%	Separation	13- Fie 12	1- Infantry eld Artillery 2- Engineer Mechanics 19- Armor	ΓΟΡ 5 MOS 4 4 40 37	.5 3	Female 7%	Male		

Page | **11**

93%

Information on Soldiers Transitioned to Massachusetts (498)



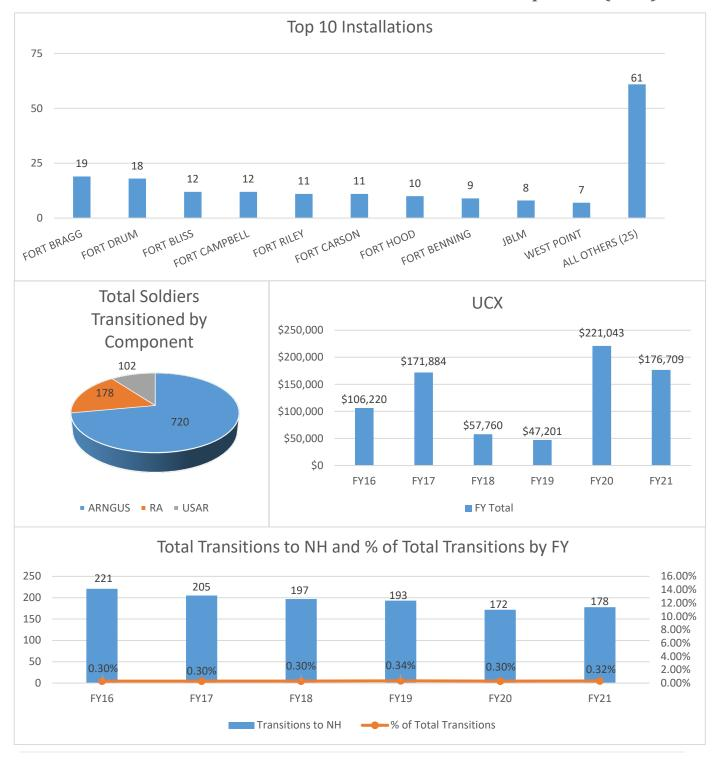
Page | 12

New Hampshire

New Hampshire Total Army Records Total Soldiers Entered in NH Total from NH Staying in NH Total Soldiers Transitioned to			55,247 21 8				Loss of 13 New Hampshirites					
NH					178		Gain of	170 nor	ı-New	/ Hamp	shirites	
Entered in NH (21)			Transitioned from a base in NH NA					Staying in NH Going to another sta		te	0	0
Did not enter in NH (55,226)		Tı	ransitioned from a	base NOT	in NH	21	Going t	to NH to anothe	er sta	te	8	13
			Transitioned from a base in NH				Staying in NH Going to another state Going to NH Going to another state Total to New Hampshire		te		0	
			Transitioned from a base NOT in NH			55,226				170 178	55,056	
							Total to	o anothe	r stat	e		55,069
100 — 75 —	DRMATION ON	SOL	DIERS TRANSITIC	ONED TO N	IEW HA	MPSHIRE	E (178)	AGE 55+ 45-54 35-44	2 6	1.4		
50 —								33-44		14		
25 — 0 —		46	5	23	12		2	25-34 17-24				75
	E1-E4 E	5-E6	E7+	01-03	04-0	6 W	1-W5		0	25	50	75 100
Retirement 17%	Separat 83%	on	1 91- M 12-	T Infantry 9- Armor Iechanics Engineer Artillery	OP 5 N	19 18 15 0	RIES 41			Female 12%		Male 88%

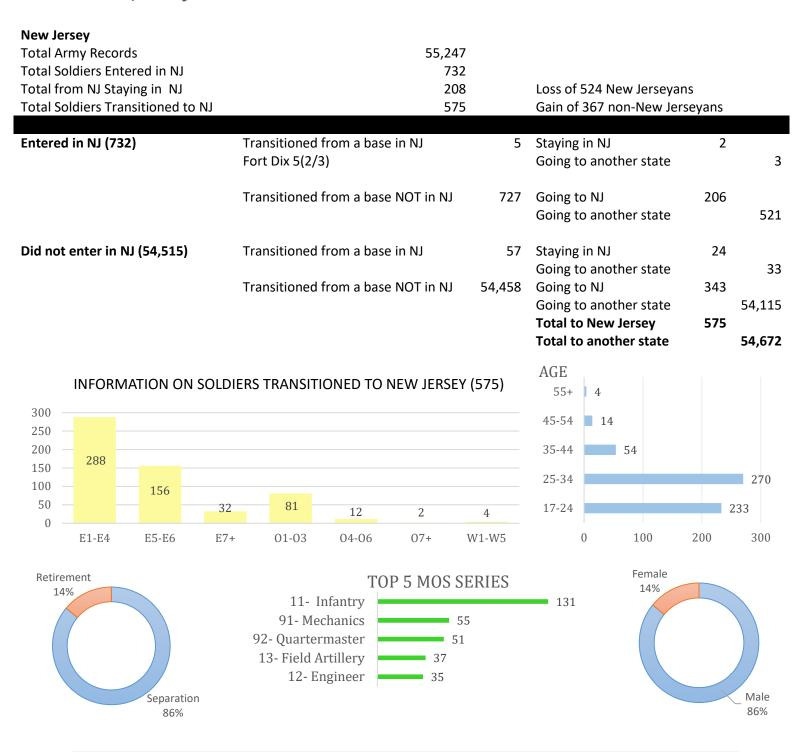
Page | **13**

Information on Soldiers Transitioned to New Hampshire (178)



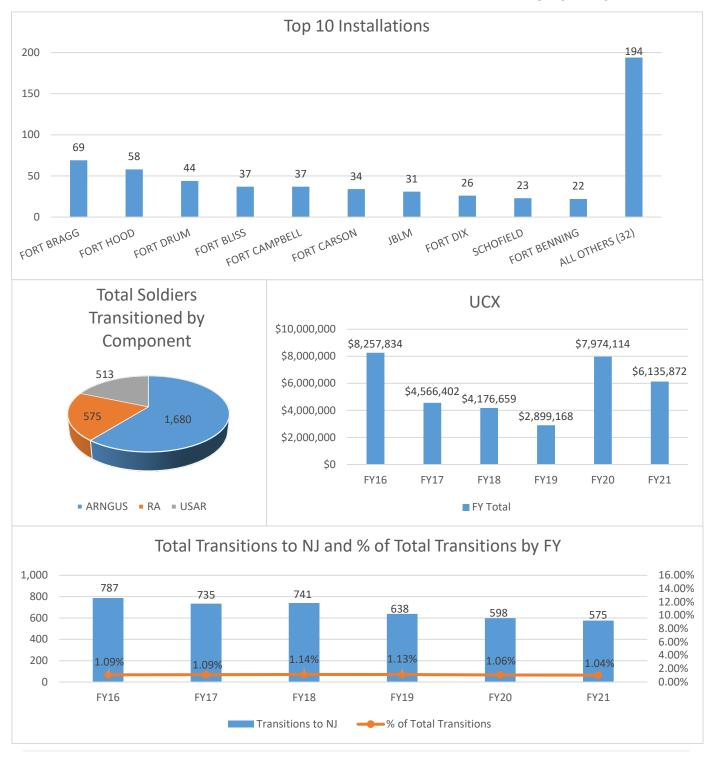
Page | 14

New Jersey



Page | 15

Information on Soldiers Transitioned to New Jersey (575)



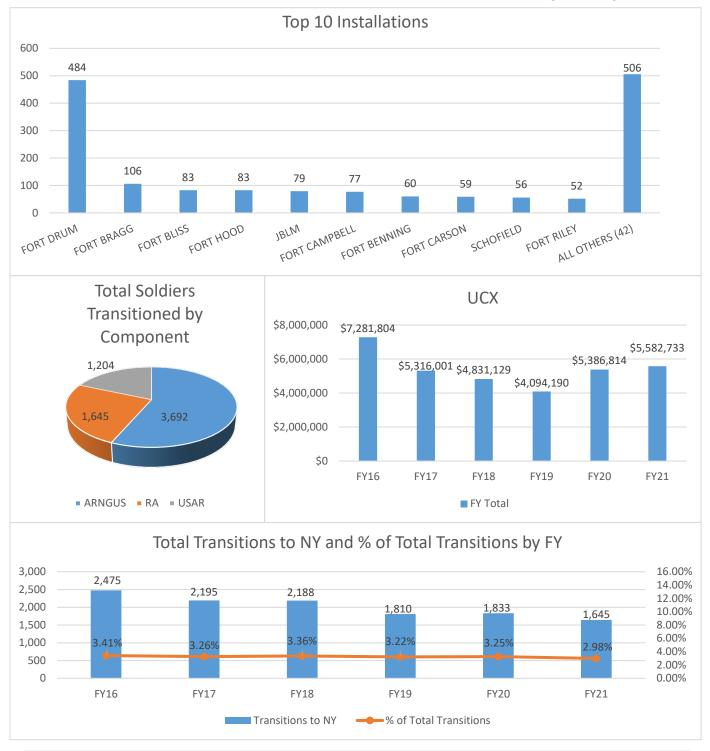
Page | 16

New York

Total from Total Sold	y Records iers Entere n NY Stayin iers Transi	g in NY tioned to NY				55,247 3,557 1,114 1,645		Gain of 531	13 New Yorke non-New Yo	orkers	
Entered ir	n NY (3,557	7)	Fort Dr	ioned fron um 288(20 oint 55(19		Υ	343	Staying in N Going to ar		226	117
			Transit	ioned fron	n a base NO	Γ in NY	3,214	Going to N' Going to ar		888	2,326
Did not er	nter in NY	(51,690)	Transit	ioned fron	n a base in N	Υ	2,207	Staying in N Going to an		306	1,901
			Transit	ioned fron	n a base NO	Γ in NY	49,483	Going to N	1	225	49,258
								Going to an Total to Ne Total to an	w York	1,645	53,602
IN 1100 -	FORMATI	ON ON SOLI	DIERS TR	ANSITION	IED TO NEV	V YORK (1,645)	AGE 55+ 45-54	11 50		
660	849							35-44	193		
220 0		492	116	129	40	1	18	25-34		601	790
0	E1-E4	E5-E6	E7+	01-03	04-06	07+	W1-W	5	0	500	1000
Retirer 199		Separation 81%		11- Inf Quarterm 91- Mech 3- Field Art 68- Mo	fantry laster lanics lillery	5 MOS S	176 35	333	Female 15%		Male 85%

Page | **17**

Information on Soldiers Transitioned to New York (1,645)

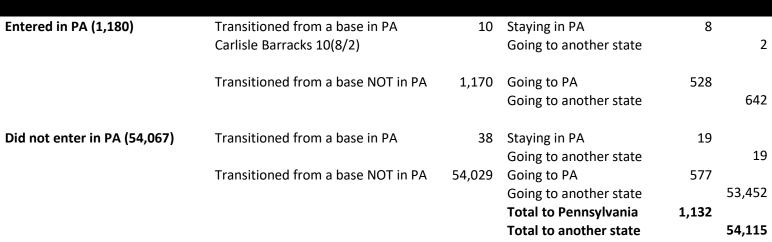


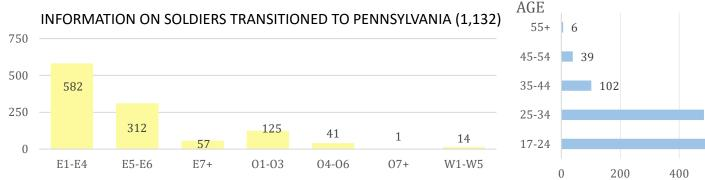
Page | 18

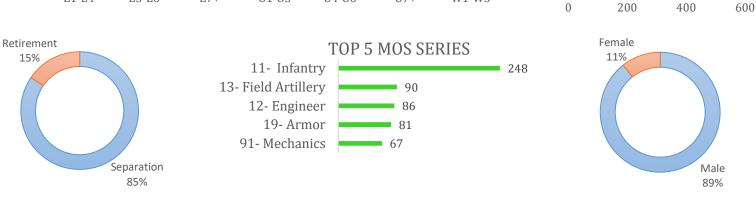
Pennsylvania

Pennsylvania			
	D = =	 ه، دا،	:.

Total Army Records	55,247	
Total Soldiers Entered in PA	1,180	
Total from PA Staying in PA	536	Loss of 644 Pennsylvanians
Total Soldiers Transitioned to PA	1,132	Gain of 596 non-Pennsylvanians





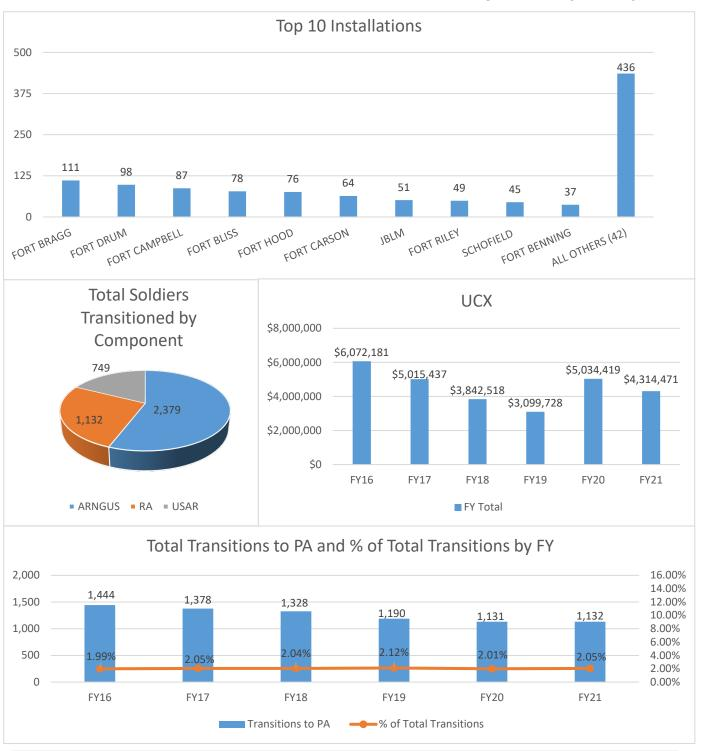


Page | 19

484

501

Information on Soldiers Transitioned to Pennsylvania (1,132)



Page | 20

Virginia

Virginia **Total Army Records** 55,247 Total Soldiers Entered in VA 1,532 Total from VA Staying in VA 687 Loss of 845 Virginians Total Soldiers Transitioned to VA 2,356 Gain of 1,669 non-Virginians Transitioned from a base in VA Staying in VA Entered in VA (1,532) 164 136 Fort Myer 41(30/11) Going to another state 28 Fort Eustis 46(40/6) Fort Belvoir 47(39/8) Fort Lee 30(27/3) Transitioned from a base NOT in VA 1,368 Going to VA 551 817 Going to another state Did not enter in VA (53,715) Transitioned from a base in VA 853 2.111 Staying in VA Going to another state 1,258 Transitioned from a base NOT in VA 816 51,604 Going to VA 50,788 Going to another state **Total to Virginia** 2,356 Total to another state 52,891 **AGE** INFORMATION ON SOLDIERS TRANSITIONED TO VIRGINIA (2,356) 55+ 38 850 45-54 380 680 35-44 510 717 634 340 25-34 859 361 363 170 70 17-24 546 197 14 0 0 500 1000 E1-E4 E7+ 01-03 04-06 07+ E5-E6 W1-W5 Female TOP 5 MOS SERIES 19% Retirement 11- Infantry 39% 92- Quartermaster 25-Signal 88- Transportation 158

Page | ZI

Male

81%

The above table and charts contain data extracted from the annual TRANSPROC report and is filtered to show Active Component Soldiers receiving either an Honorable or an Other than Honorable General Discharge. Some of the data in the above charts contain blank fields and may not reflect the total number of Soldiers transitioned to the state.

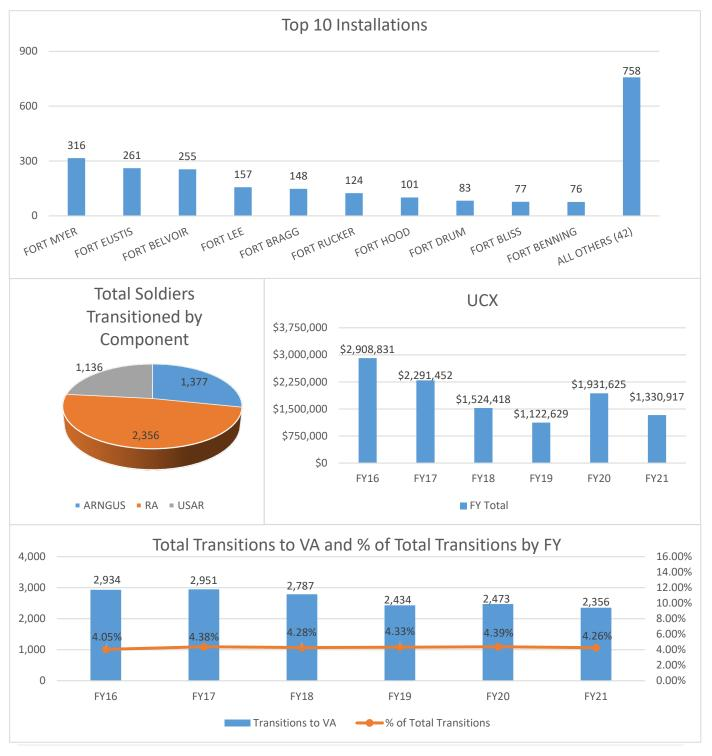
154

91- Mechanics

Separation

61%

Information on Soldiers Transitioned to Virginia (2,356)



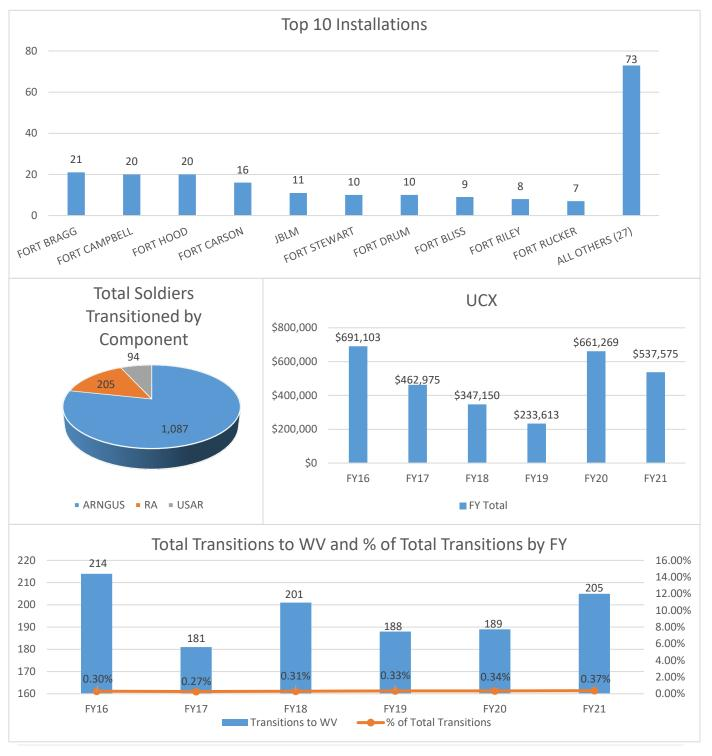
Page | 22

West Virginia

West Virginia Total Army Records Total Soldiers Entered in WV Total from WV Staying in WV Total Soldiers Transitioned to WV Entered in WV (306)	55,247 306 74 205 Transitioned from a base in WV N/A	Loss of 232 West Virginians Gain of 131 non-West Virginians 0 Staying in WV 0 Going to another state 0
	Transitioned from a base NOT in WV 3	Going to WV 74 Going to another state 232
Did not enter in WV (54,941)	Transitioned from a base in WV Transitioned from a base NOT in WV 54,9	0 Staying in WV 0 Going to another state 0 941 Going to WV 131 Going to another state 54,810 Total to West Virginia 205 Total to another state 55,042
100 - 109 50 - 54 - 0 E1-E4 E5-E6	15 11 12 4 E7+ 01-03 04-06 W1-W	45-54 9 35-44 24 25-34 67 17-24 104
Retirement 19% Separation 81%	TOP 5 MOS SEF 11- Infantry 13- Field Artillery 91- Mechanics 19- Armor 15- Aviation 12	Female 8% Male 92%

Page | **23**

Information on Soldiers Transitioned to West Virginia (205)



Page | 24

CONTACTS

Contact Information



Tel (703) 545-8242 Tanya.t.wright.ctr@army.mil

Tel (703) 545-8269 joseph.prestigiacomo4.ctr@army.mil

Company Information

U.S. Army Soldier for Life 251 18th Street South, Arlington, VA 22202 Tel (703) 545-2637 Fax (703) 601-1240 soldierforlife.army.mil

