SFL TRANSITION OVERVIEW PACKET MIDWEST

2021

Transitioning Soldier Overview
Tanya Wright, Joseph Prestigiacomo



TABLE OF CONTENTS

Contents

Introduction	3
Midwestern Region	4
Illinois	5
Information on Soldiers Transitioned to Illinois (1,079)	7
Indiana	8
Information on Soldiers Transitioned to Indiana (807)	9
Iowa	10
Information on Soldiers Transitioned to Iowa (224)	11
Kansas	12
Information on Soldiers Transitioned to Kansas (850)	13
Kentucky	14
Information on Soldiers Transitioned to Kentucky (881)	15
Michigan	16
Information on Soldiers Transitioned to Michigan (826)	17
Minnesota	18
Information on Soldiers Transitioned to Minnesota (332)	19
Missouri	20
Information on Soldiers Transitioned to Missouri (942)	21
Nebraska	22
Information on Soldiers Transitioned to Nebraska (180)	23
Ohio	24
Information on Soldiers Transitioned to Ohio (1,223)	25
Tennessee	26
Information on Soldiers Transitioned to Tennessee (2,119)	27
Wisconsin	28
Information on Soldiers Transitioned to Wisconsin (511)	29

TABLE OF CONTENTS

Contact Information	_30
Company Information	_30

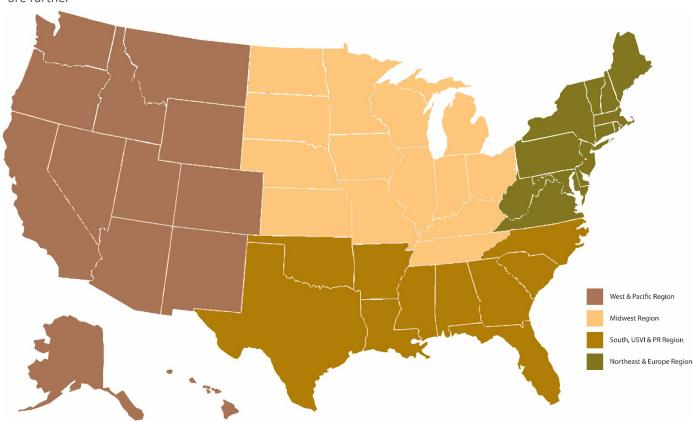
Introduction

SOLDIER FOR LIFE

Every year, roughly 62,000 Soldiers transition out of the Army*. In order to better serve this population, the Soldier for Life Analytics and Research team conducts a thorough investigation on the demographics of those that transitioned back into the civilian population, state by state. While we cannot know with exact certainty the number of Soldiers in our sampling that relocated to, or remained in, these areas, this is currently the best tool we have to speculate about the population and location for post service residency. In addition to assessing where Soldiers planned on residing after service, we simultaneously evaluated where they entered from. Each state overview is broken down by how many Soldiers entered service from that state, how many stated an intent to return/stay in that state, and how many non-state natives planned on mlLing that state their home. The data are further

broken down by those individuals who transitioned from an installation within the state and those who transitioned from another state. Demographics are also provided on the bottom of each page for all Soldiers who planned on going to or staying in the state. All data presented in the following analysis is derived strictly from transitioned Soldiers' DD-214s, which is populated from the Army's TRANSPROC system. Data pulled spans the 2021 fiscal year (FY21).

It is important to note that this review may not include all states if there is a low sample size and less than 100 soldiers that transitioned to that state.

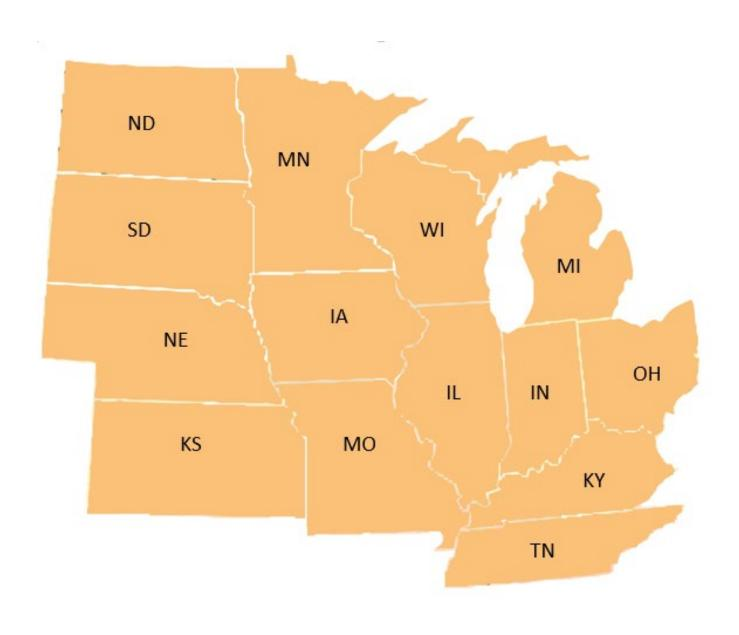


^{*}Transition data only includes Soldiers within the Army's Active component and does account for National Guard or Reservists.

Midwestern Region

Contact Information: LTC Joshua Ginn

joshua.s.ginn..mil@army.mil

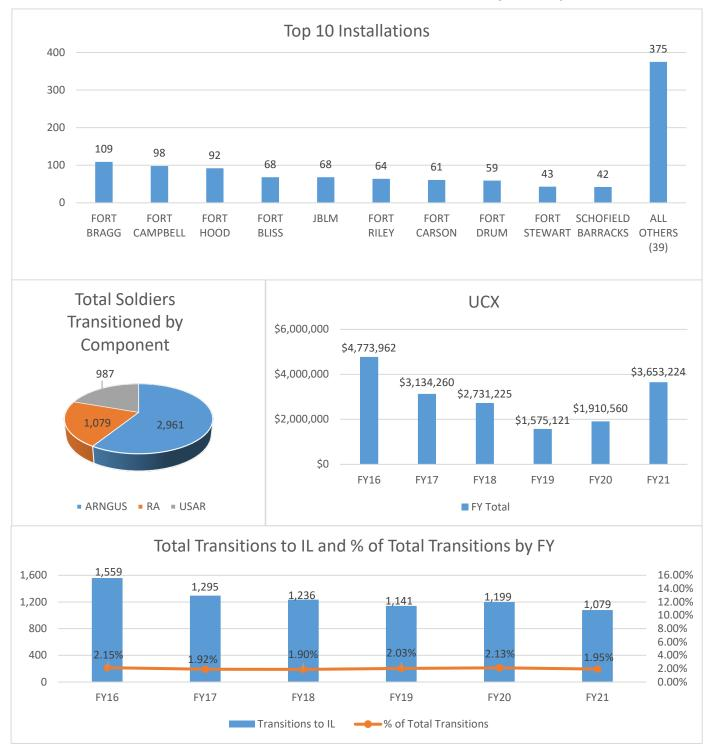


PAGE INTENTIONALLY LEFT BLANK

Illinois

Illinois Total Army Records Total Soldiers Entere Total from IL staying Total Soldiers Transit	in IL	_		5	55,247 1,107 502 1,079		Loss of 605 Illino Gain of 402 non-			
Entered in IL (1,107)		Transitio N/A	oned from	a base in IL		0	Staying in IL Going to anothe	r state	0	0
		Transitio	oned from	a base NOT	in IL	1,107	Going to IL Going to anothe	r state	502	605
Did not enter in IL (5	4,104)	Transitio	ned from	a base in IL		0	Staying in IL Going to anothe	r state	0	0
		Transitio	oned from	a base NOT	in IL	54,140	Going to anothe Going to anothe Total to Illinois		577 1,079	53,563
							Total to another	state		54,168
INFORMATION	ON SOLD	IERS TRA	NSITION	ED TO ILLIN	IOIS (1,0)79)	AGE 55+ 45-54	2 21		
520 —							35-44	96		
390 — 603							25-34			436
130 — —	322	50	78	21	1	4	17-24			524
0 E1-E4	E5-E6	E7+	01-03	04-06	07+	W1-W	5	0 200	400	600
Retirement 14%					TOP 5	MOS SE	ERIES	Female 19%		
	Si	eparation 86%	91 13 - F	11 - Infantry - Mechanics ield Artillery aartermastes 68 - Medica	s y r	98 77 77 75	241			Male 81%

Information on Soldiers Transitioned to Illinois (1,079)

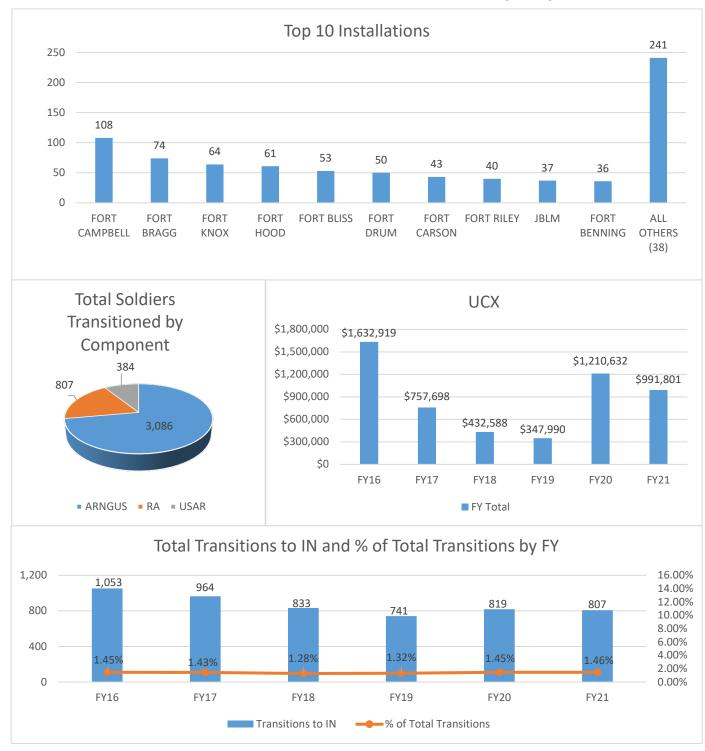


Indiana

Indiana

Total Army Records				55,247				
Total Soldiers Entere				757		Lass of 222 Indianana		
Total from IL staying Total Soldiers Transit		N I		435 807		Loss of 322 Indianans Gain of 372 non-Indiana		
Total Soldiers Transit	tioned to i	IN		807		Gain of 372 non-indiana	IIS	
Entered in IN (807)		Transitione N/A	d from a base	in IN	0	Staying in IN Going to another state	0	0
		Transitione	d from a base	NOT in IN	757	Going to IN Going to another state	435	322
Did not enter in IN (54,490)	Transitione	d from a base	in IN	0	Staying in IN Going to another state	0	0
		Transitione	d from a base	NOT in IN	54,490	Going to IN Going to another state	372	54,118
						Total to Indiana Total to another state	807	54,440
INFORMATION	ON SOLE	DIERS TRANS	ITIONED TO I	NDIANA (80	07)	AGE 55+ 4		
450						45-54 31		
300 —						35-44	82	
447								222
150 —	24.5	76				25-34		320
	217		42	16	9	18-24		370
0 — E1-E4	E5-E6	E7+	01-03	04-06	W1-W5		0 200 : Female	300 400
Retirement 18%				TOP 5	MOS SE	ERIES	7%	
		Separation 82%	11 - Infa 19 - A 91 - Mecl 13 - Field Arti 92 - Quarterm	rmor nanic illery	80 61 59 58	191		Male 93%

Information on Soldiers Transitioned to Indiana (807)

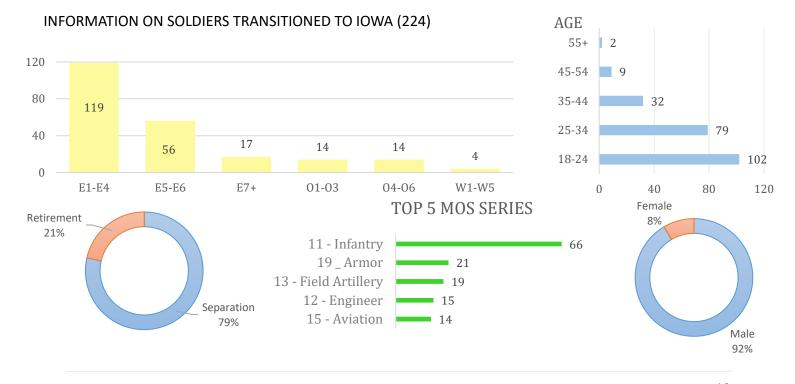


Iowa

lowa	
Total Army Records	55,247
Total Soldiers Entered in IA	283

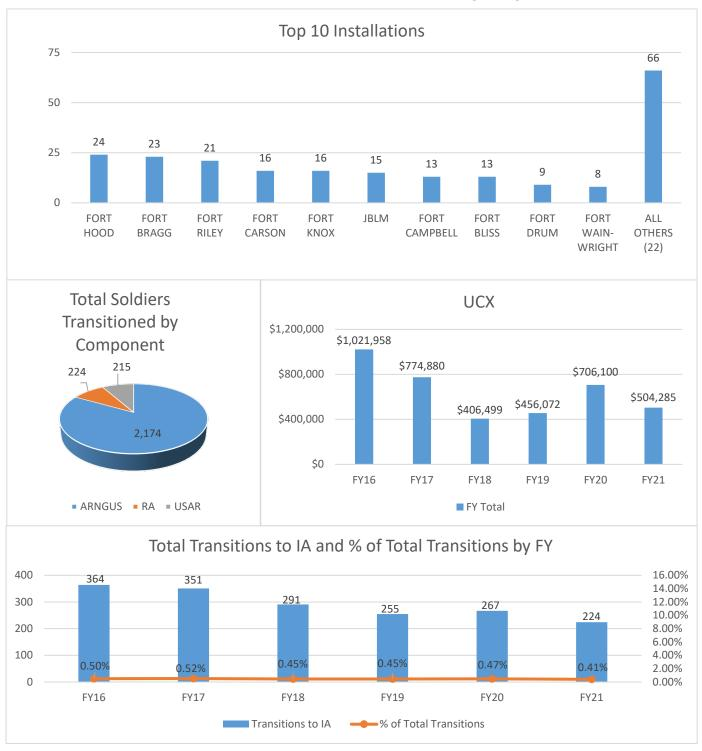
Total from IA staying in IA 129 Loss of 154 Iowans
Total Soldiers Transitioned to IA 224 Gain of 95 non-Iowans

Entered in IA (224)	Transitioned from a base in IA N/A	0	Staying in IA Going to another state	0	0
	Transitioned from a base NOT in IA	283	Going to IA Going to another state	129	154
Did not enter in IA (54,964)	Transitioned from a base in IA	0	Staying in IA Going to another state	0	0
	Transitioned from a base NOT in IA	54,964	Going to IA Going to another state	95	54,869
			Total to lowa Total to another state	224	55,023



10

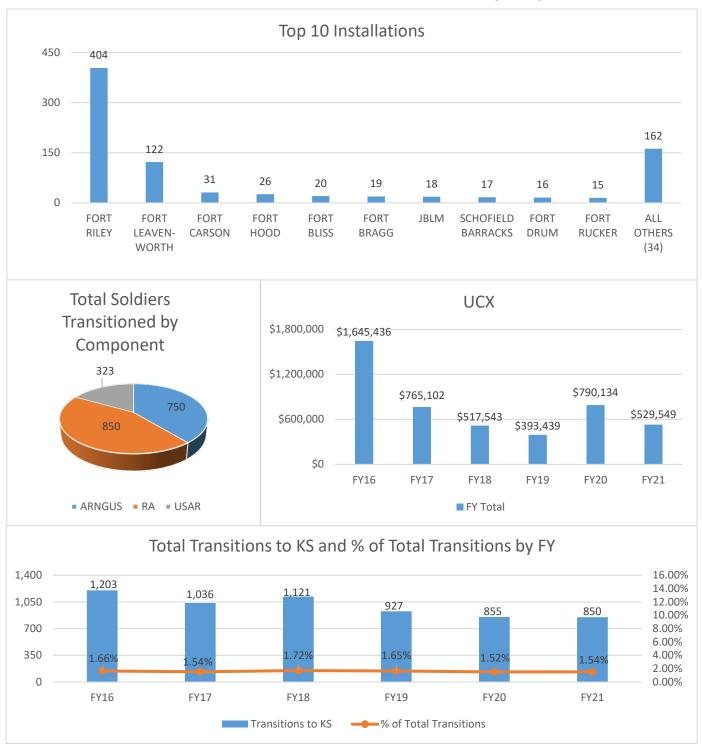
Information on Soldiers Transitioned to Iowa (224)



Kansas

Kansas Total Army Records Total Soldiers Entered in KS Total from KS staying in KS Total Soldiers Transitioned to Entered in KS (93)	55,247 93 27 KS 850 Transitioned from a base in KS Fort Riley 13(5/8) Fort Leavenworth 5(3/2)	18	Loss of 66 Kansans Gain of 823 non- Kansans Staying in KS Going to another state	8 10
	Transitioned from a base NOT in KS		Going to KS Going to another state	19 56
Did not enter in KS (55,154)	Transitioned from a base in KS Transitioned from a base NOT in KS	52,552	Staying in KS Going to another state Going to KS Going to another state Total to Kansas Total to another state	518 2,084 305 52,247 850 54,397
	DIERS TRANSITIONED TO KANSAS (85	50)	AGE 55+ 8	
350 300 250 200 329 150 100 50 0 E1-E4 E5-E6	114 97 46 E7+ 01-03 04-06	25 W1-W5	45-54 96 35-44 25-34 17-24	214 285 247 50 200 250 300 350
Retirement 32%		5 MOS SEI	- 1	Male 79%

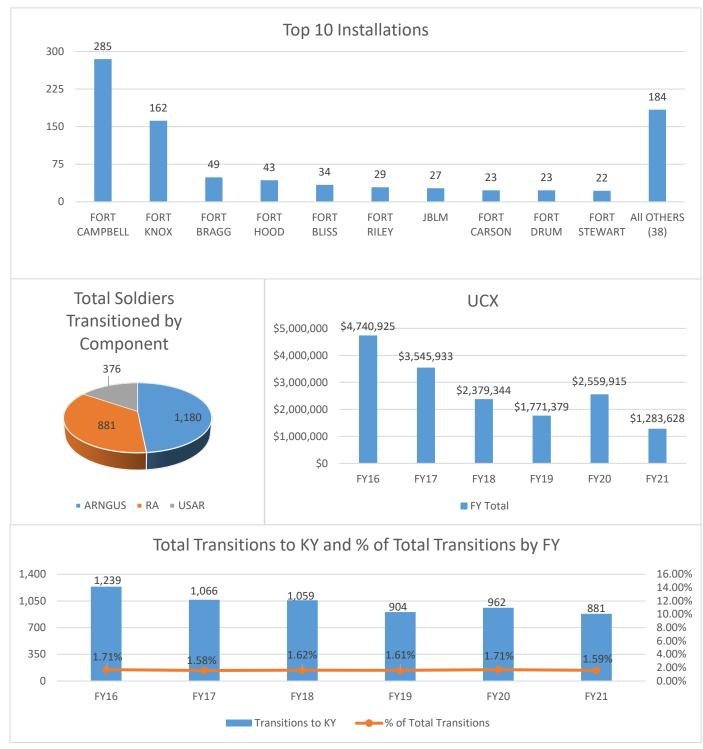
Information on Soldiers Transitioned to Kansas (850)



Kentucky

Total fror	ny Record diers Ente n KY stay	ered in KY	ΚΥ		55,247 594 163 881		Loss of 431 Kentuckians Gain of 718 non-Kentuckian	ıs	
Entered i	n KY (594	4)		ed from a base i bell 64(32/32) 28(19/9)	n KY	92	Staying in KY Going to another state	51	41
			Transition	ed from a base I	NOT in KY	502	Going to KY Going to another state	112	390
Did not e	nter in K	Y (54,653)		ed from a base i		4,273	Staying in KY Going to another state	396	3,877
			Transition	ed from a base I	NOT in KY	50,380	Going to KY Going to another state Total to Kentucky	322 881	50,058
INFC	ORMATIO	ON ON SOLE	DIERS TRAN	SITIONED TO K	(ENTUCKY	(881)	AGE 55+ 6		
							45-54 71		
300 —	426		138				35-44	169	212
150 —		226	130	27	45	19	25-34 17-24		312
-	E1-E4	E5-E6	E7+	01-03	04-06	W1-W	0 00 100	150 200 25	50 300 350
Retirement 30%	t		Separation 70%	11-Infar 12-Engin 92-Quartermas 91-Mecha 15-Aviat	ntry neer ster		169 88 34		Male 85%

Information on Soldiers Transitioned to Kentucky (881)



Michigan

Michigan								
Total Army Records				55,247				
Total Soldiers Entere	ed in MI			1,053				
Total from MI stayin	ng in MI			609		Loss of 444 Michiga	nians	
Total Soldiers Transi	itioned to	MI		826		Gain of 217 non-Mi	chiganians	
Entered in MI (1,053	3)		I from a base in	n MI	0	Staying in MI	0	
		N/A				Going to another stat	e	0
		Transitioned	l from a base N	IOT in MI	1,053	Going to MI	609	
						Going to another stat	e	444
	(=)							
Did not enter in MI	(54,194)	Transitioned	I from a base ir	ı MI	0	Staying in MI	0	0
			l C l N	IOT : NAI	E 4 4 0 4	Going to another stat		
		Transitioned	l from a base N	IOT IN IVII	54,194	Going to MI	217	53,977
						Going to another stat		
						Total to Michigan	826	54,421
						Total to another state	3	34,421
1115051447101		D. I D. O. T. D. A. A. I.			(00.6)	AGE		
INFORMATION 450	N ON SOL	DIERS TRANS	SITIONED TO N	VIICHIGAN	(826)	55+ 6		
450								
300 —						45-54	28	
432						35-44	86	
150 —	238		68			25-34		357
	230	54	00	22	12			35/
0	DE DC	775	01.00	04.06	1174 1	17-24		349
E1-E4	E5-E6	E7+	01-03	04-06	W1-V	0	100 200	300 400
Retirement _				TOP 5 I	MOS SE	RIES	Female	200 100
19%			11 Infort				13%	
			11 - Infantry	/		184		

16

Male 87%

The above table and charts contain data extracted from the annual TRANSPROC report and is filtered to show Active Component Soldiers receiving either an Honorable or an Other than Honorable General Discharge. Some of the data in the above charts contain blank fields and may not reflect the total number of Soldiers transitioned to the state.

71

58

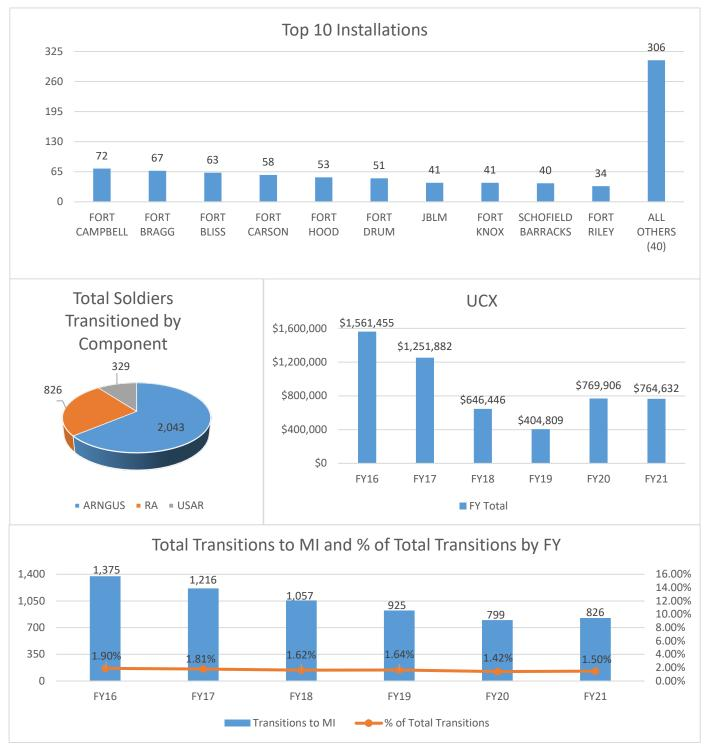
91 - Mechanic 13 - Field Artillery

Separation

19 - Armor

68 - Medical

Information on Soldiers Transitioned to Michigan (826)

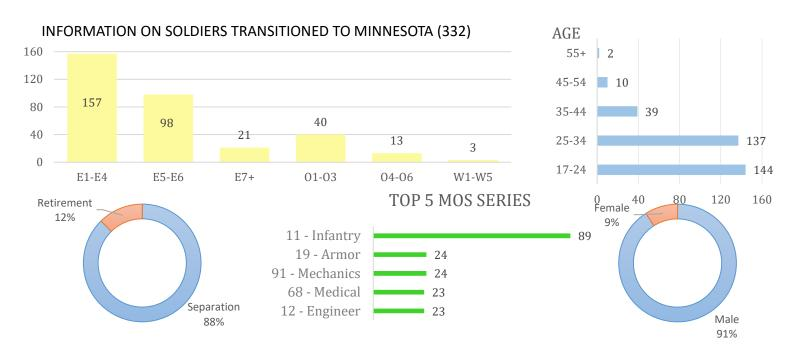


Minnesota

Minnesota

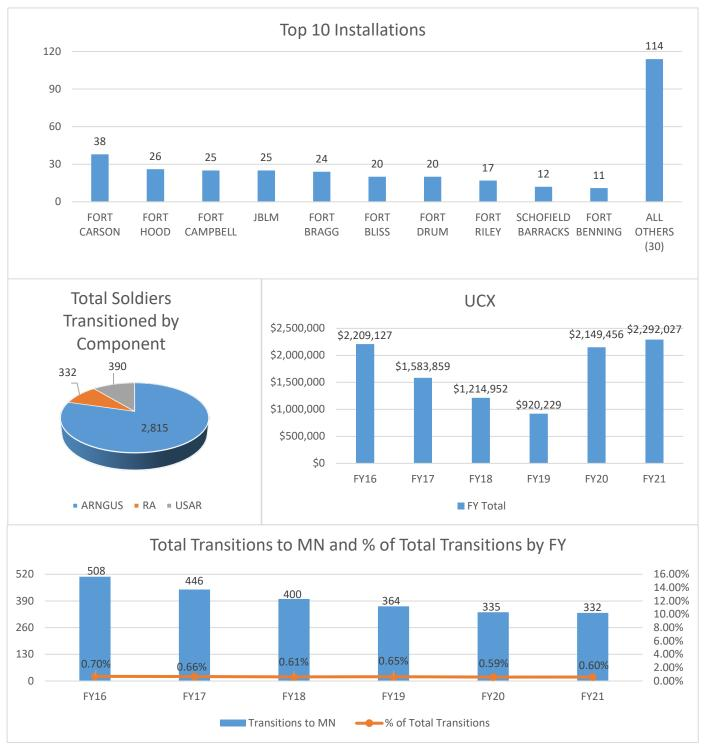
Total Army Records	55,247	
Total Soldiers Entered in MN	389	
Total from MN staying in MN	215	Loss of 1742 Minnesotans
Total Soldiers Transitioned to MN	332	Gain of 117 non-Minnesotans

Entered in MN (389)	Transitioned from a base in MN	0	Staying in MN	0	_
	N/A		Going to another state		0
	Transitioned from a base NOT in MN	389	Going to MN	215	
			Going to another state		174
Did not enter in MN (54,858)	Transitioned from a base in MN	0	Staying in MN	0	
			Going to another state		0
	Transitioned from a base NOT in MN	54,858	Going to MN	117	
			Going to another state		54,741
			Total to Minnesota	332	
			Total to another state		54,915



18

Information on Soldiers Transitioned to Minnesota (332)

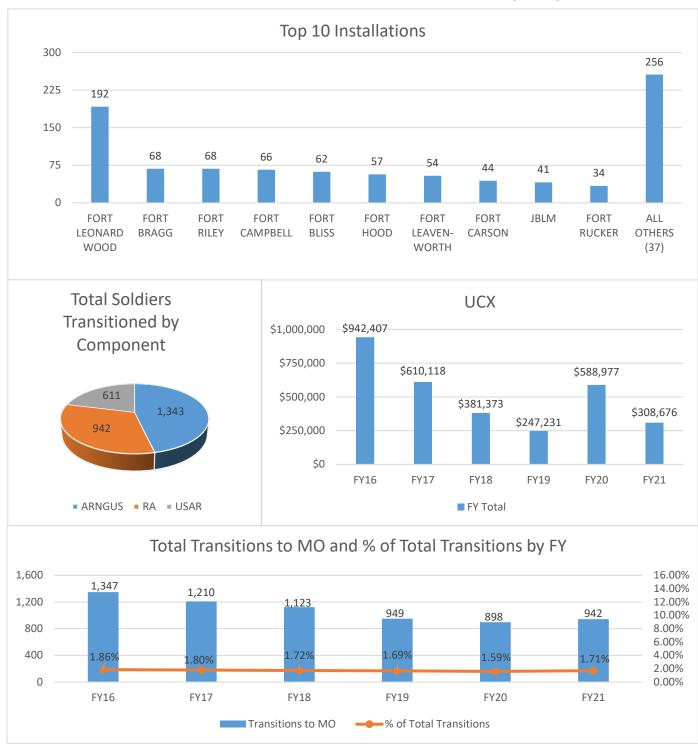


Missouri

Missouri Total Army Records Total Soldiers Entered in MO Total from MO staying in MO Total Soldiers Transitioned to Entered in MO (1,807)	Transitioned from a base in MO	G	oss of 1,266 Missourians Gain of 401 non-Missourians Staying in MO	37 14
	Fort Leonard Wood 51(37/14) Transitioned from a base NOT in MO	1,756	Going to another state Going to MO Going to another state	504 1,252
Did not enter in MO (53,440)	Transitioned from a base in MO Transitioned from a base NOT in MO	507 52,933	Staying in MO Going to another state Going to MO Going to another state Total to Missouri Total to another state	155 352 246 52,687 942 54,305
INFORMATION ON SOLI	DIERS TRANSITIONED TO MISSOURI (942	2)	AGE 55+ 9 45-54 66	
300 — 413 150 — 263	138 59 55	14	35-44 186 25-34 17-24	347
E1-E4 E5-E6 Retirement 29%	TOP 5 MC 11 - Infantry 12 Engineer 13 - Field Artillery Separation 71% 91 - Mechanic 31 - Military Police		0 150 Female 14%	300 450 Male 86%

20

Information on Soldiers Transitioned to Missouri (942)



Nebraska

Nebraska Total Arm Total Solo	ny Recor diers Ent	ered i					08						
Total fror Total Solo				NE			17 80		oss of 91 Ne iain of 63 nc		kans		
Entered in NE (208)			Transitioned from a base in NE N/A					Staying in NE Going to another state			0	0	
				Transitioned from a base NOT in NE					Going to NE Going to another state			117	91
Did not enter in NE (55,039)			,039)		ned from a ba	0 52,933	Going to another state Going to NE			0 63	0		
									Going to a Total to N Total to a	ebraska		180	54,976 55,067
	ORMATI	ON O	N SOLE	DIERS TRAI	NSITIONED T	O NEBRAS	KA (180))	AGE 55+	0			
100 — 75 —									45-54	6			
50 —	97								35-44	21			
25 — 0 —			49	10	9	12		3	25-34 17-24		65	105	5
O	E1-E4		E5-E6	E7+	01-03	04-0)6 V	V1-W5		0	50	100	150
Retirem 19%				Separation	11 - Infant 15 - Aviati 19 - Arm 91 - Mechar	on or	OP 5 MC	S SERIE	41	Female			

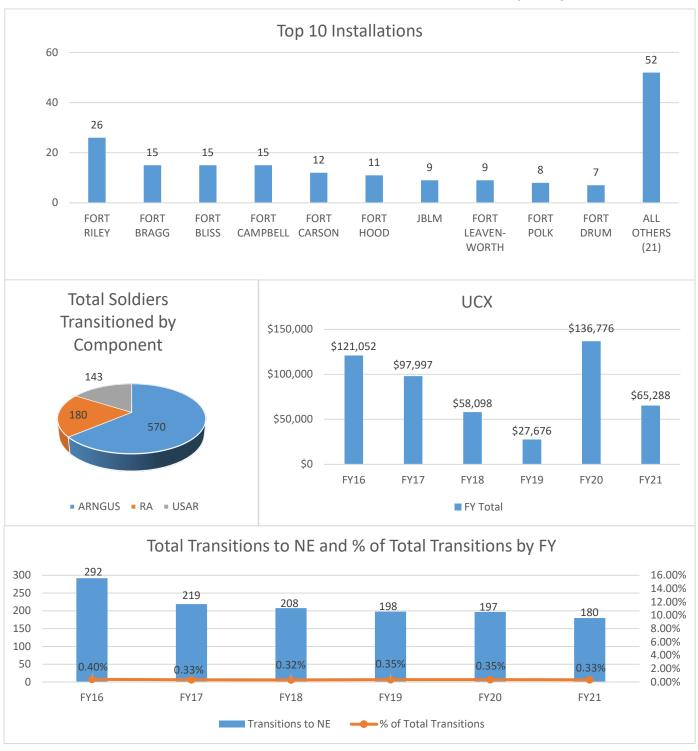
22

Male 89%

The above table and charts contain data extracted from the annual TRANSPROC report and is filtered to show Active Component Soldiers receiving either an Honorable or an Other than Honorable General Discharge. Some of the data in the above charts contain blank fields and may not reflect the total number of Soldiers transitioned to the state.

68 - Medical

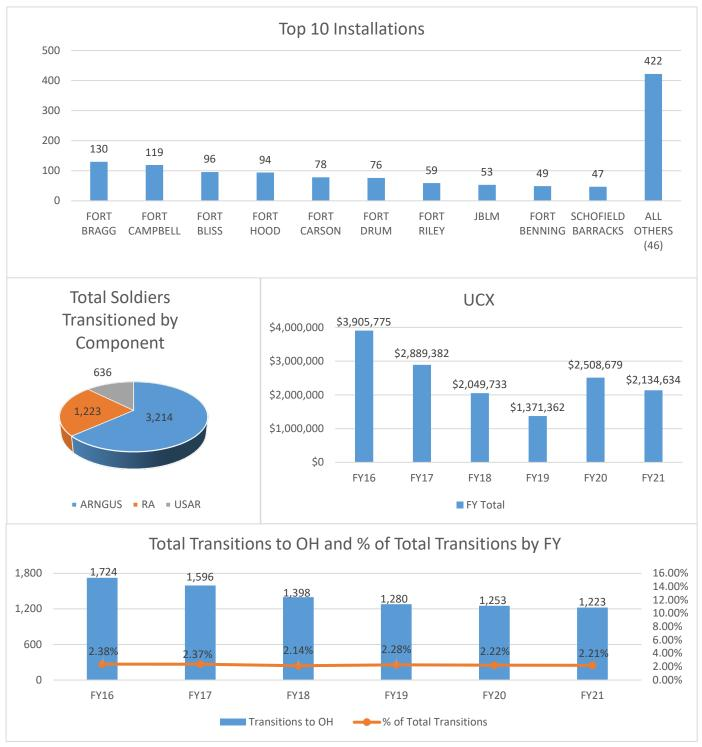
Information on Soldiers Transitioned to Nebraska (180)



Ohio

Total So Total fro Total So	om OH sta Idiers Trar	ered in OH ying in OH nsitioned to (from a hase	55,247 1,753 969 1,223	G	oss of 784 Oh ain of 254 no Staying in O	n-Ohioai	ns	0	
Entered in OH (1,753)			Transitioned from a base in OH N/A			U	Going to another state		ite	U	0
			Transitioned	I from a base	1,753	Going to OH Going to another state			969	784	
Did not	enter in O	Н (53,494)	Transitioned	from a base	0	, 0			0	0	
			Transitioned	from a base	NOT in OH	53,494	Going to another state Going to OH			254	0
						Going to another state				53,240	
							Total to Oh Total to an			,223	54,024
I NF 750 —	ORMATIO	ON ON SOLI	DIERS TRANSI	TIONED TO (OHIO (1,223)		AGE				
700							55+	6			
500 —	719						45-54 35-44	32			
250 —							25-34	100		485	
0		305	59	92	39	1	17-24				600
0 —	E1-E4	E5-E6	E7+	01-03	04-06	07+) 2:	50 5	500	750
					TOP 5	MOS SERIE	S				
	Retiremer 15%	nt .		11 - Infa 91 - Mech 13 - Filed Arti 22 - Quarterm n 12 - Engi	anics illery aster	95 90 85 84	258	Female 12%			Male 88%

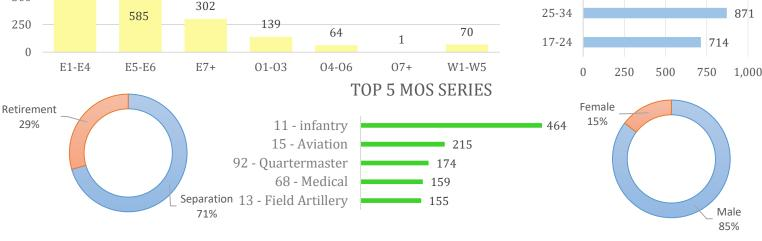
Information on Soldiers Transitioned to Ohio (1,223)



Tennessee

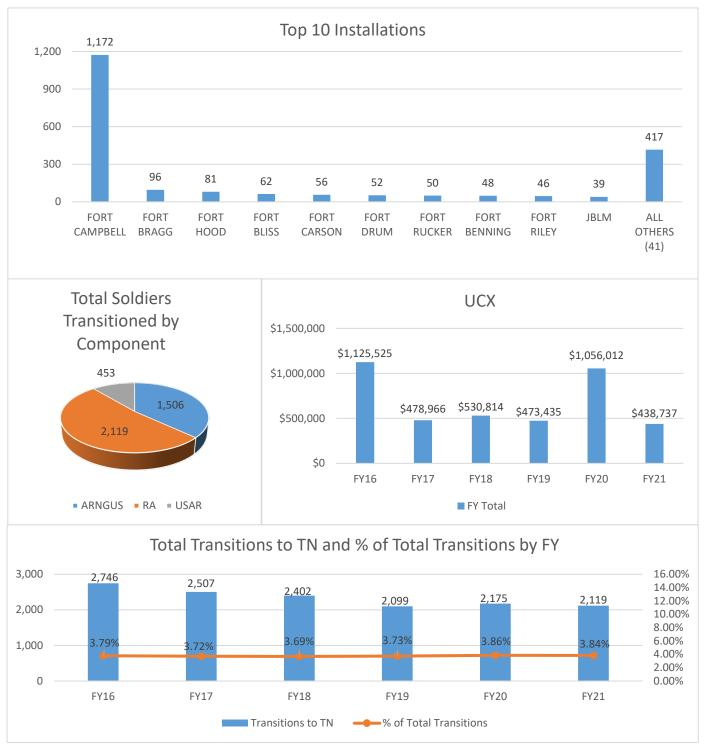
Tennessee	
Total Army Records	55,247
Total Soldiers Entered in TN	1,746

Total fro	om TN sta	ying in TN				698	8 Loss of 1,052 Tennesseans					
Total Soldiers Transitioned to TN						2,119	Ga	in of 1,425 n	on-Tenne	sseans		
Entered	in TN (1,	746)		oned from	a base in Ti	N	0	Staying in T		O)	
			N/A					Going to an	other sta	te		0
			Transiti	oned from	a base NOT	in TN	1,746	Going to TN Going to another state			694	
							·					1,052
Did not	enter in T	N (53,501)	Transiti	ioned from	a base in Ti	N	0	Staying in TN			0	
2.0		(55,552,	11011516	oned nom	a 2000	•	· ·	Going to ar	te	Ū	0	
			Transiti	oned from	a base NOT	53,501	Going to TN			1,425		
								Going to another state				52,076
						Total to Te	nnessee		2,119			
								Total to an	other stat	te		53,128
								AGE				
	ORMATI	ON ON SOL	DIERS TR	ANSITIONE	ED TO TENI	NESSEE (2	2,119)	55+	16			
1,000 -								45-54	118			
750 -												
500 -	958		302					35-44		400		
		585		120				25-34				871
250 -				139	64	1	70	17-24			7	714
0 -	E1-E4	E5-E6	E7+	01-03	04-06	07+	W1-W5		0 250	500		
							CCEDIEC		0 250	500	750	0 1,000



26

Information on Soldiers Transitioned to Tennessee (2,119)

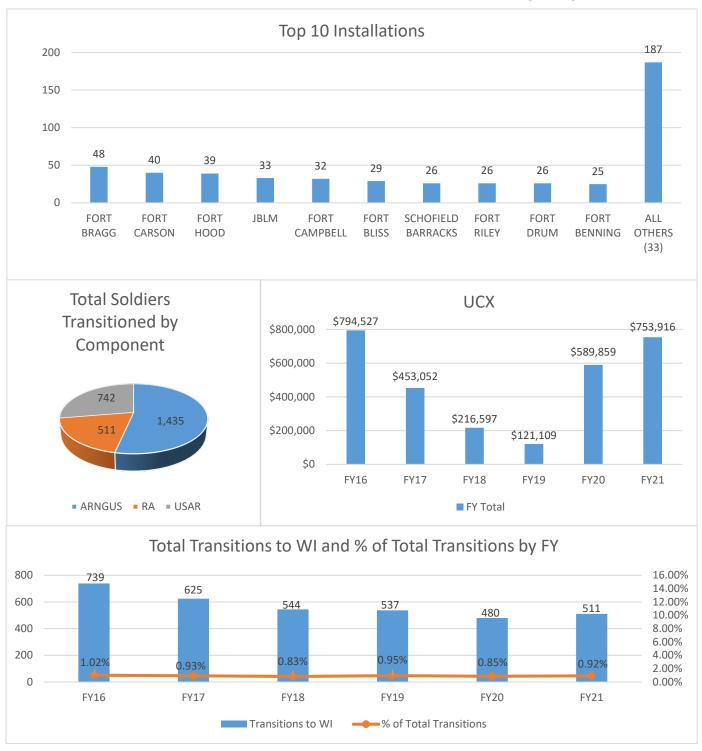


Wisconsin

Wisconsin Total Army Records Total Soldiers Entered in WI Total from WI staying in WI Total Soldiers Transitioned to V Entered in WI (730)		Loss of 371 Wisconsins Gain of 152 non-Wisconsins Staying in WI Going to another state 4
	Transitioned from a base NOT in WI 720	Going to WI 353 Going to another state 367
Did not enter in WI (54,517)	Transitioned from a base in WI 82	, -
	Transitioned from a base NOT in WI 54,435	Going to WI 136
		Going to another state 54,299 Total to Wisconsin 211
		Total to another state 54,736
	PIERS TRANSITIONED TO WISCONSIN (511)	AGE 45-54 22
300 — — — — — — — — — — — — — — — — — —		35-44 61
150 — 259		25-34
75 — 152	37 38 20 1 4	17-24 248
0 E1-E4 E5-E6	E7+ 01-03 04-06 07+ W1-W5	0 75 150 225 300
Retirement 17%	11 - Infantry 19 - Armor 12 - Engineer 68 - Medical 83% 15 - Aviation TOP 5 MOS SERIES 40 36 36 28	Female 8% Male 92%

28

Information on Soldiers Transitioned to Wisconsin (511)



Contact Information



Tel (703) 545-8242 *Currently Telework Please E-mail* Tanya.t.wright.ctr@army.mil



Tel (703) 545-8269 *Currently Telework Please E-mail* joseph.prestigiacomo4.ctr@army.mil

Company Information

U.S. Army Soldier for Life 251 18th Street South, Arlington, VA 22202 Tel (703) 545-2637 Fax (703) 601-1240 soldierforlife.army.mil

